## CYPRUS MONTHLY ARRIVALS SNAPSHOT

# January 2024

## ARRIVALS PER MONTH

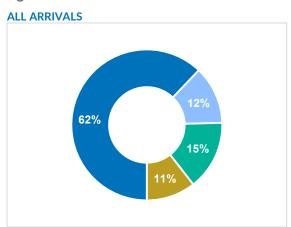




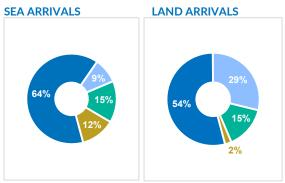
Cyprus' geographic context

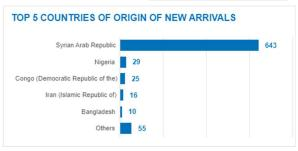
#### Monthly arrivals trends: 2022, 2023 and 2024 (persons)

### Age-Gender Breakdown



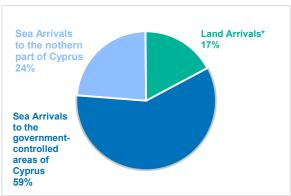
■ Men ■ Women ■ Accompanied Children ■ Unaccompanied Children





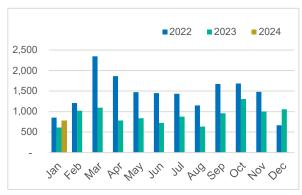
**Note:** For an overview of asylum applications and decisions, please see our monthly **Country Fact Sheet.** 

#### **SEA AND LAND ARRIVALS**



\*Land arrivals include individuals who arrived in the northern part of Cyprus by air and crossed the Green Line into the government-controlled areas of Cyprus.

#### **SEA ARRIVALS BY MONTH**



**Key FIGURES & comparisons** 

Total arrivals this month: 778 persons

**+27.5%** compared with January 2023.

Total number of boats this month: 8

compared with **O** boats in January 2023.