

KEY FIGURES (as of end of Nov 2023)



442K Registered Refugee Population

% of Refugees by Nationality



Population Growth

Percentage growth in Sudanese refugee numbers versus all nationalities between 31 March 2023 (pre Sudan crisis) and 30 November 2023.





181K Sudanese

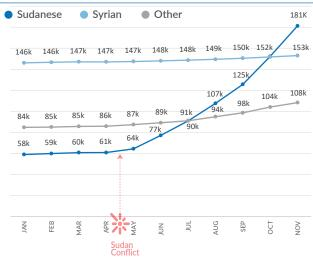


153K Syrian

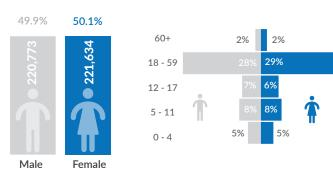


108K Other

REGISTERED REFUGEE POPULATION TRENDS 2023 AND AGE-GENDER BREAKDOWN (as of end of Nov 2023)



Breakdown by Age-Gender:

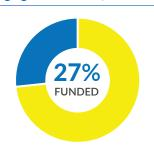


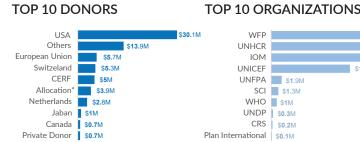
REFUGEE RESPONSE PLAN FUNDING: SUDAN RRP AND SYRIA 3RP IN 2023

(for Egypt, including all appealing agencies/NGOs)









1M	WFP		\$19M
	UNHCR		\$18.5M
	IOM		\$1 6. 6M
	UNICEF		\$14.6M
	UNFPA	\$1.9M	
	SCI	\$1.3M	
	WHO	\$1M	
	UNDP	\$0.3M	
	CRS	\$0.2M	
Plan	International	\$0.1M	

PER SECTOR	%FUNDED	RECEIVED UNMET	REQUESTED	FUNDING	UNMET
Basic Needs	1.3%		76. 7M	0.9 M	75. 8M
Food Security	44.5%		46. 8M	20. 8M	26 M
Protection	29.8%		44. 6M	13. 3M	31. 3M
🕏 Health & Nutrition	5.2%		38. 5M	2. 1M	36. 4M
Multi-Sectors	100%		31. 9M	31. 9M	-
E Education	5%		30. 7M	1. 5M	29. 2M
GBV	24%		8. 7M	2. 1M	6. 6M
Livelihood & Resilience	9.4%		6. 4M	0.6 M	5. 8M
Child Protection	7.6%		5. 9M	0.4 M	5. 5M
WASH	10.5%		5. 7M	0.6 M	5. 1M

*Allocation of unearmarked/broadly earmarked funding