

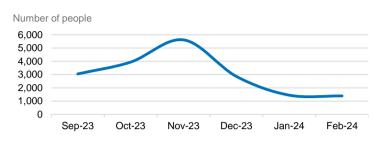
STATISTICAL SNAPSHOT

Serbia

February 2024

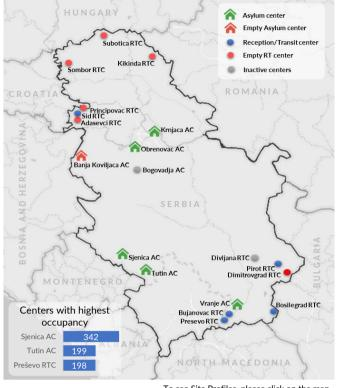
Asylum-seekers and migrants - presence*

Overall presence



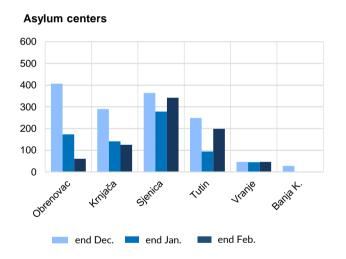
| The number of new entries in government centers – February: The number of new entries in government centers – January: | | | | |
|---|------------------|--|--|--|
| Total occupancy of government centers – end February: Total occupancy of government centers – end January: | | | | |
| Total of unaccompanied children in centers - end February: Total of unaccompanied children in centers - end January: | 113 28 | | | |

Total of unaccompanied children in centers - end January:

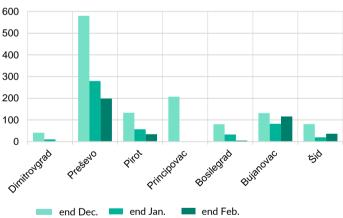


To see Site Profiles, please click on the map

Occupancy of Asylum and Reception/Transit Centers*

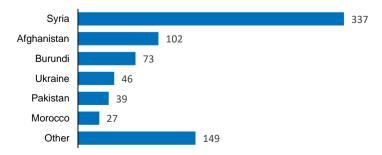


Reception/Transit centers

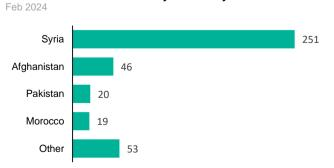


Presence in Asylum Centers by nationality¹

Feb 2024



Presence in Transit Centers by nationality¹



¹ Claimed nationality as the persons on the move are undocumented



Asylum and Temporary Protection*

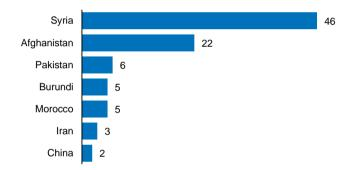
| | 2020 | 2021 | 2022 | 2023 | 2024 Jan-Feb | Feb 2024 |
|---|-------|-------|-------|-------|-----------------|----------|
| Intentions to seek asylum | 2,830 | 2,306 | 4,181 | 1,654 | 104 | 38 |
| Applications for asylum submitted | 144 | 174 | 320 | 196 | 53 | 39 |
| Persons granted refugee status or subsidiary protection | 29 | 14 | 30 | 9 | 1 | 0 |
| Negative decisions (rejected or refused) | 74 | 60 | 65 | 59 | 14 | 9 |
| Suspended cases ¹ | 119 | 73 | 258 | 115 | 20 | 11 |
| ¹ Persons who left asylum procedure | | | | | | |

| | 2022 | 2023 | 2024 Jan-Feb | Feb 2024 |
|--|-------|-------|-----------------|----------|
| Temporary protection granted (persons fleeing Ukraine) | 1,115 | 1,145 | 39 | 21 |

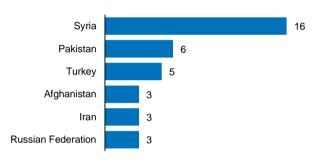
Persons granted protection in Serbia (Refugee Status Determination) - TOTAL 248

Total persons granted protection in Serbia (Refugee Status Determination and Temporary Protection) - TOTAL 1,432

Asylum intentions | 2024

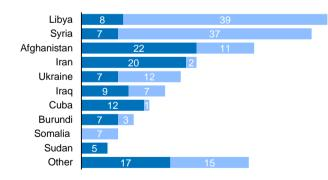


Asylum applications | 2024

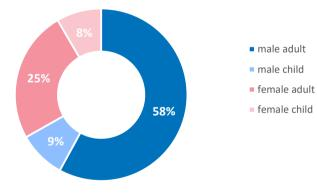


Positive decisions by Nationality

Refugee status Subsidiary protection



Positive decision by age and sex²

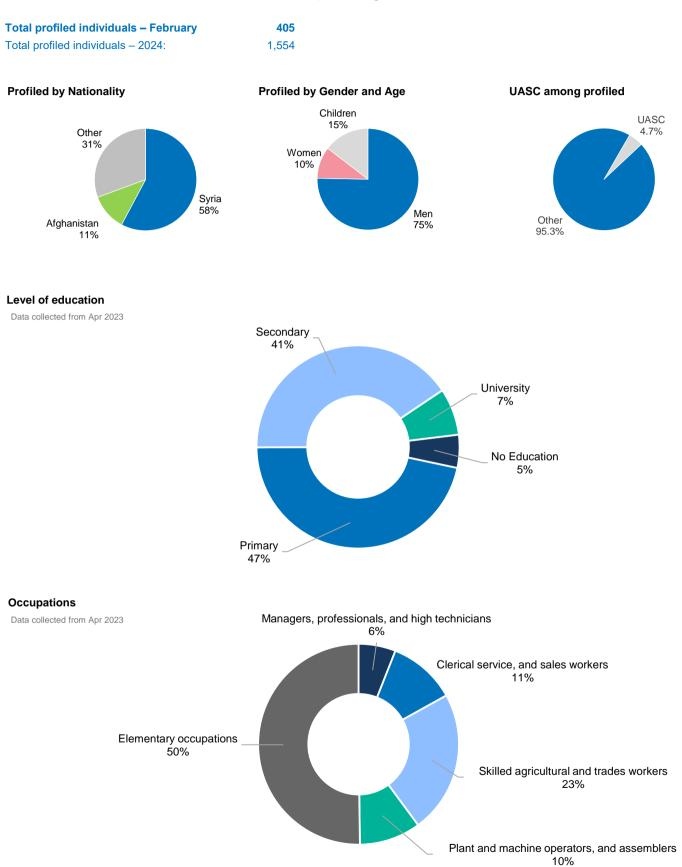


² The data is updated annually

Positive decisions by year







* Information based on findings of UNHCR staff and partners

$\mathbf{UNHCR} \ \mathbf{profiling} \ \mathbf{of} \ \mathbf{arrivals}^*$