

General Assembly

Distr. GENERAL

A/AC.96/1064 21 July 2009

ENGLISH Original: ENGLISH

EXECUTIVE COMMITTEE OF THE HIGH COMMISSIONER'S PROGRAMME

Sixtieth session Geneva, 28 September - 2 October 2009 Item 5 (b) of the provisional agenda Reports relating to programme and administrative oversight and evaluation

Voluntary Funds Administered by the United Nations High Commissioner for Refugees (Accounts for the year 2008)¹

Report by the High Commissioner²

¹ This document will be incorporated into the Financial report and audited financial statements for the year ended 31 December 2008 and Report of the Board of Auditors, General Assembly Official Records, Sixty-fourth Session, Supplement No. 5E (A/64/5/Add.5).

² Late submission due to a delay in clearance of 2008 financial statements by the Board of Auditors. GE.09-01564

<u>Chapter</u>

CONTENTS

Page

| | Letter of transmittal | 3 |
|------|--|----|
| I. | Statement of the High Commissioner's responsibilities and approval of the Financial Statements | 5 |
| II. | Statement of UNHCR's objectives and activities | 6 |
| III. | Financial highlights for the year ended 31 December 2008 | 7 |
| IV. | Financial statements for the year ended 31 December 2008 | 18 |
| | Statement I. Statement of income and expenditure and changes in reserves and fund balances for the year ended 31 December 2008 – | 19 |
| | Statement II. Statement of assets, liabilities, reserves and fund balances as at 31 December 2008 | 20 |
| | Statement III. Statement of cash flows for the year ended 31 December 2008 | 21 |
| | Schedules to the accounts Schedule 1. Contributions by programme – all funds as at 31 December 2008 | 22 |
| | Schedule 2. Status of outstanding contributions as at 31 December 2008 | 35 |
| | Schedule 3. Schedule of appropriations under the Annual Programme Budget for the year ended 31 December 2008 | 38 |
| | Schedule 4. Schedule of funds available under Supplementary Programmes funds as at 31 December 2008 | 41 |
| | Schedule 5. Status of prior years' projects – obligations liquidated/outstanding as at 31 December 2008 | 43 |
| | Annex to Statement I. Detailed statements of income and expenditure | 46 |
| | Annex to Statement II. Detailed statements of assets, liabilities, and reserves and fund balances | 54 |
| | Appendix 2008 extrabudgetary in-kind donations to UNHCR | 61 |
| | Notes to the financial statements | 62 |

A/AC.96/1064 Page 3

Letter of transmittal

1 July 2009

Sir,

Pursuant to the Financial Rules for Voluntary Funds administered by the office of the United Nations High Commissioner for Refugees, we have the honour to submit the accounts for the year 2008, certified as correct and approved in accordance with paragraph 11.4 of these Rules.

We confirm, to the best of our knowledge and belief, and having made appropriate enquiries of other officials of the organisation, the following representations in connection with your audit of the financial statements of the United Nations High Commissioner for Refugees for the year ended 31 December 2008:

- 1. We are responsible for preparing financial statements, which properly present the activities of the organisation, and for making accurate representations to you. All the accounting records have been made available for the purposes of your audit and all the transactions, which properly occurred in the financial period by the organisation, have been properly reflected and recorded, in the accounting records. All other records and related information have been made available to you.
- 2. The financial statements were prepared in accordance with:
 - (a) The United Nations System Accounting Standards;
 - (b) The Financial Regulations of the United Nations;
 - (c) The Financial Rules established by the High Commissioner, in consultation with the Executive Committee;
 - (d) The accounting policies of the organisation, as summarised in Note 2 to the financial statements and these accounting policies have been applied on a basis consistent with the preceding financial periods.
- 3. The non-expendable property, disclosed in Note 15 to the financial statements, was owned by the organisation and was free from any charge. The cost of the non-expendable property in existence at 31 December 2008, as disclosed in the note, was fairly stated.

..//..

The Chairman of the United Nations Board of Auditors One UN Plaza DC1-2680 New York, NY 10017

cc: Richard Bellin, External Auditors Office (UNHCR)

- 4. The value of cash and inter-agency balances recorded are not impaired and, in our opinion, are fairly stated.
- 5. All material accounts receivable have been included in the financial statements, and represent valid claims against debtors. Apart from the estimated uncollectible amounts, recorded under the provision for doubtful accounts receivable, we expect all significant accounts receivable at 31 December 2008 to be collected.
- 6. All known accounts payable have been included in the accounts.
- 7. The unliquidated obligations recorded represent valid commitments of the organisation and were established in accordance with the Financial Rules.
- 8. All material, legal or contingent liabilities have been appropriately reflected in the financial statements.
- 9. Except as disclosed in the financial statements, the financial position of the organisation was not materially affected by:
 - (a) Charges or credits relating to prior years; and
 - (b) Any changes in the basis of accounting.
- 10. All expenditure, reported in the period, was incurred in accordance with the Financial Rules of the organisation and any specific donor requirements.
- 11. All commitments against resources of future financial periods have been disclosed as required by the United Nations System Accounting Standards.
- 12. We further confirm that all losses of cash or receivables, ex-gratia payments, presumptive frauds and frauds, wherever incurred, were communicated to the Board of Auditors.
- 13. Disclosure was made, in the accounts, of all matters necessary for the financial statements to present fairly the results of the transactions in the period.
- 14. There have been no events since the date of the statement of assets and liabilities that necessitate revision of the figures included in the financial statements or a note thereto.

(Signed) Karen Madeleine Farkas Controller and Director Division of Financial and Administrative Management

(Signed) António Guterres United Nations High Commissioner for Refugees

I. STATEMENT OF THE HIGH COMMISSIONER'S RESPONSIBILITIES

AND

APPROVAL OF THE FINANCIAL STATEMENTS

The United Nations High Commissioner for Refugees is ultimately responsible for the content and integrity of the financial statements contained in the Accounts of the Voluntary Funds Administered by the United Nations High Commissioner for Refugees which are submitted to the Executive Committee of the High Commissioner's Programme and to the General Assembly of the United Nations.

To fulfil its responsibility, UNHCR operates within prescribed accounting policies and standards and maintains systems of internal accounting controls and procedures to ensure the reliability of financial information and the safeguarding of assets. The internal control systems and financial records are subject to reviews by the Office of Internal Oversight Services and the United Nations Board of Auditors, during their respective audits.

In this context, the following appended financial statements, comprising Statements I to III, Schedules 1 to 5, Annexes I to II, Appendix I and Supporting Notes, were prepared in accordance with UNHCR Financial Rules (A/AC./96/503/Rev.8) and the United Nations System Accounting Standards. In Management's opinion, the accompanying financial statements present fairly the financial position of the Office as of 31 December 2008, and the results of its operations and its cash flows of individual Programmes, Funds and Accounts for the year then ended.

The Accounts are hereby

Certified:

Approved:

(Signed) Karen Madeleine Farkas Controller and Director Division of Financial and Administrative Management (Signed) António Guterres United Nations High Commissioner for Refugees

Geneva, Switzerland 1 July 2009 A/AC.96/1064 Page 6

II. STATEMENT OF UNHCR'S OBJECTIVES AND ACTIVITIES

The basic mandate of UNHCR is found in the Statute of the Office of the United Nations High Commissioner for Refugees (General Assembly resolution 428 (V)). According to the Statute, the United Nations High Commissioner for Refugees, acting under the authority of the General Assembly, shall assume the function of providing international protection, under the auspices of the United Nations, to refugees who fall within the scope of the present Statute and of seeking permanent solutions for the problems of refugees.

The General Assembly has also called upon the High Commissioner to provide assistance to returnees, as well as to monitor their safety and well-being on return (General Assembly resolution 40/118). In addition, on the basis of specific requests from the Secretary-General or the competent principal organs of the United Nations, and with the consent of the State concerned, UNHCR provides humanitarian assistance and protection to internally displaced persons (General Assembly resolution 48/116). As regards UNHCR's assistance activities, the basic provisions of the Statute have been expanded by General Assembly resolution 832 (IX).

III. FINANCIAL HIGHLIGHTS FOR THE YEAR ENDED 31 DECEMBER 2008

A. Introduction

1. These financial highlights are complementary to UNHCR's Accounts for the year 2008. They present an overview of the consolidated results and analysis of the financial statements, by fund, highlighting significant trends and changes. To enable meaningful comparison of trends, the analysis excludes the financial results of the Staff Benefits Fund (in which the end-of-service and post-retirement liabilities are recorded), except as mentioned in paragraphs 36, 37 and 42.

2. The financial highlights, the audited financial statements and the Report of the Board of Auditors, along with the associated Report of the Advisory Committee on Administrative and Budgetary Questions, will be submitted to the United Nations General Assembly at its sixty-fourth session.

B. Overview

3. The total funds available³ for the Annual Programme Fund in 2008 exceeded the Executive Committee-approved budget by \$ 6.6 million. In 2007, the total funds available for the Annual Programme Fund also exceeded the approved budget, in the amount of \$10.4 million. In 2006, there was a funding gap of \$183.2 million. The funding level of the Annual Programme Budget in 2008 was 101 per cent, compared to 101 per cent in 2007 and 84 per cent in 2006. This can be attributed to strong donor support shown through higher contribution levels.

4. During its 42nd meeting, held in June 2008, the Standing Committee approved the reconstitution of the Operational Reserve at the full 10 per cent of 2008 programmed activities. This budgetary increase brought the total requirements under the 2008 Annual Programme Budget (not including the Junior Professional Officers programme) to \$1,163.1 million. Figure 1.1 provides a graphic comparison of the total budgets, funds available and overall expenditures for the past five years for the Annual Programme Fund, excluding the Junior Professional Officers programme.

5. As a result of continued rigorous and cautious financial management, a favourable financial position was achieved during 2008. The amount of \$76.3 million was carried over into 2008 from the Annual Programme Budget, out of which \$32.4 million are funds restricted by donor earmarking.

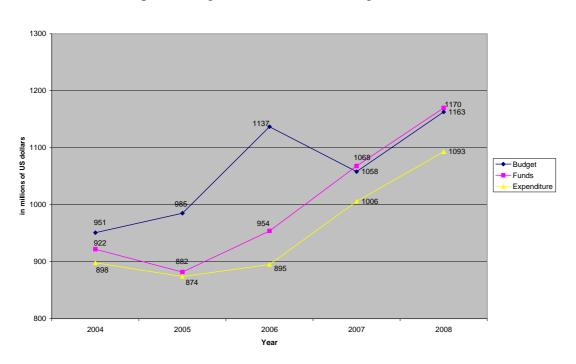
6. Funds available for the Supplementary Programmes Budget in 2008 were \$565.5 million, compared to \$374.7 million in 2007, representing a funding level of 83.6 per cent in 2008 and 90.0 per cent in 2007. Figure 1.2 provides a graphic comparison of total budget, funds available and overall expenditures for the past five years for the Supplementary Programmes Fund.

³ The term "funds available" refers to voluntary contributions, interest and miscellaneous income, currency exchange adjustments, transfers and adjustments, and beginning fund balances.

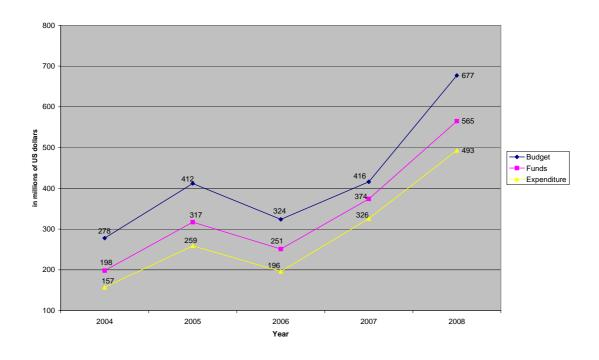
7. The combined funds available for the Annual Programme (including the Regular Budget) and Supplementary Programmes budgets in 2008 exceeded total expenditures by \$148.9 million, compared to \$110.6 million in 2007 and \$114.2 million in 2006. In the past five years, the excess of total funds available over total expenditures has ranged from \$65.0 million to \$148.9 million. Figure 1.3 provides a comparison of total budget, funds available and overall expenditures for the combined Annual and Supplementary Programmes Funds for the past five years.

8. The cost structure of the Unified Budget remained stable in 2008. Management and Administration costs continued to make up 4 per cent of these total costs (in 2007, 4 per cent). Programme Support costs represented 21 per cent (in 2007, 22 per cent) and Programme costs represented 75 per cent (in 2007, 74 per cent) of the costs under the Unified Budget.

9. The total reserves and fund balances for the organization (excluding the Staff Benefits Fund) rose by \$42.9 million, from \$196.0 million in 2007 to \$238.9 million in 2008.

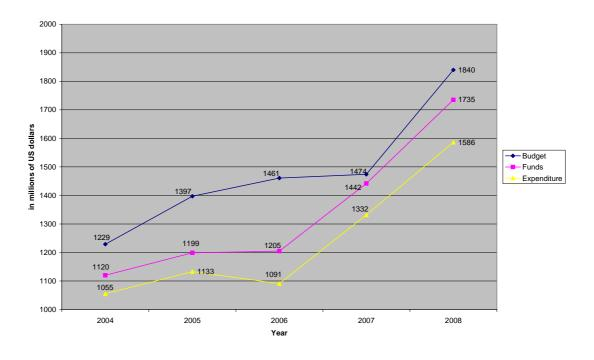


<u>Figure 1.1</u> Comparative figures for the Annual Programme Fund



<u>Figure 1.2</u> Comparative figures for the Supplementary Programmes Fund

<u>Figure 1.3</u> Combined figures for the Annual and Supplementary Programmes Funds



C. Annual Programme and Regular Budget Funds

Contributions

10. In 2008, UNHCR received voluntary contributions towards its Annual Programme Budget, including the Regular Budget, in the amount of \$1,070.8 million. This amount represented 92.1 per cent of the Annual Programme Budget, including the "New or additional activities - mandate-related" Reserve. In 2007 and 2006, voluntary contributions against the Annual Programme Budget amounted to \$961.0 million (90.8 per cent) and \$897.1 million (78.9 per cent), respectively. This represents an increase in voluntary contributions to the Annual Programme Budget of \$109.8 million or 11.4 per cent from 2007.

Expenditures

11. In 2008, expenditures under the Annual Programme and Regular Budget Funds were \$1,093.4 million compared to \$1,006.3 million in 2007, representing an increase of \$87.1 million or 8.7 per cent from 2007. Expenditures under the Annual Programme Fund in 2008 represented 94.0 per cent of the Annual Programme Budget.

Reserves and fund balances

12. The reserves and fund balances for the Annual Programme Fund for 2008 amounted to \$76.3 million. This amount is comprised of \$43.9 million in unearmarked funds, and \$32.4 million in earmarked funds, of which \$17.1 million is for the "New or additional activities - mandate-related" Reserve.

Cash balances

13. At the end of 2008, total cash available for the Annual Programme Fund was \$140.3 million, compared to \$149.7 million in 2007, reflecting a slight decrease in the liquidity of the Annual Programme Fund.

D. Working Capital and Guarantee Fund

14. The Working Capital and Guarantee Fund was established to replenish the Annual Programme Fund and to meet essential payments for projects, pending receipt of contributions pledged or anticipated. The fund derives its income mainly from interest on invested funds and currency exchange adjustments. It has an established ceiling of \$50 million.

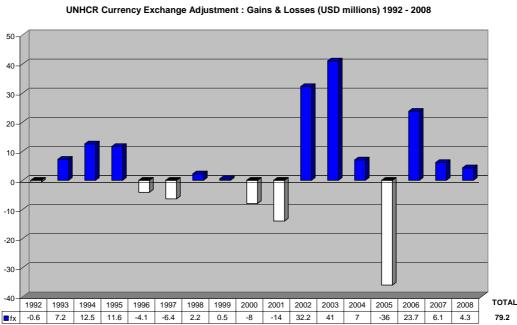
Interest income

15. The organization earns interest income primarily from cash and term deposit balances it maintains throughout the year. In 2008, interest income was \$7.1 million compared to \$10.7 million in 2007, representing a decrease of \$3.6 million. The decrease is due to the dramatic reduction of interest rates by central banks worldwide. Because of effective liquidity and investment management, UNHCR achieved, in 2008, interest income results equivalent to an average rate of 2.50 per cent per annum on invested funds, which is above the benchmark of one

month US Treasury Bills yield curve, which averaged 1.29 per cent per annum. With its ability to monitor global operational cash flows, the organization benefited from increased liquidity volumes. Also, additional cash was available because of the early payment of donor pledges.

Currency exchange adjustments

16. Figure 1.4 below provides a view of the overall trends of currency exchange gains and losses for UNHCR.



<u>Figure 1.4</u> Overall trends on currency exchange gains and losses

17. In 2008, currency exchange adjustments resulted in a net gain of \$4.3 million, compared to a net gain of \$6.1 million in 2007 and a net gain of \$23.7 million in 2006. The net gain of \$4.3 million in 2008 consists of realized gains of \$18.7 million and unrealized losses of \$14.4 million.

18. The realized gains of \$18.7 million are comprised of gains from contributions, in the amount of \$9.5 million; from accounts payable, in the amount of \$1.6 million; and gains of \$7.6 million from other sources, including treasury foreign exchange transactions that were settled during the year in accordance with the United Nations operational rates of exchange in effect at the time of the transaction.

19. The unrealized losses of \$14.4 million are mainly attributable to the results of year-end revaluation of cash, amounting to \$7.8 million; revaluation of contributions receivable, amounting to \$2.5 million; and revaluation of other short-term assets and liabilities, amounting to \$4.1 million.

20. High volatilities, ranging from 20 to 40 per cent against the US dollar, characterized the exchange rate movements in 2008. The net gains from currency exchange adjustments in 2008 are attributable to the continuous weakening of the US dollar against major currencies from January to the beginning of October 2008, followed by the strengthening of the US dollar, in the order of 20 to 30 per cent, for two months. It should be noted that, particularly towards the end of the year 2008, the US dollar confirmed its weakness against the Japanese yen and Swiss franc. Table 1.1 provides an overview of the changes in the major exchange rates, comparing the closing exchange rates against the US dollar as at 31 December 2008 and 31 December 2007.

| | • | inits per US Illar | |
|--------------------------------|-----------|-----------------------|------------|
| | | | Percentage |
| Currency | 31-Dec-08 | Year ago | change |
| Australian dollar | 1.437 | 1.14 | 26.1% |
| Canadian dollar | 1.219 | 0.981 | 24.3% |
| Danish krone | 5.211 | 5.11 | 2.0% |
| Japanese yen | 90.3 | 114 | -20.8% |
| Norwegian kroner | 6.949 | 5.48 | 26.8% |
| Swedish krona | 7.69 | 6.49 | 18.5% |
| Swiss franc | 1.046 | 1.14 | -8.2% |
| United Kingdom pounds sterling | 0.684 | 0.502 | 36.3% |
| Euro | 0.699 | 0.686 | 1.9% |

| <u>Table 1.1</u> |
|---|
| Changes in exchange rates of major currencies against the US dollar |

21. In 2008, approximately 45 per cent of the organization's voluntary contributions were denominated in United States dollars, 27 per cent in Euros, 6 per cent in Swedish kronas, 4 per cent in Norwegian kroners, 4 per cent in Japanese yen, 4 per cent in pounds sterling, 3 per cent in Canadian dollars, 3 per cent in Danish krones and the remaining 4 per cent in other currencies. Management will continue to closely monitor and mitigate, to the extent possible, the risk of negative exchange impacts that unanticipated exchange rate changes may have on operations.

E. Supplementary Programmes Fund

Voluntary contributions

22. In 2008, the Supplementary Programmes Budget amounted to \$676.7 million. Voluntary contributions received in this respect amounted to \$543.7 million, or 80.3 per cent of the budget. In 2007, the Supplementary Programmes Budget amounted to \$416.5 million, for which the organization received \$332.7 million in voluntary contributions, reflecting a budget funding rate of 79.9 per cent.

23. There were 27 Supplementary Programmes in 2008, as compared to 19 in 2006. Of the 2008 Supplementary Programmes, there were 11 operations to meet the needs of internally displaced persons (IDPs). The major Supplementary Programmes for 2008 were the Iraq Situation response; the Return and reintegration of Sudanese refugees and IDPs; the Caucasus Crisis; Protection and assistance to refugees and IDPs in Darfur; the Somalia Situation; the IDP operations in the Democratic Republic of the Congo; and the Durable solutions for 1972 Burundian refugees in the United Republic of Tanzania.

Reserves and fund balances

24. The reserves and fund balances for the Supplementary Programmes Fund for 2008 amounted to \$72.6 million, compared to \$48.6 million in 2007.

Cash balances

25. At the end of 2008, total cash available for the Supplementary Programmes Fund was \$93.0 million, compared to \$67.3 million in 2007.

F. Unified Budget

26. The Unified Budget reports on the combined results of the Annual Programme Fund (excluding the Regular Budget and the Junior Professional Officers programme) and the Supplementary Programmes Fund.

Cost structure of the Unified Budget

27. In 2008, total expenditures for programmed activities under the Unified Budget amounted to \$1,552.6 million, compared to \$1,295.4 in 2007, representing an increase of \$257.2 million or 20 per cent from 2007. The combined expenditures of the Annual Programme and Supplementary Funds were 91 per cent of the funds available in 2008, as compared to 92 per cent for 2007. The cost structure of the Unified Budget, as it relates to the relative share of programme support and programme, has changed slightly compared to the preceding year. Table 1.2 provides a comparison of the 2008 results with those of the preceding four years.

<u>Table 1.2</u> Cost structure of the Unified Budget excluding contributions from the United Nations Regular Budget

| | 2004 | 2005 | 2006 | 2007 | 2008 |
|-------------------|------|------|------|------|------|
| Management and | 5% | 4% | 5% | 4% | 4% |
| Administration | | | | | |
| Programme Support | 24% | 24% | 24% | 22% | 21% |
| Programme | 71% | 72% | 71% | 74% | 75% |

A/AC.96/1064 Page 14

Implementing partner expenditures

28. In 2008, UNHCR disbursed and committed a total of \$531.5 million or 34 per cent of the unified budget through implementing partners. This compares with \$432.0 million or 33 per cent in 2007.

G. All Funds

29. With the exception of paragraphs 36 and 37, the information presented in this section excludes the financial results of the Staff Benefits Fund.

Voluntary contributions

30. In 2008, against a revised total budget of \$1,850.9 million, voluntary contributions reached \$1,628.3 million, compared to \$1,305.3 million in 2007, representing an increase of \$323.0 million or 24.7 per cent.

Expenditures

31. In 2008, total expenditures amounted to \$1,602.2 million compared to \$1,345.8 million in 2007, representing an increase of \$256.4 million or 19.1 per cent from 2007. Total expenditures were 86.6 per cent of total funds available in 2008.

Reserves and fund balances

32. The total reserves and fund balances of the organization for 2008 amounted to \$238.9 million, and are comprised of: \$50 million for the Working Capital and Guarantee Fund; \$76.3 million for the Annual Programme Fund; \$72.6 million for the Supplementary Programmes Fund; \$8.5 million for the Junior Professional Officers programme; and \$31.5 million for the Medical Insurance Plan.

33. The total reserves and fund balances of the organization for 2007 amounted to \$196.0 million, comprising: \$50.0 million for the Working Capital and Guarantee Fund; \$62.0 million for the Annual Programme Fund; \$48.6 million for the Supplementary Programmes Fund; \$7.3 million for Junior Professional Officers programme; and \$28.1 million for the Medical Insurance Plan.

34. The year-end reserves and fund balance for all funds increased by \$42.9 million in 2008 as compared to 2007. Reserves and fund balances available for programme activities increased by \$38.3 million and amounted to \$198.9 million (reserves and fund balances available for the Working Capital and Guarantee Fund, the Annual Programme and Supplementary Programmes Funds).

Cash balances

35. At the end of 2008, total cash resources increased to \$322.8 million from \$300.8 million in 2007, compared to \$225.3 million in 2006.

Unfunded liabilities

36. The organization's liability for after-service health insurance has been estimated by a consulting actuary at \$307.8 million as at 31 December 2008. The same actuary determined that UNHCR's liability for repatriation grant, travel and shipment is \$27.7 million as of year-end 2008. The organization's liability for unpaid accrued annual leave compensation is estimated at \$33.5 million.

37. These liabilities, reflected in the Staff Benefits Fund, are currently unfunded, and UNHCR continues to consult with the United Nations Secretariat and other United Nations organizations with similar unfunded liabilities on the formulation of a funding approach that addresses the situation of voluntarily funded organizations.

Unliquidated obligations

38. While the amount of unliquidated obligations increased in 2008, the percentage of unliquidated obligations compared to total expenditures decreased during the year. At the end of 2008, unliquidated obligations were \$120.5 million or 7.5 per cent of total expenditure, compared to \$108.0 million or 8.0 per cent in 2007 and \$84.1 million or 7.6 per cent in 2006.

Cancellation of prior years' obligations

39. In 2008, the cancellation of prior years' obligations amounted to \$15.9 million. This amount represents 14.7 per cent of unliquidated obligations at the end of 2007. Comparable figures for previous years are \$9.1 million or 10.8 per cent in 2007 and \$14.8 million or 18.0 per cent in 2006. Management continues to pay close attention to the verification of amounts recorded as unliquidated obligations.

Central Emergency Response Fund

40. During 2008, UNHCR did not borrow from the Central Emergency Response Fund (CERF), a fund created by the General Assembly in 2005 (expanding the previous Central Emergency Revolving Fund) for use by operational organizations in the early stages of emergencies. However, UNHCR received contributions, in the form of CERF grants, amounting to \$45.7 million in 2008.

H. Other items of interest

Governance structures, principles and accountability

41. The Office of the Controller launched a pilot "Pre-Audit Session" within the Iraq Operation. The Session aims to enhance the knowledge and experience of staff at all levels on audit matters, practices, methodologies and processes, bringing a better understanding of audit and oversight mechanisms within UNHCR. It assists operations in building their risk-assessment matrices, and identifying risks and mitigation measures. In addition, staff members who have undergone this training are expected to perform better as audit focal points; to be more cooperative, respectful and responsive to audit missions and queries; and to adopt a more positive approach and attitude towards audit processes, including the formulation of appropriate responses. These staff members are also expected to disseminate the learning gathered from the Pre-Audit Session to other staff within their respective operations. The Pre-Audit Session will be developed and included as a self-learning module within UNHCR's Learning Programme.

Voluntary separation programme

42. The process of Structural and Management Change was launched by the High Commissioner in February 2006, with the aim of attaining cost-effective structures, processes and workforce composition in UNHCR, and thereby enabling the organization to devote a maximum level of its resources to its beneficiaries. As part of the measures to mitigate the impact resulting from the review of the structures and processes at Headquarters and the Field, a Voluntary separation programme was introduced in August 2008. Of the total costs of \$21.5 million, \$2.6 million was paid during 2008 and \$18.9 million was accrued under the Staff Benefits Fund in respect of the 164 staff members who availed themselves of the programme.

Global Service Centre, Budapest

43. During 2008, the Financial Control Section (FCS), responsible for the organization's financial information and reporting, as well as for rendering support to field offices and headquarters units on accounting and finance-related issues, became fully operational in its new location at the Global Service Centre in Budapest. FCS collaborated with the Programme Budget Service during the latter part of 2008 to prepare for the transfer of additional functions relating to systems maintenance and data-processing functions to the Global Service Centre.

| | | | | | | | | Å | (in militons of United States dollars) AS OF AND FOR THE YEAR ENDED 31 DECEMBER | United States doll /EAR ENDED 31 | ars) DECEMBER | | | | | | | | | | |
|----------------------------------|----------------------|-----------------------------|--------------------|------------|----------------------|-----------------------------|---------------|---------|--|-------------------------------------|------------------|----------|----------------------------------|-----------------------------|------------------|---------|-------------------|---------------------------------|------------------|---------|----------|
| | | 2004 | | | | 2005 | | | | 2006 | | | | 2007 | 7 | | | 2008 | | | |
| | Annual programme* | Supple-mentary programme | / Other funds** | er Total | Annual programme* | Supple-mentary programme | Other funds** | Total | Annual programme* | Supple-mentary programme | Other funds** | Total | Annual programme [*] Su | Supple-mentary programme | Other funds** | Total | Annual programme* | Supple- mentary programme | Other funds** | Total | |
| Budget | 950,7 | 278,0 | 0 10,2 | ,2 1 238,9 | 9 985,1 | 412,2 | 10,3 | 1 407,6 | 1 1 36,8 | 324,3 | 10 | 0 1471,1 | 1 057,9 | 416,5 | 10,0 | 1 484,4 | 1 163,1 | 676,7 | 11,1 | 1 850,9 | I |
| Total funds available | 921,8 | 197,5 | 5 87,7 | ,7 1 207,0 | 882,9 | 317,2 | 6'11 | 1 278,0 | 953,6 | 251,4 | 94,3 | 1 299,3 | 1 068,3 | 374,7 | 98,7 | 1 541,7 | 1 169,7 | 565,5 | 105,9 | 1 841,1 | <u> </u> |
| Income - voluntary contributions | 821,7 | 158,3 | 3 10,0 | 0'066 0' | 0 837,8 | 287,5 | 9'6 | 1 134,9 | 897,1 | 203,5 | 10,3 | 3 1110,9 | 961 | 332,7 | 11,6 | 1 305,3 | 1 070,8 | 543,7 | 13,9 | 1 628,4 | |
| Interest & miscellaneous income | 4'4 | • | 5,7 | 7 10,1 | 1 6,3 | | 7,2 | 13,5 | 6,4 | | 10,2 | 2 16,6 | 5,3 | • | 17,2 | 22,5 | 6,3 | | 12,9 | 19,2 | |
| Currency exchange adjustment | 6'9 | • | · | 6'9 | - 6 | | (36,0) | (36,0) | | | 23,7 | 7 23,7 | • | | 6,1 | 6,1 | | | 4,3 | 4,3 | |
| Transfers and adjustments | 40,3 | (10,3) | 3) (1,0) | ,0) 29,0 | 0 14,5 | (11,0) | 20,4 | 23,9 | 41,6 | (10,8) | (15,9) |) 14,9 | 43,2 | (13,4) | (17,1) | 12,7 | 30,5 | (26,8) | (10,5) | (6,8) | ÷ |
| Beginning fund balance | 48,5 | 49,5 | 5 73,0 | ,0 171,0 | 0 24,3 | 40,7 | 76,7 | 141,7 | 8,5 | 58,7 | 99 | 5 133,2 | 58,8 | 55,4 | 80,9 | 195,1 | 62,1 | 48,6 | 85,3 | 196,0 | - |
| Total expenditures | 897,5 | 156,8 | 8 11,1 | ,1 1 065,4 | 4 874,4 | 258,5 | 11,8 | 1 144,7 | 894,8 | 196,0 | 13,3 | 1 104,1 | 1 006,3 | 326,1 | 13,4 | 1 345,8 | 1 093,4 | 492,9 | 15,9 | 1 602,2 | |
| Management & administration | 75,7 | • | · | 75,7 | 7 85,5 | | | 85,5 | 78,5 | | | 78,5 | 88,1 | | • | 88,1 | 96,8 | | | 96,8 | |
| Programme support | 229,8 | 19,4 | 4 - | 249,2 | 2 237,2 | 26,1 | | 263,3 | 246 | 15,8 | | 261,8 | 272,5 | 16,3 | • | 288,8 | 292,8 | 25,7 | | 318,5 | |
| Programme | 592,0 | 137,4 | 4 11,1 | ,1 740,5 | 5 551,7 | 232,4 | 11,8 | 795,9 | 570,3 | 180,2 | 13,3 | 3 763,8 | 645,7 | 309,8 | 13,4 | 968,9 | 703,8 | 467,2 | 2 15,9 | 1 186,9 | |
| | | | | | | | | | | | | | | | | | | | | | |
| Reserves and fund balance | 24,3 | 40,7 | | 76,6 141,6 | 6 8,5 | 58,7 | 66,1 | 133,3 | 58,8 | 55,4 | 80,9 | 9 195,1 | 62,1 | 48,6 | 85,3 | 196,0 | 76,3 | 72,6 | 90'06 | 238,9 | - |
| | | | | | | | | | | | | | | | | | | | | | |
| Loan from working capital | • | • | 1,3 | ,3 1,3 | 3 12,2 | | | 12,2 | | | | • | | | | | • | | | | |
| Cash and term deposits | 41,4 | 31,6 | 6 74,2 | ,2 147,2 | 2 6,6 | 57,7 | 69,0 | 133,3 | 8,98 | 55,5 | 80 | 0 225,3 | 149,7 | 67,3 | 83,7 | 300,7 | 140,3 | 93 | 89,4 | 322,7 | |
| Unliquidated obligation | 69,3 | 22,2 | 2 . | 91,5 | 5 47,5 | 30,8 | 3,2 | 81,5 | 68,3 | 15,8 | | 84,1 | 71 | 37 | $\left[\right]$ | 108,0 | 71,8 | 48,7 | | 120,5 | |
| Cancellation of previous years | 10,8 | 6,7 | · 2 | 17,5 | 5 13,3 | 1,8 | • | 15,1 | 7,2 | 7,5 | . | 14,7 | 7,2 | 1,9 | | 9,1 | 11,9 | 4,0 | | 15,9 | |
| IIIninneo DIA IZEAnimi Pungui | | | | | | | | | | | | | | | | | | | | | |

FINANCIAL HIGHLIGHTS FIVE-YEAR SUMMARY in millions of United States dollars) A/AC.96/1064 Page 17

> "Includes UN Regular Budget " Includes the Working Capital and Guarantee Fund, the Medical Insurance Pan, and the Junior Professional Officer schemer, does not include the Staff Benefits Fund

A/AC.96/1064 Page 18

> IV. FINANCIAL STATEMENTS FOR THE YEAR ENDED 31 DECEMBER 2008

STATEMENT OF INCOME AND EXPENDITURE AND CHANGES IN RESERVES AND FUND BALANCES for the year ended 31 December 2008 (in thousands of United States Dollars)

| | | | | | | | | | | STATEMENT I |
|---|--|---|-----------------------------|---------------------------|-------------------------------------|---|---------------------------|--|--------------------------|---------------------------|
| | Schedule or Note Reference | Working Capital and Guarantee Fund | Annual Programme Fund | UN Regular Budget Fund | Supplementary Programmes Fund | Junior Professional Officers Fund Note 2 (b) | Staff Benefits Fund | Medical Insurance Plan Note 2 (b) | 2008 | 2007 |
| NCOME: Voluntary Contributions MerenMiscellanaous Income | Note 2 (d), Sch 1 | | 1 036 972 | 33 854 | 543 767 | 13 892 | | | 1 628 485 | 1 305 318 |
| Unerimenseration income Interest Income Currency exchange adjustments Other/Miscellaneous Income | Note 2 (e) Note 2 (f) Note 2 (g) | 6 286 4 289 88 | 6 337 | | 4 | | | 807 5 683 | 7 093 4 289 12 112 | 12 014 6 102 10 533 |
| TOTAL INCOME | | 10 663 | 1 043 309 | 33 854 | 543 771 | 13 892 | | 6 490 | 1 651 979 | 1 333 967 |
| <u>EXPENDITURE:</u> Expenditure | Note 2 (h) | 1 704 | 1 059 612 | 33 854 | 492 948 | 11 060 | 25 983 | 3111 | 1 628 272 | 1 352 490 |
| TOTAL EXPENDITURE | | 1 704 | 1 059 612 | 33 854 | 492 948 | 11 060 | 25 983 | 3 111 | 1 628 272 | 1 352 490 |
| EXCESS (SHORTFALL) OF INCOME OVER EXPENDITURE | | 8 959 | (16 303) | 0 | 50 823 | 2 832 | (25 983) | 3 379 | 23 707 | (18 523) |
| Adjustments to Prior Years' Contributions Adjustments to Prior Years' Expenditure | | | (1 139) 4 496 | | 4 823 | (194) (5) | 123 | | (1 333) 9 437 | (7 712) (356 155) |
| NET EXCESS (SHORTFALL) OF INCOME OVER EXPENDITURE | | 8 959 | (12 946) | 0 | 55 646 | 2 633 | (25 860) | 3 379 | 31 811 | (382 390) |
| Cancellation of Prior Years' Obligations | Sch 5 | | 11 947 | | 3 989 | 2 | 221 | | 16 159 | 9 132 |
| I ransfer Supplementary Programme to Annual Programme Transfer to/from other funds | Note 4 (a) Note 4 (b)(c) | (8 959) | 43 887 (28 679) | | (43 887) 8 271 | (1 327) | 30 694 | | | |
| RESERVES AND FUND BALANCES, BEGINNING OF YEAR | | 50 000 | 62 130 | | 48 586 | 7 211 | (374 087) | 28 080 | (178 080) | 195 178 |
| RESERVES AND FUND BALANCES, END OF YEAR | | 50 000 | 76 339 | 0 | 72 605 | 8 519 | (369 032) | 31 459 | (130 110) | (178 080) |

STATEMENT OF ASSETS, LIABILITIES, RESERVES AND FUND BALANCES as at 31 December 2008 (in thousands of United States Dollars)

| | | | | | | | | | | STATEMENT II |
|---|----------------------------------|---|-----------------------------|---------------------------------|-------------------------------------|--|---------------------------|--|------------------------------|------------------------------|
| | Schedule or Note Reference | Working Capital and Guarantee Fund | Annual Programme Fund | UN Regular Budget Fund | Supplementary Programmes Fund | Junior Professional Officers Note 2 (b) | Staff Benefits Fund | Medical Insurance Plan Note 2 (b) | 2008 | 2007 |
| ASSETS: Cash and term deposits | Note 9 | 49 746 | 140 325 | | 93 028 | 8 180 | 19 360 | 31 488 | 342 127 | 300 756 |
| Voluntary contributions receivable | Note 10 | | 52 944 | | 28 290 | 351 | | | 81 585 | 67 313 |
| Due from United Nations agencies | Note 12 | | 3 131 | | | | | | 3 131 | 1 768 |
| Due from implementing agencies, net | Note 5 (a) | | 346 | | | | | | 346 | 417 |
| Other receivables Other assets | Note 13 Note 14 | 254 | 28 499 2 378 | | | | | | 28 499 | 29 167 2 045 |
| TOTAL ASSETS | Ĩ | 50 000 | 227 623 | 0 | 121 318 | 8 531 | 19 360 | 31 488 | 458 320 | 401 466 |
| LIABILITIES: Contributions received in advance Unliquidated obligations Accounts payable | Note 16 | | 48 885 71 773 30 626 | | 48 668 45 | 12 | 388 392 | 29 | 48 885 120 482 419 063 | 57 049 108 039 414 458 |
| TOTAL LIABILITIES | | 0 | 151 284 | 0 | 48 713 | 12 | 388 392 | 29 | 588 430 | 579 546 |
| RESERVES AND FUND BALANCES | | 50 000 | 76 339 | 0 | 72 605 | 8 519 | (369 032) | 31 459 | (130 110) | (178 080) |
| TOTAL LIABILITIES, RESERVES AND FUND BALANCES | | 50 000 | 227 623 | 0 | 121 318 | 8 531 | 19 360 | 31 488 | 458 320 | 401 466 |

A/AC.96/1064 Page 20

STATEMENT OF CASH FLOWS for the year ended 31 December 2008 (in thousands of United States Dollars)

18 116 (382 390) (750) (6 103) (6778) 11077 23 698 23 885 397 598 48 222 12 013 75 470 6 103 9 132 (12 014) 9132 STATEMENT III 225 286 2007 TOTAL 11 382 (624) (587) 13 830 (8 164) 12 443 4 605 (7 093) (4 289) 31 811 (14 271) 7 093 4 289 16 159 16 159 41 371 300 756 2008 807 2 601 3 379 29 (807) 0 807 3 408 Medical Insurance Plan 28 080 221 30 694 **30 915** (11 555) $(25\ 860)$ 14 305 19360 Staff Benefits Fund 2 294 2 2 633 (351) (1 327) (1 325) Professional Officers Fund 2 N 7 211 696 Junior Supplementary Programme Fund 57 306 (35 616) (31 627) 55 646 (10 001) 3 989 25 679 11 661 67 349 UN Regular Budget Fund C 2 (1 057) 1 057 0 Annual Programme Fund (12 946) (4 977) (1 681) (877) (8 164) 741 (8 643) (36 547) 11 947 15 208 **27 155** (9 392) 149 717 10 575 1 057 290 (6 286) (4 289) (269) 6 286 4 289 (8 959) (8 959) 8 959 1 347 48 399 Working Capital and Guarantee Fund Net Increase (decrease) in cash and term deposits NET CASH FROM INVESTING AND FINANCING Net excess (shortfall) of income over expenditure (Increase) decrease in other accounts receivable Increase (decrease) in contributions received in Cash and term deposits at beginning of year Increase (decrease) in unliquidated obligations NET CASH FROM OPERATING ACTIVITIES Increase) decrease in contribution receivable Cash flows from investing and financing Increase (decrease) in accounts payable Cash Flows from Operating Activities Transfer to (from) other funds NET CASH FROM OTHER SOURCES Cancellation of prior years obligations (Increase) decrease in other assets Cash flows from other sources Currency exchange adjustments Currency exchange adjustments -ess: Interest income Interest income (Statement 1) Activities advance

A/AC.96/1064 Page 21

300 756

342 127

31 488

19 360

8 180

93 028

0

140 325

49746

CASH AND TERM DEPOSITS AT END OF YEAR

| (in thousands of Ur | inted States Donars) | Sche | dule 1 Report 1 |
|---|--------------------------|--------------|--------------------------|
| ANNUAL PROGRAMME FUND | Cash | In-Kind | Total |
| FIELD OPERATIONS | | | |
| AFRICA | | | |
| AFRICA OVERALL | 60 402 | | 60 402 |
| WEST AFRICA | | | |
| | 9 649 | | 9 649 |
| COTE D'IVOIRE GHANA | 2 090 | | 2 090 |
| GUINEA | 1 354 1 150 | | 1 354 1 150 |
| LIBERIA | 10 629 | 75 | 10 703 |
| NIGERIA | 32 | 75 | 32 |
| SENEGAL | 297 | | 297 |
| SIERRA LEONE | 1 660 | | 1 660 |
| WEST AFRICA | 26 859 | 75 | 26 934 |
| EAST AND HORN OF AFRICA | | | |
| EAST & HORN OF AFRICA OVERALL | 19 738 | | 19 738 |
| DJIBOUTI | 24 | | 24 |
| ERITREA | 1 287 | | 1 287 |
| ETHIOPIA | 11 596 | | 11 596 |
| KENYA | 22 575 | 1 527 | 24 103 |
| SOMALIA | 4 673 | | 4 673 |
| SUDAN | 15 695 | | 15 695 |
| UGANDA | 18 895 | 272 | 19 167 |
| EAST AND HORN OF AFRICA | 94 483 | 1 799 | 96 282 |
| CENTRAL AFRICA AND GREAT LAKES | | | |
| CENTRAL AFRICA & GREAT LAKES | 33 562 | | 33 562 |
| COUNTRIES IN CENTRAL AFRICA | 364 | | 364 |
| BURUNDI | 27 254 | 529 | 27 783 |
| CAMEROON | 6 184 | | 6 184 |
| CENTRAL AFRICAN REPUBLIC | 2 343 | | 2 343 |
| CHAD | 77 203 | 779 | 77 982 |
| THE REPUBLIC OF THE CONGO | 1 414 | | 1 414 |
| DEMOCRATIC REP OF THE CONGO | 35 836 | 322 | 36 158 |
| GABON | 46 | 100 | 46 |
| | 2 290 | 188 | 2 478 |
| UNITED REPUBLIC OF TANZANIA CENTRAL AFRICA AND GREAT LAKES | 16 466 202 961 | 288 2 106 | 16 755 205 068 |
| SOUTHERN AFRICA | 202 301 | 2 100 | 203 000 |
| SOUTHERN AFRICA OVERALL | 7 125 | | 7 125 |
| ANGOLA | 1 761 | | 1 761 |
| BOTSWANA | 186 | | 186 |
| MALAWI | 61 | | 61 |
| MOZAMBIQUE | 477 | | 477 |
| SOUTH AFRICA | 617 | | 617 |
| ZAMBIA | 3 284 | | 3 284 |
| ZIMBABWE | 839 | | 839 |
| SOUTHERN AFRICA | 14 350 | | 14 350 |
| AFRICA | 399 056 | 3 980 | 403 036 |
| MIDDLE EAST AND NORTH AFRICA | | | |
| MIDDLE EAST AND NORTH AFRICA OVERALL | 511 | | 511 |
| NORTH AFRICA | | | |
| NORTH AFRICA OVERALL | 2 204 | | 2 204 |
| ALGERIA | 3 245 | | 3 245 |
| LIBYAN ARAB JAMAHIRIYA | 188 | | 188 |
| MAURITANIA | 538 | | 538 |
| MOROCCO | 385 | | 385 |
| NORTH AFRICA | 6 560 | | 6 560 |
| <u>MIDDLE EAST</u> | | | |
| MIDDLE EAST OVERALL | 8 070 | | 8 070 |
| EGYPT | 1 913 | | 1 913 |
| JORDAN | 194 | | 194 |
| LEBANON | 606 | | 606 |
| SYRIAN ARAB REPUBLIC | 44 | | 44 |
| YEMEN | 7 468 | | 7 468 |
| MIDDLE EAST | 18 296 | | 18 296 |
| MIDDLE EAST AND NORTH AFRICA | 25 366 | | 25 366 |

| (in thousands of Un | neu States Donars) | Scl | hedule 1 Report 1 | |
|--|---|--|--|---|
| ANNUAL PROGRAMME FUND | Cash | In-Kind | Total | |
| ASIA AND THE PACIFIC | | | | |
| ASIA AND PACIFIC OVERALL | 5 911 | | 5 911 | |
| SOUTH ASIA | | | | |
| BANGLADESH | 6 397 | | 6 397 | |
| INDIA | 1 556 | | 1 556 | |
| NEPAL | 9 126 | | 9 126 | |
| SRI LANKA | 17 091 | | 17 091 | |
| SOUTH ASIA | 34 170 | | 34 170 | |
| EAST ASIA AND THE PACIFIC | | | | |
| EAST ASIA AND PACIFIC OVERALL | 9 122 | | 9 122 | |
| AUSTRALIA | 106 | | 106 | |
| INDONESIA | 642 | | 642 | |
| JAPAN | 324 | | 324 | |
| MALAYSIA | 673 | | 673 | |
| PAPUA NEW GUINEA | 9 | | 9 | |
| MYANMAR | 5 854 | | 5 854 | |
| THAILAND | 5 514 | | 5 514 | |
| VIET NAM | 563 | | 563 | |
| EAST ASIA AND THE PACIFIC | 22 808 | | 22 808 | |
| SOUTH-WEST ASIA | | | | |
| SOUTH-WEST ASIA OVERALL | 32 014 | | 32 014 | |
| AFGHANISTAN | 60 393 | 270 | 60 663 | |
| ISLAMIC REPUBLIC OF IRAN | 4 210 | | 4 210 | |
| PAKISTAN | 9 257 | | 9 257 | |
| SOUTH-WEST ASIA | 105 874 | 270 | 106 144 | |
| CENTRAL ASIA | | | | |
| | | | | |
| CENTRAL ASIA OVERALL | 2 137 | 0 | 2 137 | |
| TURKMENISTAN | 2 137 252 | 0 0 | 2 137 252 | |
| TURKMENISTAN CENTRAL ASIA | | | | |
| TURKMENISTAN | 252 | | 252 | |
| TURKMENISTAN CENTRAL ASIA | 252 2 389 | 0 | 252 2 389 | |
| TURKMENISTAN CENTRAL ASIA ASIA AND THE PACIFIC | 252 2 389 | 0 | 252 2 389 | |
| TURKMENISTAN CENTRAL ASIA ASIA AND THE PACIFIC EUROPE | 252 2 389 171 151 | 0 | 252 2 389 171 421 | |
| TURKMENISTAN CENTRAL ASIA ASIA AND THE PACIFIC EUROPE EUROPE OVERALL | 252 2 389 171 151 | 0 | 252 2 389 171 421 | |
| TURKMENISTAN CENTRAL ASIA ASIA AND THE PACIFIC EUROPE EUROPE OVERALL EASTERN EUROPE | 252 2 389 171 151 400 | 0 | 252 2 389 171 421 400 | |
| TURKMENISTAN CENTRAL ASIA ASIA AND THE PACIFIC EUROPE EUROPE OVERALL EASTERN EUROPE EASTERN EUROPE OVERALL | 252 2 389 171 151 400 6 278 | 0 | 252 2 389 171 421 400 6 278 | |
| TURKMENISTAN CENTRAL ASIA ASIA AND THE PACIFIC EUROPE EUROPE OVERALL EASTERN EUROPE OVERALL ARMENIA | 252 2389 171 151 400 6 278 145 | 0 | 252 2 389 171 421 400 6 278 145 | |
| TURKMENISTAN CENTRAL ASIA ASIA AND THE PACIFIC EUROPE EUROPE OVERALL EASTERN EUROPE EASTERN EUROPE OVERALL ARMENIA AZERBAIJAN | 252 2389 171 151 400 6278 145 1895 | 0 | 252 2 389 171 421 400 6 278 145 1 895 | |
| TURKMENISTAN CENTRAL ASIA ASIA AND THE PACIFIC EUROPE EUROPE OVERALL EASTERN EUROPE OVERALL ARMENIA AZERBAIJAN BELARUS | 252 2 389 171 151 400 6 278 145 1 895 407 | 0 | 252 2 389 171 421 400 6 278 145 1 895 407 | |
| TURKMENISTAN CENTRAL ASIA ASIA AND THE PACIFIC EUROPE EUROPE OVERALL EASTERN EUROPE OVERALL ARMENIA AZERBAIJAN BELARUS GEORGIA RUSSIAN FEDERATION UKRAINE | 252 2389 171151 400 6278 145 1895 407 1676 | 0 | 252 2 389 171 421 400 6 278 145 1 895 407 1 676 | |
| TURKMENISTAN CENTRAL ASIA ASIA AND THE PACIFIC EUROPE EUROPE OVERALL EASTERN EUROPE OVERALL ARMENIA AZERBAIJAN BELARUS GEORGIA RUSSIAN FEDERATION UKRAINE EASTERN EUROPE | 252 2389 171151 400 6278 145 1895 407 676 6195 | 0 | 252 2 389 171 421 400 6 278 145 1 895 407 1 676 6 195 | |
| TURKMENISTAN CENTRAL ASIA ASIA AND THE PACIFIC EUROPE EUROPE OVERALL EASTERN EUROPE EASTERN EUROPE OVERALL ARMENIA AZERBAIJAN BELARUS GEORGIA RUSSIAN FEDERATION UKRAINE EASTERN EUROPE | 252 2389 171151 400 6278 145 1895 407 1676 6195 378 | 0 | 252 2 389 171 421 400 6 278 145 1 895 407 1 676 6 195 378 | |
| TURKMENISTAN CENTRAL ASIA ASIA AND THE PACIFIC EUROPE EUROPE OVERALL EASTERN EUROPE OVERALL ARMENIA AZERBAIJAN BELARUS GEORGIA RUSSIAN FEDERATION UKRAINE EASTERN EUROPE | 252 2389 171151 400 6278 145 1895 407 1676 6195 378 | 0 | 252 2 389 171 421 400 6 278 145 1 895 407 1 676 6 195 378 | |
| TURKMENISTAN CENTRAL ASIA ASIA AND THE PACIFIC EUROPE EUROPE OVERALL EASTERN EUROPE EASTERN EUROPE OVERALL ARMENIA AZERBAIJAN BELARUS GEORGIA RUSSIAN FEDERATION UKRAINE EASTERN EUROPE | 252 2389 171151 400 6278 145 1895 407 1676 6195 378 16974 | 0 | 252 2 389 171 421 400 6 278 145 1 895 407 1 676 6 195 378 16 974 | |
| TURKMENISTAN CENTRAL ASIA ASIA AND THE PACIFIC EUROPE EUROPE OVERALL EASTERN EUROPE OVERALL ARMENIA AZERBAIJAN BELARUS GEORGIA RUSSIAN FEDERATION UKRAINE EASTERN EUROPE CENTRAL EUROPE CENT EUROPE AND BALTIC STATES | 252 2389 171151 400 6278 145 1895 407 1676 6195 378 16974 | 0 | 252 2 389 171 421 400 6 278 145 1 895 407 1 676 6 195 378 16 974 2 217 40 | |
| TURKMENISTAN CENTRAL ASIA ASIA AND THE PACIFIC EUROPE EUROPE OVERALL EASTERN EUROPE OVERALL ARMENIA AZERBAIJAN BELARUS GEORGIA RUSSIAN FEDERATION UKRAINE EASTERN EUROPE CENT EUROPE CENT EUROPE CENT EUROPE AND BALTIC STATES CYPRUS CZECH REPUBLIC HUNGARY | 252 2389 171151 400 6278 145 1895 407 1676 6195 378 16974 2217 40 0 185 | 0 | 252 2 389 171 421 400 6 278 145 1 895 407 1 676 6 195 378 16 974 2 217 40 | |
| TURKMENISTAN CENTRAL ASIA ASIA AND THE PACIFIC EUROPE EUROPE OVERALL EASTERN EUROPE OVERALL ARMENIA AZERBAIJAN BELARUS GEORGIA RUSSIAN FEDERATION UKRAINE EASTERN EUROPE CENT EUROPE CENT EUROPE CENT EUROPE CENT EUROPE AND BALTIC STATES CYPRUS CZECH REPUBLIC HUNGARY TURKEY | 252 2389 171151 400 6278 145 1895 407 1676 6195 378 16974 2217 40 0 185 145 | 0 | 252 2 389 171 421 400 6 278 145 1 895 407 1 676 6 195 378 16 974 2 217 40 0 1 85 147 | |
| TURKMENISTAN CENTRAL ASIA ASIA AND THE PACIFIC EUROPE EUROPE OVERALL EASTERN EUROPE OVERALL ARMENIA AZERBAIJAN BELARUS GEORGIA RUSSIAN FEDERATION UKRAINE EASTERN EUROPE CENT EUROPE CENT EUROPE CENT EUROPE AND BALTIC STATES CYPRUS CZECH REPUBLIC HUNGARY | 252 2389 171151 400 6278 145 1895 407 1676 6195 378 16974 2217 40 0 185 | 0 | 252 2 389 171 421 400 6 278 145 1 895 407 1 676 6 195 378 16 974 2 217 40 0 185 | |
| TURKMENISTAN CENTRAL ASIA ASIA AND THE PACIFIC EUROPE EUROPE OVERALL EASTERN EUROPE OVERALL ARMENIA AZERBAIJAN BELARUS GEORGIA RUSSIAN FEDERATION UKRAINE EASTERN EUROPE CENT EUROPE CENT EUROPE CENT EUROPE CENT EUROPE AND BALTIC STATES CYPRUS CZECH REPUBLIC HUNGARY TURKEY | 252 2389 171151 400 6278 145 1895 407 1676 6195 378 16974 2217 40 0 185 145 | 0 | 252 2 389 171 421 400 6 278 145 1 895 407 1 676 6 195 378 16 974 2 217 40 0 1 85 147 | |
| TURKMENISTAN CENTRAL ASIA ASIA AND THE PACIFIC EUROPE EUROPE OVERALL EASTERN EUROPE OVERALL ARMENIA AZERBAIJAN BELARUS GEORGIA RUSSIAN FEDERATION UKRAINE EASTERN EUROPE CENTRAL EUROPE CENTRAL EUROPE CENTRAL EUROPE CENTRAL EUROPE WESTERN EUROPE OVERALL | 252 2389 171151 400 6278 6278 145 145 1676 6195 378 16974 2217 40 185 147 252 2217 40 185 147 2589 | 0 | 252 2 389 171 421 400 6 278 145 1 895 407 1 676 6 195 378 16 974 2 217 40 0 185 147 2 589 973 | |
| TURKMENISTAN CENTRAL ASIA ASIA AND THE PACIFIC EUROPE EUROPE OVERALL EASTERN EUROPE OVERALL ARMENIA AZERBAIJAN BELARUS GEORGIA RUSSIAN FEDERATION UKRAINE EASTERN EUROPE CENTRAL EUROPE CENTRAL EUROPE CENTRAL EUROPE WESTERN EUROPE OVERALL WESTERN EUROPE OVERALL AUSTRIA | 252 2389 171151 400 6278 145 1895 407 1676 6195 378 2217 40 0 185 147 252 973 64 | 0 | 252 2 389 171 421 400 6 278 145 1 895 407 1 676 6 195 378 16 974 2 217 40 0 185 147 2 589 973 64 | |
| TURKMENISTAN CENTRAL ASIA ASIA AND THE PACIFIC EUROPE EUROPE OVERALL EASTERN EUROPE EASTERN EUROPE OVERALL ARMENIA AZERBAIJAN BELARUS GEORGIA RUSSIAN FEDERATION UKRAINE EASTERN EUROPE CENT EUROPE AND BALTIC STATES CYPRUS CZECH REPUBLIC HUNGARY TURKEY CENTRAL EUROPE WESTERN EUROPE WESTERN EUROPE OVERALL AUSTRIA BELGIUM | 252 2389 171151 400 6278 145 1895 407 1676 6195 378 16974 2217 40 0 185 147 252 973 64 296 | 0 | 252 2 389 171 421 400 6 278 145 1 895 407 1 676 6 195 378 16 974 2 217 40 0 185 147 2 589 973 64 296 | |
| TURKMENISTAN CENTRAL ASIA ASIA AND THE PACIFIC EUROPE EUROPE OVERALL EASTERN EUROPE EASTERN EUROPE OVERALL ARMENIA AZERBAIJAN BELARUS GEORGIA RUSSIAN FEDERATION UKRAINE EASTERN EUROPE CENTRAL EUROPE CENT EUROPE AND BALTIC STATES CYPRUS CZECH REPUBLIC HUNGARY TURKEY CENTRAL EUROPE WESTERN EUROPE WESTERN EUROPE OVERALL AUSTRIA BELGIUM FRANCE | 252 2389 171151 400 6278 145 1895 407 1676 6195 378 2217 40 0 1895 1895 407 185 145 185 147 2589 973 64 296 567 | 0 | 252 2 389 171 421 400 6 278 145 1 895 407 1 676 6 195 378 16 974 2 217 40 0 185 147 2 589 973 64 296 567 | |
| TURKMENISTAN CENTRAL ASIA ASIA AND THE PACIFIC EUROPE EUROPE OVERALL EASTERN EUROPE OVERALL ARMENIA AZERBAIJAN BELARUS GEORGIA RUSSIAN FEDERATION UKRAINE EASTERN EUROPE CENTRAL EUROPE CENTRAL EUROPE WESTERN EUROPE OVERALL AUSTRIA BELGIUM FRAL EUROPE OVERALL AUSTRIA BELGIUM FRANCE GERMANY | 252 2389 171151 400 6278 145 1895 407 1676 6195 378 2217 40 0 1895 1895 407 16974 2217 40 0 185 147 2589 973 64 296 567 583 | 0 | 252 2 389 171 421 400 6 278 145 1 895 407 1 676 6 195 378 16 974 2 217 40 0 185 147 2 589 973 64 296 567 583 | |
| TURKMENISTAN CENTRAL ASIA ASIA AND THE PACIFIC EUROPE EUROPE OVERALL EASTERN EUROPE OVERALL ARMENIA AZERBAIJAN BELARUS GEORGIA RUSSIAN FEDERATION UKRAINE EASTERN EUROPE CENTRAL EUROPE CENTRAL EUROPE CENTRAL EUROPE CENTRAL EUROPE WESTERN EUROPE OVERALL AUSTRIA BELGIUM FRANCE GERMANY | 252 2389 171151 400 6278 145 1895 407 1676 6195 378 2217 40 0 16974 2217 40 0 185 147 2589 973 64 296 567 583 134 | 0 | 252 2 389 171 421 400 6 278 145 1 895 407 1 676 6 195 378 16 974 2 217 40 0 185 147 2 589 973 64 296 567 583 134 | |
| TURKMENISTAN CENTRAL ASIA ASIA AND THE PACIFIC EUROPE EUROPE OVERALL EASTERN EUROPE OVERALL ARMENIA AZERBAIJAN BELARUS GEORGIA RUSSIAN FEDERATION UKRAINE EASTERN EUROPE CENTRAL EUROPE CENTRAL EUROPE CENTRAL EUROPE CENTRAL EUROPE WESTERN EUROPE AND BALTIC STATES CYPRUS CZECH REPUBLIC HUNGARY TURKEY WESTERN EUROPE OVERALL AUSTRIA BELGIUM FRANCE GERMANY GERMANY GERMANY GERMANY GERMANY GERMANY GERECE IRELAND | 252 2389 171151 400 6278 145 1895 407 16974 716974 2217 40 0 16974 2217 40 0 185 145 973 64 296 567 583 134 163 | 0 | 252 2 389 171 421 400 6 278 145 1 895 407 1 676 6 195 378 16 974 2 217 40 0 185 147 2 589 973 64 296 567 583 134 | |
| TURKMENISTAN CENTRAL ASIA ASIA AND THE PACIFIC EUROPE OVERALL EUROPE OVERALL EASTERN EUROPE OVERALL ARMENIA AZERBAIJAN BELARUS GEORGIA RUSSIAN FEDERATION UKRAINE EASTERN EUROPE CENTRAL EUROPE CENTRAL EUROPE CENTRAL EUROPE CENTRAL EUROPE WESTERN EUROPE OVERALL AUSTRIA BELGIUM FRANCE GERMANY GERMANY GERMANY GERMANY GERMANY GERMANY GERMANY GERMANY GERECE IRELAND ITALY | 252 2389 171151 400 6278 145 1895 407 1676 6195 378 16974 2217 40 0 185 147 2217 40 973 64 296 567 583 134 163 1747 | 0 | 252 2 389 171 421 400 6 278 1 45 1 895 407 1 676 6 195 378 16 974 2 217 40 0 1 85 147 2 589 973 64 2 2589 973 64 2 589 973 64 2 589 | |
| TURKMENISTAN CENTRAL ASIA ASIA AND THE PACIFIC EUROPE OVERALL EUROPE OVERALL EASTERN EUROPE OVERALL ARMENIA AZERBAIJAN BELARUS GEORGIA RUSSIAN FEDERATION UKRAINE EASTERN EUROPE CENTRAL EUROPE CENTRAL EUROPE CENTRAL EUROPE CENTRAL EUROPE WESTERN EUROPE OVERALL AUSTRIA BELGIUM FRANCE GERMANY GERMANY< | 252 2389 171151 400 6278 145 185 407 1676 6195 378 16974 2217 40 185 147 2217 40 185 147 973 64 296 567 583 134 163 1747 | 0 | 252 2 389 171 421 400 6 278 145 1 895 407 1 676 6 195 378 16 974 2 217 40 0 185 147 2 589 973 64 2 589 973 64 2 589 973 64 2 589 973 64 2 589 | |
| TURKMENISTAN CENTRAL ASIA ASIA AND THE PACIFIC EUROPE OVERALL EUROPE OVERALL EASTERN EUROPE OVERALL ARMENIA AZERBAIJAN BELARUS GEORGIA RUSSIAN FEDERATION UKRAINE EASTERN EUROPE CENT EUROPE AND BALTIC STATES CYPRUS CENT EUROPE AND BALTIC STATES CYPRUS CENTRAL EUROPE WESTERN EUROPE GERMANY GERMANY GERMANY GERMANY GERMANY GERMANY GERMANY <td colspa<="" td=""><td>252 2389 171151 400 6278 145 1895 407 1676 6195 378 2217 40 0 16974 185 147 2217 40 0 185 147 2589 973 64 296 567 583 134 163 1747 700 100</td><td>0</td><td>252 2 389 171 421 400 6 278 145 1 895 407 1 676 6 195 378 16 974 2 217 40 0 185 147 2 589 973 64 2 96 567 583 134 163 1 747 700 100</td></td> | <td>252 2389 171151 400 6278 145 1895 407 1676 6195 378 2217 40 0 16974 185 147 2217 40 0 185 147 2589 973 64 296 567 583 134 163 1747 700 100</td> <td>0</td> <td>252 2 389 171 421 400 6 278 145 1 895 407 1 676 6 195 378 16 974 2 217 40 0 185 147 2 589 973 64 2 96 567 583 134 163 1 747 700 100</td> | 252 2389 171151 400 6278 145 1895 407 1676 6195 378 2217 40 0 16974 185 147 2217 40 0 185 147 2589 973 64 296 567 583 134 163 1747 700 100 | 0 | 252 2 389 171 421 400 6 278 145 1 895 407 1 676 6 195 378 16 974 2 217 40 0 185 147 2 589 973 64 2 96 567 583 134 163 1 747 700 100 |
| TURKMENISTAN CENTRAL ASIA ASIA AND THE PACIFIC EUROPE OVERALL EUROPE OVERALL EASTERN EUROPE OVERALL ARMENIA AZERBAIJAN BELARUS GEORGIA RUSSIAN FEDERATION UKRAINE EASTERN EUROPE CENTRAL EUROPE CENTRAL EUROPE CENTRAL EUROPE WESTERN EUROPE OVERALL AUSTRIA BELGIUM AUSTRIA BELGIUM FRANCE GERMANY | 252 2389 171151 400 6278 415 185 407 1676 6195 378 16974 2217 40 185 147 2217 40 185 147 973 64 296 567 583 134 163 1747 | 0 | 252 2 389 171 421 400 6 278 1 45 1 895 407 1 676 6 195 378 16 974 2 217 40 0 0 185 147 2 589 973 64 2 973 64 2 973 64 2 973 64 2 967 583 134 134 | |

| (in thousands of United | States Dollars) | Sche | dule 1 Report 1 |
|---|-----------------|---------|-----------------|
| ANNUAL PROGRAMME FUND | Cash | In-Kind | Total |
| SOUTH EASTERN EUROPE | | | |
| SOUTH EASTERN EUROPE OVERALL | 8 751 | | 8 751 |
| BOSNIA AND HERZEGOVINA | 879 | | 879 |
| CROATIA | 371 | | 371 |
| MONTENEGRO | 622 | | 622 |
| SERBIA | 6 325 | | 6 325 |
| THE FORMER YUGOSLAV REPUBLIC OF MACEDONIA | 559 | | 559 |
| SOUTH EASTERN EUROPE | 17 508 | | 17 508 |
| EUROPE | 43 253 | | 43 253 |
| AMERICAS | | | |
| AMERICAS OVERALL | 1 898 | | 1 898 |
| NORTHERN SOUTH AMERICA | | | |
| NORTHERN SOUTH AMERICA OVERALL | 3 447 | | 3 447 |
| VENEZUELA REGIONAL OFFICE | 431 | | 431 |
| ECUADOR | 4 136 | | 4 136 |
| COLOMBIA | 230 | | 230 |
| COSTA RICA | 231 | | 231 |
| PANAMA | 291 | | 291 |
| NORTHERN SOUTH AMERICA | 8 767 | | 8 767 |
| SOUTHERN SOUTH AMERICA | | | |
| SOUTHERN SOUTH AMERICA OVERALL | 930 | | 930 |
| ARGENTINA REGIONAL OFFICE | 154 | | 154 |
| BRAZIL | 131 | | 131 |
| SOUTHERN SOUTH AMERICA | 1 215 | | 1 215 |
| CENTRAL AMERICA AND MEXICO | | | |
| CENTRAL AMERICA OVERALL | 310 | | 310 |
| CENTRAL AMERICA AND MEXICO | 310 | | 310 |
| NORTH AMERICA AND CARIBBEAN | | | |
| NORTH AMERICA & THE CARIBBEAN | 1 200 | | 1 200 |
| UNITED STATES OF AMERICA | 213 | | 213 |
| NORTH AMERICA AND CARIBBEAN | 1 413 | | 1 413 |
| AMERICAS | 13 602 | | 13 602 |
| FIELD OPERATIONS OVERALL | 1 060 | | 1 060 |
| FIELD OPERATIONS | 653 488 | 4 250 | 657 739 |
| GLOBAL PROGRAMMES | | | |
| DIV INT PROTECTION SERVICES | 4 791 | | 4 791 |
| DIV EXTERNAL RELATIONS | 116 | | 116 |
| DEPARTMENT OF OPERATIONS | 14 703 | 1 932 | 16 635 |
| DIV HUMAN RESOURCES MANAGEMENT | 2 000 | | 2 000 |
| GLOBAL PROGRAMMES OVERALL | 11 482 | | 11 482 |
| GLOBAL PROGRAMMES | 33 093 | 1 932 | 35 025 |
| HEADQUARTERS | | | |
| EXECUTIVE DIRECTION AND MANAGEMENT | 495 | | 495 |
| DIV INT PROTECTION SERVICES | 238 | | 238 |
| DEPARTMENT OF OPERATIONS | 12 | | 12 |
| GLOBAL SERVICE CENTRE | 238 | 1 876 | 2 114 |
| HEADQUARTERS OVERALL | 22 757 | | 22 757 |
| HEADQUARTERS | 23 740 | 1 876 | 25 615 |
| OPERATIONAL RESERVE | 12 900 | | 12 900 |
| OVERALL | 305 693 | | 305 693 |
| TOTAL ANNUAL PROGRAMME FUND | 1 028 915 | 8 058 | 1 036 972 |
| | . 020 010 | 0 000 | . 000 072 |

| UN REGULAR BUDGET FUND | Cash | In-Kind | Total |
|------------------------------|--------|---------|--------|
| HEADQUARTERS | 33 854 | | 33 854 |
| TOTAL UN REGULAR BUDGET FUND | 33 854 | | 33 854 |

| JUNIOR PROFESSIONAL OFFICERS FUND | Cash | In-Kind | Total |
|---|--------|---------|--------|
| GLOBAL PROGRAMMES | 13 892 | | 13 892 |
| TOTAL JUNIOR PROFESSIONAL OFFICERS FUND | 13 892 | | 13 892 |

| | | | Schedule 1 Report |
|---|--|-----------|--|
| SUPPLEMENTARY PROGRAMMES FUND | Cash | In-Kind | Total |
| FIELD OPERATIONS | | | |
| AFRICA AFRICA OVERALL | 17 577 | | 17 577 |
| WEST AFRICA | 17 577 | | 11 511 |
| COTE D'IVOIRE | 1 123 | | 1 123 |
| LIBERIA | 1 857 | | 1 857 |
| SENEGAL | 566 | | 560 |
| WEST AFRICA | 3 547 | | 3 54 |
| EAST AND HORN OF AFRICA | | | |
| EAST & HORN OF AFRICA OVERALL | 1 533 | | 1 53 |
| DJIBOUTI | 564 | | 56 |
| ETHIOPIA | 5 009 | | 5 00 |
| KENYA | 11 602 | 67 | 11 66 |
| SOMALIA | 9 339 | | 9 33 |
| SUDAN | 66 407 | 807 | 67 21 |
| UGANDA EAST AND HORN OF AFRICA | 12 508 106 962 | 24 898 | 12 53 107 86 |
| | 106 962 | 898 | 107 80 |
| CENTRAL AFRICA AND GREAT LAKES CENTRAL AFRICA & GREAT LAKES | 1 500 | | 4.50 |
| | 1 560 | 21 | 1 56 |
| BURUNDI CENTRAL AFRICAN REPUBLIC | 2 596 2 627 | 31 | 2 62 2 62 |
| CHAD | 10 165 | | 10 16 |
| DEMOCRATIC REP OF THE CONGO | 21 816 | 324 | 22 14 |
| UNITED REPUBLIC OF TANZANIA | 19 256 | 347 | 19 60 |
| CENTRAL AFRICA AND GREAT LAKES | 58 020 | 703 | 58 72 |
| SOUTHERN AFRICA | | | |
| SOUTHERN AFRICA OVERALL | 723 | | 72 |
| SOUTH AFRICA | 142 | | 14 |
| ZIMBABWE | 2 325 | | 2 32 |
| SOUTHERN AFRICA | 3 190 | | 3 19 |
| AFRICA | 189 296 | 1 601 | 190 89 |
| MIDDLE EAST AND NORTH AFRICA | | | |
| MIDDLE EAST AND NORTH AFRICA OVERALL | 110 996 | | 110 990 |
| NORTH AFRICA | | | |
| NORTH AFRICA OVERALL | 1 504 | | 1 50 |
| ALGERIA LIBYAN ARAB JAMAHIRIYA | 602 | | 60 19 |
| MAURITANIA | 194 4 579 | | 4 57 |
| MOROCCO | 4 579 384 | | 4 57 |
| TUNISIA | 138 | | 13 |
| WESTERN SAHARA (CONF. BUILDING MEASURES) | 2 418 | | 2 41 |
| NORTH AFRICA | 9 818 | | 9 81 |
| MIDDLE EAST | | | |
| MIDDLE EAST OVERALL | 13 358 | | 13 35 |
| EGYPT | 157 | | 15 |
| IRAQ | 32 861 | | 32 86 |
| JORDAN | 53 414 | | 53 41 |
| LEBANON | 533 | | 53 |
| SYRIAN ARAB REPUBLIC | 27 135 | | 27 13 |
| YEMEN | 4 079 | | 4 07 |
| MIDDLE EAST | 131 537 | | 131 53 |
| MIDDLE EAST AND NORTH AFRICA | 252 351 | | 252 3 |
| ASIA AND THE PACIFIC SOUTH ASIA | | | |
| SRI LANKA | 313 | | 3. |
| SOUTH ASIA | 313 | | 3 |
| | | | J |
| | | | |
| EAST ASIA AND THE PACIFIC | | | 2.5 |
| CHINA | 2 597 | | |
| CHINA MYANMAR | 2 597 7 701 | | 7 70 |
| CHINA MYANMAR EAST ASIA AND THE PACIFIC | 2 597 | | 7 7 |
| CHINA MYANMAR EAST ASIA AND THE PACIFIC SOUTH-WEST ASIA | 2 597 7 701 10 298 | | 7 70 10 29 |
| CHINA MYANMAR EAST ASIA AND THE PACIFIC SOUTH-WEST ASIA PAKISTAN | 2 597 7 701 10 298 12 659 | | 7 70 10 29 12 69 |
| CHINA MYANMAR EAST ASIA AND THE PACIFIC SOUTH-WEST ASIA PAKISTAN SOUTH-WEST ASIA | 2 597 7 701 10 298 12 659 12 659 | | 7 74 10 25 12 65 12 65 |
| CHINA MYANMAR EAST ASIA AND THE PACIFIC SOUTH-WEST ASIA PAKISTAN SOUTH-WEST ASIA ASIA AND THE PACIFIC | 2 597 7 701 10 298 12 659 | | 7 74 10 25 12 65 12 65 |
| CHINA MYANMAR EAST ASIA AND THE PACIFIC SOUTH-WEST ASIA PAKISTAN SOUTH-WEST ASIA ASIA AND THE PACIFIC EUROPE | 2 597 7 701 10 298 12 659 12 659 | | 7 7 10 2 12 6 12 6 |
| CHINA MYANMAR EAST ASIA AND THE PACIFIC SOUTH-WEST ASIA PAKISTAN SOUTH-WEST ASIA ASIA AND THE PACIFIC | 2 597 7 701 10 298 12 659 12 659 | | 7 70 10 29 12 69 12 69 23 27 |
| CHINA MYANMAR EAST ASIA AND THE PACIFIC SOUTH-WEST ASIA PAKISTAN SOUTH-WEST ASIA ASIA AND THE PACIFIC EUROPE EASTERN EUROPE | 2 597 7 701 10 298 12 659 12 659 23 271 | | 2 55 7 70 10 29 12 65 12 65 23 27 17 22 17 22 |

| SUPPLEMENTARY PROGRAMMES FUND | Cash | In-Kind | Total |
|-------------------------------------|---------|---------|---------|
| CENTRAL EUROPE | | | |
| TURKEY | 859 | | 859 |
| CENTRAL EUROPE | 859 | | 859 |
| EUROPE | 18 085 | | 18 085 |
| AMERICAS | | | |
| NORTHERN SOUTH AMERICA | | | |
| COLOMBIA | 15 680 | | 15 680 |
| NORTHERN SOUTH AMERICA | 15 680 | | 15 680 |
| AMERICAS | 15 680 | | 15 680 |
| FIELD OPERATIONS | 498 683 | 1 601 | 500 283 |
| GLOBAL PROGRAMMES | | | |
| DEPARTMENT OF OPERATIONS | 5 634 | | 5 634 |
| OTHER GLOBAL PROGRAMMES | 37 524 | | 37 524 |
| GLOBAL PROGRAMMES | 43 158 | | 43 158 |
| HEADQUARTERS | | | |
| DEPARTMENT OF OPERATIONS | 326 | | 326 |
| HEADQUARTERS | 326 | | 326 |
| TOTAL SUPPLEMENTARY PROGRAMMES FUND | 542 166 | 1 601 | 543 767 |

| ANNUAL PROGRAMME FUND | ROGRAMME FUND Cash In-Kind | | Total |
|-------------------------------|----------------------------|-------|-------|
| nor | | | |
| Governmental Donors | | | |
| Algeria | 60 | | |
| Andorra | 28 | | |
| Argentina | 30 | | |
| Australia | 20 938 | | 20 9 |
| Austria | 2 284 | | 22 |
| Azerbaijan | 20 | | |
| Bahrain | 10 | | |
| Belgium | 11 123 | | 11 |
| Bermuda | 10 | | |
| Bulgaria | 6 | | |
| Canada | 26 980 | | 26 |
| | | | |
| Chile | 100 | | |
| China | 652 | | |
| Colombia | 25 | | |
| Costa Rica | 14 | | |
| Croatia | 22 | | |
| Cyprus | 143 | | |
| Czech Republic | 328 | | : |
| Denmark | 42 646 | | 42 |
| Estonia | 42 040 | | 42 |
| Finland | 42 23 049 | | 23 |
| | | | |
| France | 19 375 | | 19 |
| Germany | 28 611 | 4 250 | 32 |
| Greece | 1 375 | | 1 |
| Holy See | 20 | | |
| Hungary | 202 | 1 876 | 2 |
| India | 10 | | |
| reland | 22 479 | | 22 |
| srael | 50 | | |
| Italy | 32 743 | | 32 |
| Japan | 72 515 | | 72 |
| Kuwait | 1 000 | | 1 |
| | | | 1 |
| Latvia | 38 | | |
| Liechtenstein | 263 | | |
| Luxembourg | 9 256 | | 9 |
| Mexico | 102 | | |
| Monaco | 146 | | |
| Montenegro | 5 | | |
| Morocco | 500 | | |
| Netherlands | 74 727 | | 74 |
| New Zealand | 3 466 | | 3 |
| Norway | 51 776 | 153 | 51 |
| - | | 153 | |
| Oman | 100 | | |
| Philippines | 1 | | |
| Poland | 440 | | |
| Portugal | 1 595 | | 1 |
| Qatar | 50 | | |
| Republic of Korea | 2 700 | | 2 |
| Romania | 270 | | |
| Russian Federation | 2 000 | | 2 |
| Saudi Arabia | 112 | | 2 |
| | | | |
| Singapore | 10 | | |
| Slovak Republic | 15 | | |
| Slovenia | 35 | | |
| South Africa | 146 | | |
| Spain | 26 129 | | 26 |
| Sweden | 86 554 | | 86 |
| Switzerland | 19 390 | 1 779 | 21 |
| Thailand | 20 | | |
| Turkey | 200 | | |
| United Arab Emirates | 54 | | |
| | | | |
| United Kingdom | 43 178 | | 43 |
| United States of America | 250 116 | | 250 |
| Venezuela | 5 | | |
| Governmental Donors | 880 288 | 8 058 | 888 |
| European Commission | 89 043 | | 89 |
| Intergovernmental Donors | i | i | |
| African Union | 500 | | |
| Glia Initiative Proj HIV/AIDS | 841 | | |
| Sha muauve i toj ETV/AIDS | 841 | | |
| The Council of Europe | 284 | | |

| (| ousands of United Sta | | Schedule 1 - Report 2 |
|--|-----------------------|---------|-----------------------|
| ANNUAL PROGRAMME FUND | Cash | In Kind | |
| ANNOAL PROGRAMINE FUND | Cash | In-Kind | Total |
| <u>UN Donors</u> United Nations Children's Fund | 120 | | 120 |
| UN Global Peace & Security Fund | 233 | | 233 |
| Pooled Funds for DR Congo | 1 174 | | 1 174 |
| Common Humanitarian Fund Sudan | 1 746 | | 1 746 |
| Central Emergency Response Fund | 18 931 | | 18 931 |
| UN Programme on HIV/AIDS | 3 419 | | 3 419 |
| UN Development Programme | 69 | | 69 |
| UN Trust Fund Human Security | 827 | | 827 |
| UN Peacebuilding Fund | 515 | | 515 |
| UN Delivering As One | 855 | | 855 |
| UN Millennium Development Goal | 8 | | 6000 |
| UN Donors | 27 897 | | 27 897 |
| Private Donors | 105 | | 105 |
| Private Donors in Azerbaijan | 165 | | 165 |
| Private Donors in Austria | 2 | | 2 |
| Private Donors in Australia | 2 830 | | 2 830 |
| Private Donors in Belgium | 66 | | 66 |
| Private Donors in Bermuda | 25 | | 25 |
| Private Donors in Brazil | 50 | | 50 |
| Private Donors in Canada | 1 116 | | 1 116 |
| Private Donors in China | 547 | | 547 |
| Private Donors in Cyprus | 61 | | 61 |
| Private Donors in Czech Republic | 11 | | 11 |
| Private Donors in Fiji | 10 | | 10 |
| Private Donors in Finland | 15 | | 15 |
| Private Donors in France | 105 | | 105 |
| Private Donors in Germany | 1 946 | | 1 946 |
| Private Donors in Greece | 501 | | 501 |
| Private Donors in Italy | 3 655 | | 3 655 |
| Private Donors in Islamic Republic of Iran | 49 | | 49 |
| Private Donors in Israel | 2 | | 2 |
| Private Donors in Jamaica | 8 | | 8 |
| Private Donors in Japan | 3 503 | | 3 503 |
| Private Donors in Kenya | 10 | | 10 |
| Private Donors in Republic of Korea | 140 | | 140 |
| Private Donors in Sri Lanka | 5 | | ŧ |
| Private Donors in Lebanon | 3 | | 3 |
| Private Donors in Liechtenstein | 70 | | 70 |
| Private Donors in Luxembourg | 50 | | 50 |
| Private Donors in Malaysia | 55 | | 55 |
| Private Donors in Malta | 10 | | 10 |
| Private Donors in Netherlands | 3 197 | | 3 197 |
| Private Donors in Norway | 126 | | 126 |
| Private Donors in Philippines | 5 | | 5 |
| Private Donors in Portugal | 29 | | 29 |
| Private Donors in Saudi Arabia | 32 | | 33 |
| Private Donors in Serbia | 1 018 | | 1 018 |
| Private Donors in Singapore | 50 | | 50 |
| Private Donors in South Africa | 10 | | 10 |
| Private Donors in Spain | 5 434 | | 5 434 |
| Private Donors in Sweden | 321 | | |
| | | | 32 |
| Private Donors in Switzerland | 801 | | 80 |
| Private Donors in Thailand | 208 | | 20 |
| Private Donors in Trinidad & Tobago | 12 | | 1: |
| Private Donors in United Arab Emirates | 270 | | 27 |
| Private Donors in United Kingdom | 499 | | 49 |
| Private Donors in Uruguay | 20 | | 2 |
| Private Donors in USA | 6 473 | | 6 47 |
| Private Donors | 33 516 | | 33 51 |
| CURRENCY ADJUSTMENT | (0.455) | | (a. i.e. |
| Currency adjustment 2008 * CURRENCY ADJUSTMENT | (3 455) (3 455) | | (3 45) (3 45) |
| CONNENCT ADJUST WENT | (3 455) | 8 058 | (3 45) |

* refer to note on page 17

| Cash | In-Kind | Total |
|--------|---------|--------|
| | | |
| 33 854 | | 33 854 |
| 33 854 | | 33 854 |
| | 33 854 | 33 854 |

| JUNIOR PROFESSIONAL OFFICERS FUND | Cash | In-Kind | Total |
|---|--------|---------|--------|
| Donors | | | |
| Governmental Donors | | | |
| Austria | 170 | | 170 |
| Belgium | 30 | | 30 |
| Canada | 402 | | 402 |
| Denmark | 1 096 | | 1 096 |
| Finland | 753 | | 753 |
| France | 612 | | 612 |
| Germany | 780 | | 780 |
| Ireland | 51 | | 51 |
| Japan | 406 | | 406 |
| Liechtenstein | 130 | | 130 |
| Luxembourg | 71 | | 71 |
| Netherlands | 1 464 | | 1 464 |
| Norway | 1 013 | | 1 013 |
| Republic of Korea | 217 | | 217 |
| Spain | 1 259 | | 1 259 |
| Sweden | 711 | | 711 |
| Switzerland | 378 | | 378 |
| United States of America | 4 350 | | 4 350 |
| Governmental Donors | 13 892 | | 13 892 |
| TOTAL JUNIOR PROFESSIONAL OFFICERS FUND | 13 892 | | 13 892 |

| Schedule 1 | 1 - Report 2 | 2 |
|------------|--------------|---|
| | | |

| SUPPLEMENTARY PROGRAMMES FUND | Cash | In-Kind | Total |
|-------------------------------|---------|---------|-------------------|
| Donors | | | |
| Governmental Donors | | | |
| Australia | 7 291 | | 7 29 [.] |
| Austria | 389 | | 38 |
| Belgium | 4 756 | | 4 75 |
| Bulgaria | 75 | | 7 |
| Canada | 15 411 | | 15 41 |
| Croatia | 40 | | 4 |
| Czech Republic | 658 | | 65 |
| Denmark | 12 037 | | 12 03 |
| Estonia | 233 | | 23 |
| Finland | 3 800 | | 3 80 |
| France | 3 592 | | 3 59 |
| Germany | 13 642 | 1 601 | 15 24 |
| Greece | 1 067 | | 1 06 |
| Iceland | 100 | | 10 |
| Iraq | 8 000 | | 8 00 |
| Ireland | 4 731 | | 4 73 |
| Italy | 11 374 | | 11 37 |
| Japan | 37 950 | | 37 95 |
| Kuwait | 1 000 | | 1 00 |
| Luxembourg | 753 | | 75 |
| Netherlands | 9 303 | | 9 30 |
| New Zealand | 1 081 | | 1 08 |
| Norway | 8 106 | | 8 10 |
| Poland | 417 | | 41 |
| Republic of Korea | 100 | | 10 |
| Romania | 129 | | 12 |
| Spain | 8 671 | | 8 67 |
| Sweden | 18 102 | | 18 10 |
| Switzerland | 3 935 | | 3 93 |
| Turkey | 250 | | 25 |
| United Kingdom | 14 245 | | 14 24 |
| United States of America | 255 786 | | 255 78 |
| Governmental Donors | 447 026 | 1 601 | 448 62 |
| European Commission | | | |
| European Commission | 41 103 | | 41 10 |
| European Commission | 41 103 | | 41 10 |
| Intergovernmental Donors | | | |
| African Union | 100 | | 10 |
| The Council Of Europe | 648 | | 64 |
| Intergovernmental Donors | 748 | | 74 |

Schedule 1 - Report 2

| SUPPLEMENTARY PROGRAMMES FUND | Cash | In-Kind | Total |
|-------------------------------------|---------|---------|---------|
| UN Donors | | | |
| United Nations Children's Fund | 386 | | 386 |
| UN Mission in Sudan | 5 | | 5 |
| Central Fund For Influenza Act | 2 970 | | 2 970 |
| Pooled Funds for DR Congo | 1 322 | | 1 322 |
| Common Humanitarian Fund Sudan | 6 907 | | 6 907 |
| Central Emergency Response Fund | 26 749 | | 26 749 |
| UN Programme on HIV/AIDS | 283 | | 283 |
| UN Development Programme | 162 | | 162 |
| UN Trust Fund Human Security | 233 | | 233 |
| UN Donors | 39 017 | | 39 017 |
| Private Donors | | | |
| Private Donors in Austria | 1 | | 1 |
| Private Donors in Australia | 1 247 | | 1 247 |
| Private Donors in Canada | 343 | | 343 |
| Private Donors in China | 73 | | 73 |
| Private Donors in Germany | 632 | | 632 |
| Private Donors in Greece | 261 | | 261 |
| Private Donors in Italy | 1 312 | | 1 312 |
| Private Donors in Japan | 2 100 | | 2 100 |
| Private Donors in Liechtenstein | 20 | | 20 |
| Private Donors in Netherlands | 488 | | 488 |
| Private Donors in Poland | 32 | | 32 |
| Private Donors in Portugal | 279 | | 279 |
| Private Donors in Spain | 781 | | 781 |
| Private Donors in Sweden | 196 | | 196 |
| Private Donors in Switzerland | 68 | | 68 |
| Private Donors in Syria | 31 | | 31 |
| Private Donors in United Kingdom | 14 | | 14 |
| Private Donors in USA | 6 422 | | 6 422 |
| Private Donors | 14 301 | | 14 301 |
| Currency Adjustment 2008* | (27) | | (27 |
| Currency Adjustment | (27) | | (27 |
| TOTAL SUPPLEMENTARY PROGRAMMES FUND | 542 166 | 1 601 | 543 767 |

* Due to the unexpected high volatility of currency exchange rates experienced during the global financial crisis in 2008, the UN was forced to change its official foreign exchange rates several times during the month. Furthermore, UNHCR's contribution recording processes were modified in 2008 and the financial systems were not able to reflect the multiple foreign exchange rate changes within a month. In order to ensure compliance with UN accounting standards, a manual adjustment was made to record the correct value of income based on the prevailing UN rate of exchange at the time when pledges were received.

Status of Outstanding Contributions as at 31 December 2008 (in thousands of United States Dollars)

| Sci | | | | | | Schedule | |
|---|------|------------|--------------|--------------|----------------|------------------|---------------|
| ANNUAL PROGRAMME FUND | 2003 | 2004 | 2005 | 2006 | 2007 | 2008 | TOTAL |
| DONOR | | | | | | | |
| Governmental Donors | | | | | | | |
| Angola | | | | | 256 | | 256 |
| Algeria | | | | | 200 | 60 | 60 |
| Austria | | 1 | | | | | |
| Belgium | | | 45 | 71 | 170 | | 28 |
| Benin | | | | | 5 | | |
| Canada | | | | | 3 | | |
| Cyprus | | | 50 | | 51 | 5 | 10 |
| Czech Republic | | | 11 | | | 3 | 1 |
| Denmark | | | | | 745 | | 74 |
| Djibouti | | | 1 | | | | |
| Germany | | | | | | 65 | 6 |
| Greece | | 250 | | | | 134 | 38 |
| Iceland | | | | | 100 | | 10 |
| Ireland | | | | 26 | 75 | 30 | 13 |
| Italy | | | | 154 | 310 | 2 693 | 3 15 |
| Japan | | 63 | | 18 | | 24 | 10 |
| Kuwait | | | | | | 1 000 | 1 00 |
| Libyan Arab Jamahiriya | | | 100 | | | | 10 |
| Lithuania | | | 4 | | | | |
| Luxembourg | | | | 59 | | 130 | 18 |
| Montenegro | | | | | | 5 | |
| Netherlands | | | 2 | 617 | 268 | 81 | 96 |
| Pakistan | | | | 5 | | | |
| Portugal | | | | 1 318 | | 1 295 | 2 61 |
| Romania | | | 7 | | | | |
| Saudi Arabia | | | 100 | | | | 10 |
| Slovenia | | | 2 | 30 | | | 3 |
| South Africa | | | | | | 24 | 2 |
| Spain | | | 306 | 11 | 745 | 3 347 | 4 40 |
| Sweden | | | 188 | | | | 18 |
| United Kingdom | | 39 | 2 | 83 | 52 | 1 227 | 1 40 |
| United States of America Governmental Donors | 0 | 120 | 917 | 300 | 649 | 3 108 | 4 17 20 64 |
| European Commission | 0 | 472 912 | 817 1 843 | 2 691 572 | 3 427 4 853 | 13 232 20 698 | 20 64 |
| Intergovernmental Donors | Ů | 512 | 1 045 | 512 | + 000 | 20 030 | 20 01 |
| Programme national multisectoriel de lutte contre le sida | | | | 244 | 482 | | 72 |
| Council of Europe Development Bank | | | | 244 | 402 | 68 | (2 |
| The Council of Europe | | | | | 1 | 00 | , |
| Organization for Security & Cooperation in Europe | | | 109 | | | | 10 |
| Intergovernmental Donors | 0 | 0 | 100 | 244 | 483 | 68 | 90 |
| UN Donors | | Ĵ | 100 | 244 | 400 | 00 | |
| United Nations Children's Fund | | | | | 8 | | |
| UN Programme on HIV/AIDS | | | | | | 115 | 1 |
| United Nations Volunteers | | 3 | | | | | |
| One UN Fund | | | | | | 63 | |
| UN Development Programme | | | | | | 48 | 4 |
| UN Trust Fund Human Security | | | | | 224 | 765 | 98 |
| UN Donors | 0 | 3 | 0 | 0 | 231 | 990 | 1 2 |
| Private Donors | | | | | | | |
| Private Donors in China | | | | | | 43 | |
| Private Donors in Jordan | | | | | | .0 | |
| Private Donors in Spain | | | | | | 137 | 1; |
| Private Donors in Switzerland | | | | | | | |
| Private Donors in USA | | | | | | 1 079 | 1 0 |
| Private Donors | 0 | 0 | 0 | 0 | 0 | 1 260 | 1 2 |
| OTAL FOR ANNUAL PROGRAMME FUND | 0 | 1 387 | 2 769 | 3 508 | 8 994 | 36 249 | 52 9 |

Status of Outstanding Contributions as at 31 December 2008 (in thousands of United States Dollars)

| JUNIOR PROFESSIONAL OFFICERS FUND | 2003 | 2004 | 2005 | 2006 | 2007 | 2008 | TOTAL |
|--|------|------|------|------|------|-----------------|--------------|
| DONOR Governmental Donors Finland Norway Switzerland | | | | | | 135 25 54 | 13 2 5 |
| Governmental Donors | | | | | | 213 | 21 |
| TOTAL FOR JUNIOR PROFESSIONAL OFFICERS FUND | | | | | | 213 | 21 |

Status of Outstanding Contributions as at 31 December 2008 (in thousands of United States Dollars)

| (in the | busanus or | Jinteu Stat | |) | | | Schedule |
|---|------------|-------------|------|------|-------|--------|----------|
| SUPPLEMENTARY PROGRAMMES FUND | 2003 | 2004 | 2005 | 2006 | 2007 | 2008 | TOTAL |
| DONOR | | | | | | | |
| Governmental Donors | | | | | | | |
| Belgium | | | | | 20 | 37 | 5 |
| Czech Republic | | | | | | 44 | 4 |
| Denmark | | | | | | 400 | 40 |
| Greece | | | | | | 500 | 50 |
| Iceland | | | | | 79 | 100 | 17 |
| Italy | | | | | 147 | 6 201 | 6 34 |
| Japan | | | | | | 2 298 | 2 29 |
| Mauritania | | | | | 8 | | |
| Romania | | | | | | 129 | 12 |
| Spain | | 15 | 24 | 5 | 288 | 2 675 | 3 00 |
| Śweden | | | | 1 | | | |
| United Kingdom | | | | | 41 | 1 069 | 1 10 |
| United States of America | | | | | 3 431 | 3 788 | 7 21 |
| Governmental Donors | | 15 | 24 | 6 | 4 014 | 17 241 | 21 29 |
| European Commission | | | 122 | | | 5 785 | 5 90 |
| Intergovernmental Donors | | | | | | | |
| Council of Europe Development Bank | | | | | | 648 | 64 |
| Intergovernmental Donors | | | | | | 648 | 64 |
| UN Donors | | | | | | | |
| UN Programme on HIV/AIDS | | | | | | 283 | 28 |
| UN Trust Fund Human Security | | | | | | 61 | 6 |
| UN Mission in Sudan | | | | | | | |
| UN Donors | | | | | | 345 | 34 |
| Private Donors | | | | | | | |
| Private Donors in Portugal | | | | | | 13 | 1 |
| Private Donors in Spain | | | | | | 4 | |
| Private Donors | | | | | | 16 | 1 |
| TOTAL FOR SUPPLEMENTARY PROGRAMMES FUND | | 15 | 147 | 6 | 4 014 | 24 035 | 28 21 |

Schedule of Appropriations under the Annual Programme Budget for the year ended 31 December 2008 (in thousands of United States Dollars)

| | | | | | | | Schedule 3 |
|--|-----------------|-----------------|------------------|------------------------------|-----------------------------|-----------------|-----------------|
| | A | ppropriatio | ıs | E | kpenditure | | |
| Annual Programme Budget | Original | Transfers | Current | Disbursements/ Deliveries | Unliquidated Obligations | Total | Balance |
| FIELD OPERATIONS | <u> </u> | | | | | | |
| AFRICA | | | | | | | |
| WEST AFRICA OVERALL | 6 450 | F | 10.000 | 5.070 | 101 | E 474 | 0.055 |
| WEST AFRICA OVERALL BENIN | 6 452 1 452 | 5 577 1 631 | 12 029 3 084 | 5 073 1 504 | 101 26 | 5 174 1 529 | 6 855 1 554 |
| COTE D'IVOIRE | 7 242 | 6 934 | 14 176 | 6 592 | 202 | 6 794 | 7 382 |
| GAMBIA | 71 | 81 | 152 | 75 | 202 | 75 | 77 |
| GHANA | 6 138 | 6 485 | 12 622 | 6 277 | 181 | 6 458 | 6 165 |
| GUINEA | 7 010 | 7 949 | 14 959 | 7 752 | 118 | 7 870 | 7 089 |
| LIBERIA | 20 627 | 24 123 | 44 751 | 23 006 | 690 | 23 696 | 21 055 |
| MALI | 96 | 96 | 193 | 76 | | 76 | 116 |
| NIGERIA SENEGAL | 2 866 6 505 | 3 401 6 398 | 6 267 12 902 | 3 225 6 346 | 4 42 | 3 230 6 388 | 3 037 6 514 |
| SIERRA LEONE | 6 576 | 6 524 | 13 100 | 6 057 | 415 | 6 472 | 6 627 |
| TOGO | 461 | 431 | 892 | 379 | | 379 | 513 |
| WEST AFRICA | 65 496 | 69 630 | 135 127 | 66 362 | 1 779 | 68 141 | 66 985 |
| EAST AND HORN OF AFRICA | | | | | | | |
| OTHER COUNTRIES IN EAST HORN | 2 350 | 395 | 2 745 | 262 | 83 | 345 | 2 400 |
| DJIBOUTI | 3 141 | 3 710 | 6 852 | 3 252 | 233 | 3 485 | 3 366 |
| ERITREA | 3 952 | 4 574 | 8 526 | 4 285 | 211 | 4 496 | 4 030 |
| ETHIOPIA | 18 393 | 27 684 | 46 077 | 24 256 | 2 338 | 26 595 | 19 483 |
| KENYA SOMALIA | 41 480 6 948 | 56 176 6 476 | 97 656 13 424 | 49 077 5 702 | 3 808 480 | 52 885 6 182 | 44 771 7 243 |
| SUDAN | 18 619 | 20 030 | 38 649 | 17 664 | 1 539 | 19 203 | 19 446 |
| UGANDA | 16 851 | 20 828 | 37 679 | 19 570 | 423 | 19 992 | 17 687 |
| EAST AND HORN OF AFRICA | 111 735 | 139 873 | 251 608 | 124 069 | 9 114 | 133 183 | 118 425 |
| CENTRAL AFRICA AND GREAT LAKES | | | | | | | |
| COUNTRIES IN CENTRAL AFRICA | 8 415 | 9 567 | 17 982 | 8 174 | 780 | 8 954 | 9 028 |
| BURUNDI | 21 833 | 31 063 | 52 896 | 29 120 | 909 | 30 029 | 22 867 |
| | 3 151 | 10 812 | 13 963 | 9 826 | 404 | 10 230 | 3 733 |
| CENTRAL AFRICAN REPUBLIC CHAD | 2 134 73 766 | 2 848 85 024 | 4 982 158 791 | 2 549 70 706 | 33 11 178 | 2 583 81 884 | 2 399 76 907 |
| THE REPUBLIC OF THE CONGO | 5 971 | 6 315 | 12 286 | 5 845 | 169 | 6 014 | 6 272 |
| DEMOCRATIC REP OF THE CONGO | 40 922 | 38 341 | 79 263 | 35 688 | 1 454 | 37 142 | 42 121 |
| GABON | 1 994 | 2 513 | 4 508 | 2 233 | | 2 233 | 2 275 |
| RWANDA | 5 450 | 8 856 | 14 307 | 8 447 | 161 | 8 608 | 5 698 |
| UNITED REPUBLIC OF TANZANIA | 24 672 | 28 723 | 53 394 | 26 139 | 1 080 | 27 219 | 26 176 |
| CENTRAL AFRICA AND GREAT LAKES | 188 308 | 224 064 | 412 372 | 198 728 | 16 168 | 214 896 | 197 476 |
| SOUTHERN AFRICA | | | | | | | |
| SOUTHERN AFRICA OVERALL | 2 000 | 2 539 | 4 539 | 2 076 | 330 | 2 406 | 2 133 |
| ANGOLA BOTSWANA | 4 632 2 470 | 4 815 2 685 | 9 447 | 4 535 2 194 | 35 58 | 4 570 | 4 876 2 902 |
| MALAWI | 2 470 | 2 665 | 5 155 5 125 | 2 194 | 50 4 | 2 253 2 173 | 2 902 2 952 |
| MOZAMBIQUE | 2 522 | 3 230 | 5 751 | 2 854 | 4 | 2 860 | 2 891 |
| NAMIBIA | 2 556 | 2 633 | 5 189 | 2 505 | 10 | 2 516 | 2 673 |
| SOUTH AFRICA | 7 127 | 7 212 | 14 339 | 6 869 | 14 | 6 883 | 7 456 |
| ZAMBIA | 8 836 | 11 688 | 20 523 | 10 567 | 104 | 10 671 | 9 852 |
| ZIMBABWE | 2 109 | 2 488 | 4 597 | 2 180 | 248 | 2 428 | 2 169 |
| SOUTHERN AFRICA | 34 945 | 39 719 | 74 664 | 35 951 | 810 | 36 760 | 37 904 |
| AFRICA | 400 484 | 473 286 | 873 770 | 425 109 | 27 871 | 452 980 | 420 790 |
| MIDDLE EAST AND NORTH AFRICA NORTH AFRICA | | | | | | | |
| ALGERIA | 4 900 | 8 373 | 13 273 | 7 100 | 308 | 7 408 | 5 865 |
| | 4 900 | 2 262 | 3 577 | 1 662 | 50 | 1 712 | 1 865 |
| MAURITANIA | 898 | 1 726 | 2 624 | 1 183 | 64 | 1 247 | 1 377 |
| MOROCCO | 1 203 | 1 342 | 2 545 | 1 235 | 120 | 1 355 | 1 190 |
| TUNISIA | 406 | 468 | 874 | 483 | | 483 | 391 |
| WESTERN SAHARA (CONF. BUILDING MEASURES) | ļ | | | (111) | 111 | | |
| | 8 722 | 14 171 | 22 893 | 11 551 | 653 | 12 205 | 10 688 |
| <u>MIDDLE EAST</u> EGYPT | E 000 | E 10E | 10 127 | 4 923 | 69 | 4 992 | E 100 |
| IRAQ | 5 002 632 | 5 125 407 | 10 127 1 040 | 4 923 (1 018) | | 4 992 335 | 5 136 705 |
| ISRAEL | 723 | 1 898 | 2 621 | 1 750 | 1 352 | 1 753 | 868 |
| JORDAN | 1 267 | 1 183 | 2 450 | 816 | 251 | 1 067 | 1 383 |
| LEBANON | 3 020 | 2 869 | 5 888 | 2 612 | | 2 612 | 3 276 |
| SAUDI ARABIA | 2 286 | 2 825 | 5 112 | 2 476 | 285 | 2 761 | 2 351 |
| SYRIAN ARAB REPUBLIC | 1 750 | 1 239 | 2 989 | 1 089 | 14 | 1 104 | 1 885 |
| UNITED ARAB EMIRATES | 3 221 | 2 159 | 5 379 | 2 121 | 12 | 2 133 | 3 246 |
| | 6 714 | 11 762 | 18 476 | 9 528 | 1 332 | 10 860 | 7 615 |
| | 24 615 | 29 467 | 54 082 | 24 298 | 3 318 | 27 616 | 26 466 |
| MIDDLE EAST AND NORTH AFRICA | 33 337 | 43 637 | 76 974 | 35 849 | 3 971 | 39 821 | 37 154 |

Schedule of Appropriations under the Annual Programme Budget for the year ended 31 December 2008 (in thousands of United States Dollars)

| | | | | 1 | | | Schedule 3 |
|---|----------------|-----------------|------------------|------------------------------|-----------------------------|-----------------|----------------|
| | A | ppropriatio | ns | E | xpenditure | | 4 |
| Annual Programme Budget | Original | Transfers | Current | Disbursements/ Deliveries | Unliquidated Obligations | Total | Balance |
| ASIA AND THE PACIFIC | | | | | | | |
| SOUTH ASIA | | | | | | | |
| BANGLADESH | 5 098 | 6 876 | 11 974 | 6 339 | 318 | 6 657 | 5 317 |
| INDIA NEPAL | 3 757 8 816 | 4 503 11 543 | 8 259 20 359 | 4 148 10 250 | 56 600 | 4 204 10 850 | 4 055 9 509 |
| SRI LANKA | 10 789 | 20 854 | 31 643 | 17 545 | 2 055 | 10 830 | 12 042 |
| SOUTH ASIA | 28 460 | 43 775 | 72 235 | 38 281 | 3 030 | 41 312 | 30 924 |
| EAST ASIA AND THE PACIFIC | | | | | | | |
| AUSTRALIA | 1 178 | 1 275 | 2 453 | 1 083 | 11 | 1 093 | 1 360 |
| CAMBODIA | 969 | 1 311 | 2 279 | 1 214 | 8 | 1 222 | 1 057 |
| CHINA | 4 771 | 4 552 | 9 323 | 4 365 | 41 | 4 405 | 4 918 |
| INDONESIA | 2 204 | 2 907 | 5 111 | 2 454 | 25 | 2 479 | 2 632 |
| JAPAN | 2 959 | 2 985 | 5 944 | 2 856 | 39 | 2 895 | 3 049 |
| MALAYSIA | 5 820 | 5 937 | 11 757 | 5 545 | 107 | 5 652 | 6 104 |
| MONGOLIA PAPUA NEW GUINEA | 116 1 008 | 337 920 | 453 1 929 | 169 877 | 37 | 169 913 | 284 1 016 |
| PHILIPPINES | 201 | 920 280 | 481 | 211 | 37 | 213 | 269 |
| REPUBLIC OF KOREA | 1 002 | 888 | 1 890 | 738 | 11 | 749 | 1 141 |
| MYANMAR | 6 175 | 7 082 | 13 257 | 6 801 | 210 | 7 012 | 6 246 |
| THAILAND | 11 580 | 14 241 | 25 822 | 13 470 | 412 | 13 882 | 11 939 |
| TIMOR LESTE | 276 | 237 | 513 | 200 | 14 | 214 | 299 |
| VIET NAM | 343 | 906 | 1 249 | 640 | 215 | 855 | 394 |
| OTHER COUNTRIES EAST ASIA | 1 090 | 99 | 1 188 | 48 | | 48 | 1 140 |
| EAST ASIA AND THE PACIFIC | 39 693 | 43 957 | 83 650 | 40 670 | 1 132 | 41 802 | 41 848 |
| SOUTH-WEST ASIA | | | | | | | |
| SOUTH-WEST ASIA OVERALL AFGHANISTAN | 120 49 872 | 1 490 75 686 | 1 610 125 558 | 668 72 636 | 664 1 878 | 1 332 74 514 | 278 51 044 |
| ISLAMIC REPUBLIC OF IRAN | 12 377 | 15 052 | 27 428 | 14 731 | 127 | 14 858 | 12 571 |
| PAKISTAN | 12 377 | 21 993 | 40 367 | 18 873 | 1 772 | 20 645 | 12 371 |
| SOUTH-WEST ASIA | 80 743 | 114 222 | 194 964 | 106 908 | 4 441 | 111 349 | 83 616 |
| CENTRAL ASIA | | | | | | | |
| KAZAKHSTAN | 2 121 | 2 060 | 4 181 | 2 027 | 4 | 2 030 | 2 151 |
| KYRGYSTAN | 1 361 | 1 716 | 3 077 | 1 715 | 1 | 1 716 | 1 362 |
| TAJIKISTAN | 767 | 945 | 1 712 | 905 | | 905 | 808 |
| TURKMENISTAN | 520 | 974 | 1 494 | 777 | 123 | 899 | 595 |
| UZBEKISTAN CENTRAL ASIA | 100 4 869 | 163 5 859 | 263 10 728 | 136 5 559 | 127 | 136 5 686 | 127 5 042 |
| ASIA AND THE PACIFIC | 153 765 | 207 812 | 361 577 | 191 418 | 8 731 | 200 148 | 161 429 |
| EUROPE | | | | | | | |
| EASTERN EUROPE | | | | | | | |
| EASTERN EUROPE OVERALL | 50 | 1 655 | 1 705 | 1 123 | 7 | 1 130 | 575 |
| ARMENIA | 1 294 | 1 619 | 2 913 | 1 615 | 2 | 1 617 | 1 296 |
| AZERBAIJAN | 2 963 | 3 938 | 6 901 | 3 769 | 4 | 3 773 | 3 128 |
| BELARUS | 1 008 | 1 502 | 2 510 | 1 333 | | 1 333 | 1 177 |
| | 4 681 | 6 224 | 10 904 | 5 773 | 391 | 6 164 | 4 741 |
| REPUBLIC OF MOLDOVA RUSSIAN FEDERATION | 606 12 512 | 716 13 556 | 1 322 26 067 | 694 12 916 | 9 407 | 703 13 323 | 619 12 744 |
| UKRAINE | 2 853 | 3 104 | 5 958 | 2 938 | (1) | 2 938 | 3 020 |
| EASTERN EUROPE | 2 000 | 32 314 | 58 281 | 30 161 | 820 | 30 981 | 27 300 |
| CENTRAL EUROPE | 1 | | | | | | |
| OTHER COUNTRIES IN CENT EUROPE | 100 | 88 | 188 | 74 | 3 | 77 | 111 |
| BULGARIA | 770 | 897 | 1 667 | 893 | | 893 | 774 |
| CYPRUS | 812 | 918 | 1 730 | 862 | | 862 | 869 |
| CZECH REPUBLIC | 364 | 459 | 823 | 427 | | 427 | 395 |
| HUNGARY | 2 365 | 2 626 | 4 991 | 2 578 | 27 | 2 605 | 2 386 |
| POLAND | 828 | 1 005 | 1 833 | 871 | 2 | 873 | 960 |
| ROMANIA SLOVAK REPUBLIC | 870 | 1 066 542 | 1 936 1 057 | 954 430 | 40 | 954 443 | 982 |
| SLOVAK REPUBLIC SLOVENIA | 515 184 | 542 184 | 1 057 | 430 | 13 | 443 98 | 614 271 |
| TURKEY | 5 535 | 6 416 | 11 951 | 6 275 | | 90 6 275 | 5 676 |
| CENTRAL EUROPE | 12 344 | 14 200 | 26 544 | 13 461 | 45 | 13 506 | 13 038 |

Schedule of Appropriations under the Annual Programme Budget for the year ended 31 December 2008 (in thousands of United States Dollars)

| | | | | r | | | Schedule 3 |
|--|------------------|------------------|------------------|------------------------------|-----------------------------|------------------|------------------|
| | А | ppropriatio | ns | E | xpenditure | | |
| Annual Programme Budget | Original | Transfers | Current | Disbursements/ Deliveries | Unliquidated Obligations | Total | Balance |
| WESTERN EUROPE | | | | | | | |
| | 955 | 1 014 | 1 969 | 984 | | 984 | 985 |
| BELGIUM FRANCE | 3 553 2 603 | 3 908 2 988 | 7 461 5 591 | 3 659 2 781 | 147 24 | 3 806 2 805 | 3 655 2 786 |
| GERMANY | 2 803 | 2 966 | 5 050 | 2 463 | 4 | 2 805 | 2 788 |
| GREECE | 1 113 | 1 285 | 2 398 | 1 156 | - | 1 156 | 1 242 |
| IRELAND | 672 | 759 | 1 431 | 724 | | 724 | 707 |
| ITALY | 3 030 | 4 091 | 7 121 | 3 885 | 30 | 3 915 | 3 206 |
| MALTA | 39 | 119 | 158 | 109 | 3 | 112 | 46 |
| PORTUGAL | 45 | 88 | 133 | 86 | | 86 | 47 |
| SPAIN | 930 | 1 491 | 2 421 | 1 356 | | 1 356 | 1 065 |
| SWEDEN | 1 831 | 1 698 | 3 529 | 1 630 | | 1 630 | 1 899 |
| SWITZERLAND | 651 | 746 | 1 397 | 665 | 10 | 675 | 722 |
| UNITED KINGDOM | 1 645 | 2 012 | 3 657 | 1 711 | 31 | 1 742 | 1 915 |
| WESTERN EUROPE | 19 451 | 22 864 | 42 316 | 21 209 | 248 | 21 457 | 20 858 |
| SOUTH EASTERN EUROPE | | | | | | | |
| ALBANIA | 759 | 757 | 1 516 | 718 | 10 | 728 | 787 |
| BOSNIA AND HERZEGOVINA | 5 615 | 6 203 | 11 818 | 6 051 | 79 | 6 130 | 5 688 |
| CROATIA | 2 822 | 3 753 | 6 575 | 3 513 | | 3 513 | 3 061 |
| MONTENEGRO | 2 313 | 2 859 | 5 172 | 2 580 | 63 | 2 642 | 2 529 |
| | 19 054 | 24 662 | 43 716 | 23 253 | 140 121 | 23 393 | 20 323 |
| THE FYR MACEDONIA SOUTH EASTERN EUROPE | 2 685 33 248 | 3 189 41 422 | 5 874 74 670 | 2 943 39 058 | 413 | 3 064 39 472 | 2 810 35 198 |
| EUROPE | 91 009 | 110 801 | 201 810 | 103 890 | - | 105 416 | |
| | 91009 | 110 801 | 201 810 | 103 890 | 1 526 | 105 416 | 96 394 |
| AMERICAS | | | | | | | |
| NORTHERN SOUTH AMERICA VENEZUELA REGIONAL OFFICE | 3 140 | 3 565 | 6 705 | 3 478 | 97 | 3 575 | 3 130 |
| ECUADOR | 5 239 | 7 357 | 12 595 | 6 989 | 264 | 7 252 | 5 343 |
| COLOMBIA | 377 | 767 | 1 144 | 699 | 18 | 7 232 | 426 |
| COSTA RICA | 2 294 | 3 402 | 5 696 | 3 149 | 10 | 3 149 | 2 548 |
| PANAMA | 1 000 | 1 279 | 2 279 | 1 193 | 40 | 1 233 | 1 046 |
| NORTHERN SOUTH AMERICA | 12 049 | 16 370 | 28 419 | 15 508 | 419 | 15 927 | 12 493 |
| SOUTHERN SOUTH AMERICA | | | | | | | |
| ARGENTINA REGIONAL OFFICE | 2 500 | 3 430 | 5 930 | 3 345 | 33 | 3 378 | 2 552 |
| BRAZIL | 2 550 | 2 994 | 5 544 | 2 786 | | 2 786 | 2 758 |
| SOUTHERN SOUTH AMERICA | 5 050 | 6 424 | 11 474 | 6 131 | 33 | 6 164 | 5 310 |
| CENTRAL AMERICA AND MEXICO | | | | | | | |
| MEXICO REGIONAL OFFICE | 2 232 | 2 260 | 4 492 | 2 231 | | 2 231 | 2 261 |
| CUBA | 268 | 283 | 550 | 278 | | 278 | 272 |
| CENTRAL AMERICA AND MEXICO | 2 500 | 2 543 | 5 043 | 2 509 | | 2 509 | 2 534 |
| <u>NORTH AMERICA AND CARIBBEAN</u> | | | | | | | |
| UNITED STATES OF AMERICA | 3 999 | 4 140 | 8 139 | 3 424 | | 3 424 | 4 715 |
| CANADA | 1 860 | 1 629 | 3 489 | 1 578 | 6 | 1 584 | 1 905 |
| NORTH AMERICA AND CARIBBEAN | 5 859 | 5 769 | 11 627 | 5 002 | 6 | 5 008 | 6 620 |
| AMERICAS | 25 458 | 31 105 | 56 563 | 29 150 | 457 | 29 607 | 26 956 |
| FIELD OPERATIONS | 704 053 | 866 642 | 1 570 695 | 785 416 | 42 556 | 827 972 | 742 723 |
| GLOBAL PROGRAMMES | | | | | | | |
| EXECUTIVE DIRECTION AND MANAGEMENT | 377 | 434 | 811 | 359 | 20 | 379 | 431 |
| DIV INT PROTECTION SERVICES | 7 264 | 10 286 | 17 550 | 9 162 | 730 | 9 891 | 7 659 |
| | 13 152 | 17 738 | 30 891 | 16 207 | 1 011 | 17 218 | 13 673 |
| DIV INFO SYSTEMS & TELECOMS DEPARTMENT OF OPERATIONS | 4 893 | 4 685 | 9 578 62 836 | 1 857 | 2 742 | 4 599 | 4 979 |
| DEPARTMENT OF OPERATIONS DIV HUMAN RESOURCES MANAGEMENT | 29 229 13 181 | 33 607 40 036 | 62 836 53 217 | 22 380 38 436 | 10 582 181 | 32 962 38 617 | 29 874 14 600 |
| DIV OF FIN AND ADMIN | 151 | 40 030 | 300 | 120 | 101 | 123 | 14 000 |
| GLOBAL PROGRAMMES | 68 246 | 106 936 | 175 182 | 88 521 | 15 269 | 103 790 | 71 393 |
| HEADQUARTERS | 00 240 | 100 330 | 113 102 | 00 321 | 15 209 | 103 / 30 | 1 393 |
| EXECUTIVE DIRECTION AND MANAGEMENT | 11 879 | 12 567 | 24 446 | 11 683 | 655 | 12 339 | 12 107 |
| DIV INT PROTECTION SERVICES | 10 707 | 12 567 | 24 446 22 147 | 11 883 | 19 | 12 339 | 12 107 |
| DIV INT PROTECTION SERVICES | 9 224 | 9 831 | 19 055 | 9 416 | 333 | 9 750 | 9 306 |
| DIV INFO SYSTEMS & TELECOMS | 17 762 | 17 987 | 35 749 | 16 834 | 1 035 | 17 869 | 17 880 |
| DEPARTMENT OF OPERATIONS | 32 350 | 31 105 | 63 455 | 30 569 | 79 | 30 648 | 32 807 |
| DIV HUMAN RESOURCES MANAGEMENT | 11 843 | 10 437 | 22 281 | 8 871 | 113 | 8 985 | 13 296 |
| DIV OF FIN AND ADMIN MANAGEMENT | 17 917 | 19 164 | 37 081 | 10 015 | 8 525 | 18 540 | 18 54 |
| GLOBAL SERVICE CENTRE | | 17 864 | 17 864 | 14 648 | 3 139 | 17 787 | 7 |
| STAFF COUNCIL | 398 | 542 | 940 | 541 | | 541 | 399 |
| HEADQUARTERS OVERALL | | | | (49) | 49 | | |
| HEADQUARTERS | 112 080 | 130 937 | 243 018 | 113 902 | 13 947 | 127 849 | 115 168 |
| OPERATIONAL RESERVE | 166 915 | 24 787 | 191 702 | | | | 191 702 |
| OTAL ANNUAL PROGRAMME BUDGET | 1 051 294 | 1 129 302 | 2 180 596 | 987 839 | 71 773 | 1 059 611 | 1 120 985 |

Schedule of Funds Available under Supplementary Programmes Fund as at 31 December 2008 (in thousands of United States Dollars)

| (In tho | usands of Unite | d States Dollars) | | | |
|---|-----------------------|------------------------------|-----------------------------|------------------|----------------|
| | | | Expenditure | | Schedule 4 |
| SUPPLEMENTARY PROGRAMMES FUND | Funds Available | Disbursements/ Deliveries | Unliquidated Obligations | Total | Balance |
| FIELD OPERATIONS | | | - | | |
| AFRICA | | | | | |
| | 4 000 | | | | 4.000 |
| AFRICA OVERALL AFRICA OVERALL | 1 393 1 393 | | | | 1 393 1 393 |
| WEST AFRICA | 1 333 | | | | 1 35 |
| COTE D'IVOIRE | 1 938 | 1 551 | 30 | 1 582 | 356 |
| LIBERIA | 3 090 | 2 800 | 59 | 2 860 | 23 |
| SENEGAL | 1 827 | 1 682 | 129 | 1 810 | 1 |
| SIERRA LEONE | 148 | 148 | | 148 | |
| WEST AFRICA | 7 003 | 6 182 | 218 | 6 400 | 60- |
| EAST AND HORN OF AFRICA | | | | | |
| DJIBOUTI | 987 | 599 | 361 | 961 | 2 |
| ETHIOPIA | 10 744 14 806 | 10 108 12 388 | 588 844 | 10 695 13 232 | 49 1 574 |
| KENYA SOMALIA | 14 808 | 12 300 | 2 413 | 13 232 | 98 |
| SUDAN | 84 668 | 67 646 | 3 147 | 70 793 | 13 87 |
| UGANDA | 18 803 | 16 199 | 639 | 16 838 | 1 96 |
| EAST AND HORN OF AFRICA | 145 056 | 118 590 | 7 991 | 126 581 | 18 47 |
| CENTRAL AFRICA AND GREAT LAKES | | | | | |
| BURUNDI | 4 718 | 3 332 | 1 386 | 4 718 | |
| CAMEROON | 442 | 442 | | 442 | |
| CENTRAL AFRICAN REPUBLIC | 2 974 | 1 857 | 127 | 1 983 | 99 |
| | 12 363 | 10 019 | 1 311 | 11 330 | 1 03 |
| THE REPUBLIC OF THE CONGO | 19 25 967 | 20,000 | 4 405 | 25 231 | 1 |
| DEMOCRATIC REP OF THE CONGO RWANDA | 25 967 170 | 20 806 125 | 4 425 46 | 25 231 | 73 |
| UNITED REPUBLIC OF TANZANIA | 19 899 | 13 248 | 1 461 | 14 709 | 5 19 |
| CENTRAL AFRICA AND GREAT LAKES | 66 553 | 49 829 | 8 755 | 58 584 | 7 969 |
| SOUTHERN AFRICA | | | | | |
| BOTSWANA | 574 | 574 | | 574 | |
| MALAWI | 68 | 34 | 34 | 68 | |
| MOZAMBIQUE | 576 | 551 | | 551 | 2 |
| SOUTH AFRICA | 3 178 | 3 147 | 8 | 3 155 | 2 |
| ZAMBIA ZIMBABWE | 1 005 279 | 784 245 | 61 31 | 844 276 | 16 |
| SOUTHERN AFRICA | 5 680 | 5 334 | 134 | 5 468 | 21 |
| AFRICA | 225 686 | 179 935 | 17 098 | 197 033 | 28 65 |
| MIDDLE EAST AND NORTH AFRICA | | | | | |
| MIDDLE EAST AND NORTH AFRICA OVERALL | 5 281 | | | | 5 28 |
| NORTH AFRICA | | | | | |
| NORTH AFRICA OVERALL | 2 039 | 1 334 | 40 | 1 374 | 66 |
| ALGERIA | 975 | 551 | 227 | 778 | 19 |
| LIBYAN ARAB JAMAHIRIYA | 194 | 177 | | 177 | 1 |
| MAURITANIA | 5 273 | 4 428 | 82 | 4 510 | 76 |
| MOROCCO TUNISIA | 384 214 | 265 | | 265 | 11 |
| WESTERN SAHARA (CONF. BUILDING MEASURES) | 4 209 | 156 2 768 | 24 | 156 2 792 | 5 1 41 |
| NORTH AFRICA | 13 287 | 9 679 | 373 | 10 052 | 3 23 |
| MIDDLE EAST | | | | | |
| MIDDLE EAST OVERALL | 3 860 | 1 395 | 2 124 | 3 519 | 34 |
| EGYPT | 2 294 | 2 004 | | 2 004 | 29 |
| IRAQ | 54 899 | 45 846 | 4 527 | 50 373 | 4 52 |
| JORDAN | 53 733 | 34 970 | 9 520 | 44 490 | 9 24 |
| LEBANON | 6 216 | 6 194 | | 6 194 | 2 |
| | 394 | 394 | | 394 | |
| | 116 408 | 97 207 | 9 812 | 107 019 | 9 38 |
| YEMEN MIDDLE EAST | 5 859 243 664 | 4 526 192 536 | 284 26 268 | 4 811 218 804 | 1 04 24 86 |
| MIDDLE EAST MIDDLE EAST AND NORTH AFRICA | 262 232 | 202 215 | 26 641 | 218 804 | 33 37 |

Schedule of Funds Available under Supplementary Programmes Fund as at 31 December 2008 (in thousands of United States Dollars)

| | I | | Expenditure | Γ | Schedule 4 |
|------------------------------------|--------------------|------------------------------|-----------------------------|---------|------------|
| SUPPLEMENTARY PROGRAMMES FUND | Funds Available | Disbursements/ Deliveries | Unliquidated Obligations | Total | Balance |
| ASIA AND THE PACIFIC | | | | | |
| SOUTH ASIA | | | | | |
| BANGLADESH | 206 | 128 | 78 | 206 | |
| NEPAL | 109 | 93 | 16 | 109 | |
| SRI LANKA | 576 | 392 | 131 | 523 | 5 |
| SOUTH ASIA | 891 | 613 | 225 | 837 | 5 |
| EAST ASIA AND THE PACIFIC | | | | | |
| CHINA | 3 400 | 3 366 | | 3 366 | 3 |
| MYANMAR | 7 772 | 6 722 | 9 | 6 730 | 1 04 |
| THAILAND | 49 | 49 | | 49 | |
| EAST ASIA AND THE PACIFIC | 11 221 | 10 137 | 9 | 10 145 | 1 07 |
| SOUTH-WEST ASIA | | | | | |
| ISLAMIC REPUBLIC OF IRAN | 707 | 703 | 3 | 705 | |
| PAKISTAN | 12 709 | 5 633 | 4 379 | 10 012 | 2 69 |
| SOUTH-WEST ASIA | 13 416 | 6 335 | 4 382 | 10 717 | 2 69 |
| ASIA AND THE PACIFIC | 25 528 | 17 085 | 4 615 | 21 700 | 3 82 |
| EUROPE | | | | | |
| EASTERN EUROPE | | | | | |
| ARMENIA | 939 | 939 | | 939 | |
| GEORGIA | 16 829 | 15 382 | 160 | 15 542 | 1 28 |
| RUSSIAN FEDERATION | 387 | 383 | 5 | 387 | |
| EASTERN EUROPE | 18 155 | 16 704 | 165 | 16 868 | 1 28 |
| CENTRAL EUROPE | | | | | |
| TURKEY | 2 105 | 2 105 | | 2 105 | |
| CENTRAL EUROPE | 2 105 | 2 105 | | 2 105 | |
| EUROPE | 20 260 | 18 809 | 165 | 18 973 | 1 28 |
| AMERICAS NORTHERN SOUTH AMERICA | | | | | |
| COLOMBIA | 18 274 | 16 239 | | 16 239 | 2 03 |
| NORTHERN SOUTH AMERICA | 18 274 | 16 239 | | 16 239 | 2 03 |
| SOUTHERN SOUTH AMERICA | 10 274 | 10 239 | | 10 239 | 2 03 |
| ARGENTINA REGIONAL OFFICE | 623 | 617 | 6 | 623 | |
| BRAZIL | 623 1 011 | 989 | 6 10 | 1 000 | 1 |
| SOUTHERN SOUTH AMERICA | 1 634 | 989 1 607 | 16 | 1 623 | 1 |
| AMERICAS | 19 908 | 17 846 | 16 | 17 862 | 2 04 |
| | 553 613 | 435 889 | 48 535 | 484 424 | 69 18 |
| GLOBAL PROGRAMMES | 555 615 | 403 009 | 40 333 | 404 424 | 0910 |
| DIV INT PROTECTION SERVICES | 1 853 | 1 845 | 8 | 1 853 | |
| DEPARTMENT OF OPERATIONS | 6 474 | 3 163 | ° 125 | 3 288 | 3 18 |
| GLOBAL PROGRAMMES | 8 327 | 5 008 | 123 | 5 141 | 3 18 |
| IEADQUARTERS | 0 327 | 5 008 | 133 | 5 141 | 3 10 |
| DEPARTMENT OF OPERATIONS | 3 454 | 3 224 | | 3 224 | 23 |
| DIV OF FIN AND ADMIN MANAGEMENT | 160 | 3 224 160 | | 160 | 20 |
| IEADQUARTERS | 3 614 | 3 384 | | 3 384 | 23 |
| TAL SUPPLEMENTARY PROGRAMMES FUND | 565 554 | 3 384 444 281 | 48 668 | 492 948 | 72 60 |

Status of Prior Years' Projects Obligations Liquidated/Outstanding as at 31 December 2008 (in thousands of United States Dollars)

| ANNUAL PROGRAMME FUND Unitquidated Obigations (1. January 2008) Payments during 2008 Cancellations during 2008 Unitquidated Obigations (2008) FELD OPERATIONS ACCOL 0.1 January 2008 31 December 200 WEST AFRICA WEST AFRICA OVERALL 573 569 15 COTE OVORE GUINEA 573 569 15 COTE OVORE GUINEA 140 2.875 166 UNERA AFRICA OVERAL 115 000 13 UNERA AFRICA GUINEA 144 2.875 166 UNERA AFRICA OTHER COUNTRES IN EAST HORN 77 2.75 166 EAST AND HORN OF AFRICA 778 571 660 EAST AND HORN OF AFRICA 774 7 7 UJANDA 2.77 1557 151 UGANDA 2.77 1559 71 UGANDA 2.77 1559 71 UGANDA 2.77 5591 2.46 2 CENTRAL AFRICA AND GREAT LAKES 216 2 2 2 COUNTRIES IN CENTRAL AFRICA 774 5 591 | (in thousands o | of United States D | ollars) | | Schedule 5 |
|--|--|--------------------|---------|-------|--------------|
| APPECA WEST AFRICA OVERALL 573 569 15 COTE D'VOIRE 394 328 36 GUINEA 176 186 36 GUINEA 176 186 36 UNRENA 3140 2.975 185 NIGERIA 48 43 1 SENEGAL 115 103 13 SENEGAL 573 5141 644 CAST AND HORN OF AFRICA 7 7 7 DIBOUTI UNITRES IN EAST HORN 7 7 7 DIBOUTI UNITRES IN EAST HORN 21 10 11 SUDAN 21 10 11 6 COUNTHES N CENTRAL AFRICA 219 < | ANNUAL PROGRAMME FUND | Obligations | | | Unliquidated |
| WEST AFRICA OVERALL 573 559 15 COTE DIVOIRE 384 328 386 GHANA 973 148 28 ORANA 973 148 28 GHANA 973 148 28 OBERIA 115 103 11 SIERRALEONE 573 5141 64 EAST AM DORN OF AFRICA 7 7 7 OTHER COUNTRESIN EAST HORN 7 7 7 DIBOUTI 23 215 36 ENTHOPIA 103 853 172 EAST AND HORN OF AFRICA 775 1857 918 SUDAUI 2753 160 775 6 UGANDA 2643 160 775 6 UGANDA 2643 160 775 6 UGANDA 2643 160 776 214 9 COUNTRUE N RENEARCA 710 193 13 15 6 UGANDA <td>FIELD OPERATIONS</td> <td></td> <td></td> <td>Ŭ</td> <td></td> | FIELD OPERATIONS | | | Ŭ | |
| WEST AFRICA OVERALL 573 569 15 COTE DIVORE 364 328 36 GHANA 173 148 26 GUINEA 876 668 268 LIBERIA 3100 2975 181 MERNEGAL 573 378 13 SIERRALEONE 5733 378 125 WEST AFRICA 5793 5141 649 COTHER COUNTRIES IN EAST HORN 7 7 7 DIBOUTI 251 35 172 ERTIFIEA 3 3 1 SUDAN 275 157 11 SUDAN 2543 1580 11 SUDAN 2543 168 216 2 CENTRALAFRICAN DERTEALARES 219 199 19 19 GUINRES IN CENTRAL AFRICA 219 199 19 10 BURUND 768 745 23 24 24 CAMERCON 52 <t< td=""><td>AFRICA</td><td></td><td></td><td></td><td></td></t<> | AFRICA | | | | |
| COTE DIVORE 364 328 36 GHANA 173 148 26 GUNRA 370 485 265 LIBERIA 310 275 165 NICERA 450 377 123 WERTARICONE 573 277 123 WERTARICONE 573 277 123 WERTARICONE 7 7 7 OLIBOUTI 251 215 36 ETHOPIA 1033 85 177 ETHOPIA 1033 85 177 ETHOPIA 1035 197 6 UGANDA 271 1860 777 UGANDA 197 860 777 UQANDA 273 246 9 COUNTRIES IN CENTRALAFRICA 219 199 19 SUDAN 276 23 4 9 COUNTRIES IN CENTRALAFRICA 219 199 19 EAST MOHORO OF AFRICA 774 | WEST AFRICA | | | | |
| GHANA 173 148 26 GUINEA 976 608 228 LIBERIA 3 140 2 775 165 NIGERIA 115 100 13 WESTARIDA 7 7 7 OTHER COUNTRIES IN EAST HORN 7 7 7 DIBOUTI 251 216 98 10 11 SUDAN 2775 1867 918 20 218 219 100 77 216 SUDAN OF AFRICA 219 100 71 2 | WEST AFRICA OVERALL | 573 | 559 | 15 | |
| GUINEA 876 008 288 LIBERIA 3140 2 975 165 NICERIA 448 43 1 SENEGAL 513 574 649 WEST ARKIA 6793 5741 649 EAST AND HORN OF AFRICA 5793 5141 649 EAST AND HORN OF AFRICA 7 7 7 DIFIGE TUUNTRIES IN EAST HORN 7 7 7 DIFIGE TUUNTRIES IN EAST HORN 21 10 11 SUMAILA 21 10 11 6 SUDAN 2643 1600 777 6 UGANDA 107 666 216 2 COUNTRIES IN CENTRAL AFRICA 7141 5 507 216 2 COUNTRIES IN CENTRAL AFRICA 219 199 19 9 COUNTRIES IN CENTRAL AFRICA 219 198 50 2464 9 COUNTRIES IN CENTRAL AFRICA 219 198 50 246 9 | COTE D'IVOIRE | 364 | 328 | 36 | |
| LIBERIA 3 140 2 875 165 NIGERIA 15 103 13 SIERRA LEONE 603 378 125 WEST AFRICA 5 783 5 141 648 OTHER COUNTRIES IN EAST HORN 7 7 7 DIREOUT 251 3 3 172 ERTITAEA 3 3 3 172 ENTREA 102 3 3 172 ENTREA 3 3 172 1857 198 SUDALIA 2715 1869 177 6 UGANDA 2443 1680 777 6 UGANDA 2443 1680 777 6 COUNTRIS IN CENTRAL AFRICA 219 199 19 9 BURUNDI 768 744 23 6 CAMEROON 52 52 6 6 CHATAL AFRICA NEPUBLIC 2480 189 5 647 GRIOTIC REP OF THE CONGO 27 23 4 | GHANA | 173 | 148 | 26 | |
| INCERIA 44 43 1 SIRRALEONE 603 378 125 WEST ARRICA 5793 5741 648 CAST AND HORN OF AFRICA 7 7 7 OTHER COUNTRIES IN EAST HORN 7 7 7 DIBOUT 251 36 772 ENTIFORA 103 83 172 KENYA 215 10 11 SUDAN 2443 100 11 SUDAN 2443 100 775 66 UGANDA 1107 668 216 2 CAMPRICA 7741 500 2446 9 CAMERON 248 260 240 240 CAMERON 248 260 240 240 240 CAMERON 248 28 260 240 240 CAMERON 248 28 260 240 240 CAMERON 248 28 260 < | GUINEA | 876 | 608 | 268 | |
| SERIEGAL 115 103 13 SIERRA LEONE 503 378 125 WEST AFRICA 5793 5 141 648 OTHER COUNTRIES IN EAST HORN 7 7 7 DIBOUTI 251 215 36 ETHOPIA 1033 869 172 KENYA 275 1 850 171 SUDAN 2 433 1 680 737 6 UGANDA 2 433 1 680 737 6 UGANDA 2 445 1 680 737 6 UGANDA 2 445 2 16 2 2 COUNTRIES IN CERRICA 7741 5 601 2 46 9 COUNTRIES IN CERRICA 219 199 19 9 10 BURINDI 768 745 23 24 7 CAMEROON 52 2 2 2 7 1 CENTRAL AFRICA NEPUBLIC 2 868 6 261 2 607 1 <t< td=""><td>LIBERIA</td><td>3 140</td><td>2 975</td><td>165</td><td></td></t<> | LIBERIA | 3 140 | 2 975 | 165 | |
| SIERRA LEONE 503 378 125 WEST ARD HORN OF AFRICA 5783 5141 648 ZAST AND HORN OF AFRICA 77 7 7 DIBOUTI 251 215 36 ERITREA 3 3 1 ERITREA 1033 899 172 KENVA 2775 1857 918 SUMALIA 21 10 11 SUDAN 2443 1600 757 LOND HOR OF AFRICA 7741 5501 2166 COUNTRIES IN CENTRAL AFRICA NERVISUIC 248 178 23 GRIGUAL AFRICA NREPUBLIC 248 186 50 CHARD AN REPUBLIC 248 188 50 CENTRAL AFRICA NREPUBLIC 248 188 50 CHARD AN REPUBLIC OF THE CONGO 223 4 4 DEMOCRATIC REP OF THE CONGO 223 4 4 DEMOCRATIC REP OF THE CONGO 230 347 133 GABON 139 | NIGERIA | 48 | 43 | 1 | 4 |
| WEST AFRICA 5 783 5 141 648 LAST AND HORN OF AFRICA 7 7 7 DIBCOUTI 251 215 36 ENTREA 3 3 3 ETHIOPIA 1033 859 172 KENYA 2 775 1 857 918 SOMALIA 2 140 100 76 UGANDA 2 643 1660 77 UGANDA 2 643 1660 77 COUNTRIES IN CENTRAL AFRICA 1107 866 216 COUNTRIES IN CENTRAL AFRICA 219 199 19 BURLINDIN 741 5 501 2 146 9 COUNTRIES IN CENTRAL AFRICA 219 19 19 16 OCRITAL AFRICA AND GREAT LAKES 2 2 207 2 23 CAMERODIN 3 3 13 13 183 2 267 CENTRAL AFRICA NDEPUBLIC 7 49 30 3 16 16 | SENEGAL | 115 | 103 | 13 | |
| EAST AND HORN OF AFRICA 7 7 7 7 OTHER COUNTRIES IN EAST HORN 7 215 36 7 DIBOUTI 251 215 36 7 ENTREA 3 3 3 7 ETHIOPIA 1033 869 172 KENYA 2775 1857 918 SOMALIA 21 10 11 SUDAN 2543 1660 767 UGANDA 107 866 216 2 COUNTRIES IN CENTRAL AFRICA 2146 9 9 9 BURUNDI 789 745 23 0 CAMEROON 52 52 0 0 CHARAL AFRICA AND GREAT LAKES 2189 109 19 BURUNDI 789 745 23 0 CAMEROON 2868 6261 2607 141 THE REPUBLIC OF THE CONGO 27 23 4 DEMOCATIC REP OF THE CONGO 2864< | SIERRA LEONE | 503 | 378 | 125 | |
| OTHER COUNTRIES IN EAST HORN 7 7 DIBOUTI 251 215 36 ENTREA 3 3 7 EFHIOPIA 1033 869 172 KENVA 2775 1857 918 SOMALIA 214 107 966 216 UGANDA 2434 1660 767 66 UGANDA 2434 1660 767 66 COUNTRIES IN CENTRAL AFRICA 1107 966 216 2 CAMERCON 53 50 60 2 60 CAMERCON 54 50 60 60 7 43 CAMERCON 54 80 160 7 43 60 CENTRAL AFRICA NEPUBLIC 54 160 7 43 16 16 CHAMEA LARKCA 183 137 1 1 16 16 16 16 16 16 16 16 16 16 16< | WEST AFRICA | 5 793 | 5 141 | 648 | 4 |
| OTHER COUNTRIES IN EAST HORN 7 7 DIBOUTI 251 215 36 ENTREA 3 3 7 EFHIOPIA 1033 869 172 KENVA 2775 1857 918 SOMALIA 214 107 966 216 UGANDA 2434 1660 767 66 UGANDA 2434 1660 767 66 COUNTRIES IN CENTRAL AFRICA 1107 966 216 2 CAMERCON 53 50 60 2 60 CAMERCON 54 50 60 60 7 43 CAMERCON 54 80 160 7 43 60 CENTRAL AFRICA NEPUBLIC 54 160 7 43 16 16 CHAMEA LARKCA 183 137 1 1 16 16 16 16 16 16 16 16 16 16 16< | EAST AND HORN OF AFRICA | | | | |
| ERITREA 3 3 3 EFHIOPIA 1033 355 772 KENVA 2775 11857 918 SOMALIA 271 10 11 SUDAN 2543 1660 787 6 UGANDA 2543 1660 787 6 CAST AND HORN OF AFRICA 7741 5501 2146 9 CENTRAL AFRICA AND GREAT LAKES 19 919 19 9 17 BURUNDI 768 745 23 6 6 CHAD 52 52 52 5 6 CHAD 8688 6.281 2.607 7 THE REPUBLIC OF THE CONGO 33 16 16 DEMOCRATIC REP OF THE CONGO 338 137 1 RWANDA 33 16 16 UNTER EPUBLIC OF THAZANIA 1487 847 641 CENTRAL AFRICA AND GREAT LAKES 12.369 8.825 3.544 SOUTHERN AF | | 7 | | 7 | |
| ETHIOPIA 1 033 859 172 KENVA 2775 1 857 918 SUDALIA 21 10 11 SUDAN 2243 1 60 11 SUDAN 2543 1 860 276 2 CANDA DHORN OF AFRICA 7741 5 501 216 2 COUNTRIES IN CENTRAL AFRICA 778 745 23 2 COUNTRIES IN CENTRAL AFRICA 219 190 19 10 COUNTRIES IN CENTRAL AFRICA NO GREAT LAKES 23 24 10 2 COUNTRIES IN CENTRAL AFRICA NO GREAT LAKES 23 24 10 2 2 2 2 2 2 2 2 2 2 2 2 2 2 3 3 16 16 10 3 3 16 16 10 3 3 16 16 10 3 3 16 16 10 10 10 10 10 10 <t< td=""><td>DJIBOUTI</td><td>251</td><td>215</td><td>36</td><td></td></t<> | DJIBOUTI | 251 | 215 | 36 | |
| KENVA. 2.775 1.857 918 SOMALIA 21 10 111 SUDAN 2.543 1.660 787 6 UGANDA 2.543 1.600 787 6 CENTRAL AFRICA MO OF AFRICA 7741 5.501 2.146 9 CENTRAL AFRICA MO GRAT LAKES 19 199 19 9 BURUNDI 768 745 2.3 6 CAMEROON 52 52 52 5 CENTRAL AFRICA NEPUBLIC 2.48 198 50 4 DEMOCRATIC REP OF THE CONGO 2.503 3.47 183 6 GABON 138 137 1 6 16 16 UNTER EPUBLIC OF THE CONGO 530 3.47 183 6 6 16 16 16 16 16 16 16 16 16 16 16 16 16 19 16 16 16 17 18 16 16 <td>ERITREA</td> <td>3</td> <td>3</td> <td></td> <td></td> | ERITREA | 3 | 3 | | |
| KENVA. 2.775 1.857 918 SOMALIA 21 10 111 SUDAN 2.543 1.660 787 6 UGANDA 2.543 1.600 787 6 CENTRAL AFRICA MO OF AFRICA 7741 5.501 2.146 9 CENTRAL AFRICA MO GRAT LAKES 19 199 19 9 BURUNDI 768 745 2.3 6 CAMEROON 52 52 52 5 CENTRAL AFRICA NEPUBLIC 2.48 198 50 4 DEMOCRATIC REP OF THE CONGO 2.503 3.47 183 6 GABON 138 137 1 6 16 16 UNTER EPUBLIC OF THE CONGO 530 3.47 183 6 6 16 16 16 16 16 16 16 16 16 16 16 16 16 19 16 16 16 17 18 16 16 <td>ETHIOPIA</td> <td>1 033</td> <td>859</td> <td>172</td> <td>3</td> | ETHIOPIA | 1 033 | 859 | 172 | 3 |
| SOMALIA 21 10 11 SUDAN 2543 1600 777 6 UGANDA 1107 866 216 2 CENTRAL AFRICA AND GREAT LAKES 7741 5501 2146 9 COUNTRIES IN CENTRAL AFRICA 778 745 23 6 COUNTRIES IN CENTRAL AFRICA 788 745 23 6 CAMEROON 52 52 2 6 CHAR ARICAN REPUBLIC 248 188 50 6 CHAR ON 33 16 16 6 THE REPUBLIC OF THE CONGO 33 16 16 UNITED REPUBLIC OF TANZANIA 1487 847 641 CENTRAL AFRICA AND GREAT LAKES 12369 8 825 3544 SOUTHERN AFRICA 7 40 30 7 RWANDA 160 73 87 85 SOUTHERN AFRICA OVERALL 7 23 44 7 SOUTHERN AFRICA 24 27 | | | | 918 | |
| UGANDA 1107 866 216 2 EAST AND HORN OF AFRICA 7741 5501 2146 9 COUNTRAL AFRICA AND GREAT LAKES 219 199 19 CUNITRIES IN CENTRAL AFRICA 219 199 19 BURLINDI 768 745 23 CAMERON 52 52 52 CENTRAL AFRICAN REPUBLIC 248 198 50 CHAD 8868 6281 2.607 THE REPUBLIC OF THE CONGO 27 2.3 4 DEMOCRATIC REP OF THE CONGO 33 16 16 UNITED REPUBLIC OF TANZANIA 138 137 1 RWANDA 33 16 16 16 UNITED REPUBLIC OF TANZANIA 1487 847 641 CENTRAL AFRICA AND GREAT LAKES 12369 8625 3544 SOUTHERN AFRICA 79 49 30 ANGOLA 100 73 87 BOTSWANA 49 21 28 <td>SOMALIA</td> <td>21</td> <td>10</td> <td>11</td> <td></td> | SOMALIA | 21 | 10 | 11 | |
| EAST AND HORN OF AFRICA 7741 5 501 2 146 9 CENTRAL AFRICA ND GREAT LAKES 219 199 19 19 BURUNDI CAMERON 768 745 23 23 24 CAMERON 248 198 50 260 270 280 260 | SUDAN | 2 543 | 1 690 | 787 | 65 |
| CENTRAL AFRICA AND GREAT LAKES 219 199 19 COUNTRIES IN CENTRAL AFRICA 768 745 23 CAMEROON 52 52 3 CAMEROON 888 6261 2607 CHTRAL AFRICAN REPUBLIC 248 188 50 CHAD 888 6261 2607 THE REPUBLIC OF THE CONGO 27 23 4 DEMOCRATIC REP OF THE CONGO 530 347 183 GABON 138 137 1 RWANDA 33 16 16 UNITED REPUBLIC OF TANZANIA 147 847 641 CENTRAL AFRICA AND GREAT LAKES 12 369 8 625 3 544 SOUTHERN AFRICA 79 49 30 ANGOLA 160 73 87 BOTSWANA 49 21 28 MALAWI 50 27 23 MOZAMBIQUE 4 7 24 NAMIBIA 28 62 222 < | UGANDA | 1 107 | 866 | 216 | 26 |
| COUNTRIES IN CENTRAL AFRICA 219 198 199 BURUNDI 768 745 23 CAMEROON 52 52 3 CENTRAL AFRICAN REPUBLIC 248 198 60 CHAD 248 198 62 CHAD 248 198 62 CHAD 23 4 DEMOCRATIC REP OF THE CONGO 53 347 183 GABON 138 137 1 RWANDA 33 16 16 UNITED REPUBLIC OF TANZANIA 1487 847 641 CENTRAL AFRICA AND GREAT LAKES 12 39 8 825 3 544 SOUTHERN AFRICA 79 49 30 SOUTHARN AFRICA 20 8 22 34 MALAWI 50 27 23 MOZAMBIQUE 4 7 24 NAMIBIA 22 28 5 SOUTH AFRICA 70 270 45 SOUTHARICA 73 <td>EAST AND HORN OF AFRICA</td> <td>7 741</td> <td>5 501</td> <td>2 146</td> <td>94</td> | EAST AND HORN OF AFRICA | 7 741 | 5 501 | 2 146 | 94 |
| BURUNDI 768 745 23 CAMEROON 52 52 2 CENTRAL AFRICAN REPUBLIC 248 198 50 CHAD 8 868 6 261 2 607 THE REPUBLIC OF THE CONGO 277 23 4 DEMOCRATIC REP OF THE CONGO 530 347 183 GABON 138 1377 1 RWANDA 33 16 16 UNITED REPUBLIC OF TANZANIA 1487 847 SOUTHERN AFRICA AND GREAT LAKES 12 369 8 825 3 544 SOUTHERN AFRICA OVERALL 79 49 30 ANGOLA 160 73 87 BOTSWANA 49 21 28 MALAWI 50 27 23 MOZAMBIQUE 4 7 244 7 ZAMBIA 284 62 222 7 SOUTHARN AFRICA 730 270 456 75 SOUTHAFRN AFRICA 730 270 | CENTRAL AFRICA AND GREAT LAKES | | | | |
| CAMEROON 52 52 CENTRAL AFRICAN REPUBLIC 248 198 50 CHAD 8868 6.261 2.607 THE REPUBLIC OF THE CONGO 27 23 4 DEMOCRATIC REP OF THE CONGO 530 347 183 GABON 138 137 1 RWANDA 33 16 16 UNITED REPUBLIC OF TANZANIA 1467 847 641 CENTRAL AFRICA AND GREAT LAKES 1269 8 825 3 544 SOUTHERN AFRICA OVERALL 79 49 30 ANGOLA 160 73 87 BOTSWANA 49 221 28 MALAWI 32 28 5 SOUTH AFRICA 20 14 7 ZAMBIQUE 22 3 55 SOUTH AFRICA 20 14 7 ZIMBABWE 52 (3) 55 SOUTH AFRICA 730 270 456 ACCCA | | 219 | 199 | 19 | |
| CENTRAL AFRICAN REPUBLIC 248 198 50 CHAD 868 6 261 2 607 THE REPUBLIC OF THE CONGO 27 23 4 DEMOCRATIC REP OF THE CONGO 530 347 183 GABON 138 137 1 RWANDA 33 16 16 UNITED REPUBLIC OF TANZANIA 1487 847 641 CENTRAL AFRICA AND GREAT LAKES 12 369 8 625 3 544 SOUTHERN AFRICA 79 49 30 ANGOLA 160 73 87 BOTSWANA 49 21 28 MALAWI 50 27 23 MAZAWI 32 28 5 SOUTHERN AFRICA 20 144 7 ZAMBIA 284 62 222 ZIMBABAWE 52 (3) 55 SOUTHERN AFRICA 26 33 10 MOZCAMBIQUE 4 7 2466 AFR | BURUNDI | 768 | 745 | 23 | |
| CHAD 8 868 6.261 2.607 THE REPUBLIC OF THE CONGO 27 23 4 DEMOCRATIC REP OF THE CONGO 330 347 183 GABON 138 137 1 RWANDA 138 137 1 UNITED REPUBLIC OF TANZANIA 1.487 847 641 CENTRAL AFRICA AND GREAT LAKES 12 369 8 225 3 544 SOUTHERN AFRICA AND GREAT LAKES 12 369 8 225 3 544 SOUTHERN AFRICA AND GREAT LAKES 12 369 8 22 3 54 MALAWI 79 49 30 ANGOLA 160 73 87 BOTSWANA 49 21 28 MALAWI 50 27 23 MAZAMBIA 284 62 222 ZIMBAR 284 62 222 ZIMBABWE 52 2(3) 55 SOUTH AFRICA 730 270 456 MOZAMBIQUE 74 54 20 </td <td>CAMEROON</td> <td>52</td> <td>52</td> <td></td> <td></td> | CAMEROON | 52 | 52 | | |
| THE REPUBLIC OF THE CONGO 27 23 4 DEMOCRATIC REP OF THE CONGO 530 347 183 GABON 138 137 1 RWANDA 33 16 16 UNITED REPUBLIC OF TANZANIA 1487 641 CENTRAL AFRICA AND GREAT LAKES 12 369 8 22 3 544 SOUTHERN AFRICA 79 49 30 SOUTHERN AFRICA 79 49 30 SOUTHERN AFRICA 79 49 30 MOCLA 160 73 87 BOTSWANA 49 21 28 MALAWI 50 27 23 MOZAMBIQUE 4 7 28 NAMIBIA 32 28 5 SOUTHERN AFRICA 20 14 7 ZIMBARWE 52 (3) 55 SOUTH AFRICA 730 270 456 ALGERIA 608 562 45 MODLE EAST AND NORTH AFRICA | CENTRAL AFRICAN REPUBLIC | 248 | 198 | 50 | |
| DEMOCRATIC REP OF THE CONGO 530 347 183 GABON 138 137 1 RWANDA 138 137 1 RWANDA 1487 641 641 CENTRAL AFRICA AND GREAT LAKES 12 369 8 825 3 544 SOUTHERN AFRICA OVERALL 79 49 30 ANGOLA 160 73 87 BOTSWANA 49 21 28 MALAWI 50 27 23 MOZAMBIQUE 4 | CHAD | 8 868 | 6 261 | 2 607 | |
| GABON 138 137 1 RWANDA 33 16 16 UNITED REPUBLIC OF TANZANIA 1487 847 641 CENTRAL AFRICA AND GREAT LAKES 12369 8825 3544 SOUTHERN AFRICA 79 49 30 SOUTHERN AFRICA 79 49 30 BOTSWANA 469 21 28 MALAWI 50 27 23 MOZAMBIQUE 4 NAMIBIA 32 28 5 SOUTH AFRICA 20 14 7 ZAMBIQUE 4 NAMIBIA 32 28 5 SOUTH AFRICA 20 14 7 ZAMBIA 284 62 222 ZIMBABWE 23 20 45 AURTICA 70 456 ALGERIA 608 562 45 MORTH AFRICA 732 655 77 | THE REPUBLIC OF THE CONGO | 27 | 23 | 4 | |
| RWANDA 33 16 16 UNITED REPUBLIC OF TANZANIA 1.487 847 641 CENTRAL AFRICA AND GREAT LAKES 12.369 8.25 3.544 SOUTHERN AFRICA OVERALL 79 49 30 ANGOLA 160 73 87 BOTSWANA 49 21 28 MALAWI 50 27 23 MOZAMBIQUE 4 7 23 MOZAMBIQUE 4 7 23 SOUTHERN AFRICA 20 14 7 ZAMBIA 264 62 222 ZIMBABWE 52 (3) 55 SOUTHERN AFRICA 26 319.738 6.793 AFRICA 26 33 19.738 6.793 AGRICA 730 270 456 - ALGERIA 608 562 45 - MAURITANIA 34 36 (1) - MORTH AFRICA 732 655 | DEMOCRATIC REP OF THE CONGO | 530 | 347 | 183 | |
| UNITED REPUBLIC OF TANZANIA 1 487 847 641 CENTRAL AFRICA AND GREAT LAKES 12 369 8 825 3 544 SOUTHERN AFRICA SOUTHERN AFRICA OVERALL 79 49 30 ANGOLA 160 73 87 BOTSWANA 49 21 28 MALAWI 50 27 23 MOZAMBIQUE 4 NAMIBIA 32 28 5 SOUTH AFRICA 20 14 7 ZAMBIA 284 62 222 ZIMBABWE 55 30 55 SOUTH AFRICA 730 270 486 ARRICA 730 270 486 ARRICA 608 562 45 MUDILE EAST AND NORTH AFRICA 74 54 20 ALGERIA 608 562 45 MAURITANIA 34 36 (11) MORTH AFRICA 732 655 77 TUNISIA | | 138 | 137 | 1 | |
| CENTRAL AFRICA AND GREAT LAKES 12 369 8 825 3 544 SOUTHERN AFRICA SOUTHERN AFRICA OVERALL 79 49 30 ANGOLA BOTSWANA 160 73 87 BOTSWANA 49 21 28 MALAWI 50 27 23 MOZAMBIQUE 4 7 7 NAMIBIA 32 28 5 SOUTH FRICA 20 14 7 ZAMBIA 284 62 222 ZIMBABWE 52 (3) 55 SOUTHERN AFRICA 730 270 456 ALGERIA 608 562 45 MIDDLE EAST AND NORTH AFRICA 730 270 456 MAURITANIA 34 36 (1) MACERIA 608 562 45 MAURITANIA 34 36 (1) MORCOCO 74 54 20 TUNISIA 6 4 3 (11) NORTH | RWANDA | 33 | 16 | 16 | |
| SOUTHERN AFRICA 79 49 30 SOUTHERN AFRICA OVERALL 79 49 30 ANGOLA 160 73 87 BOTSWANA 49 21 28 MALAWI 50 27 23 MOZAMBIQUE 4 2 3 NAMIBIA 32 28 5 SOUTH AFRICA 20 14 7 ZAMBIA 284 62 222 ZIMBABWE 52 (3) 55 SOUTHERN AFRICA 730 270 456 AFRICA 26 633 19 738 6 793 10 MIDDLE EAST AND NORTH AFRICA 730 270 456 10 MORROCCO 74 54 20 10 11 NORTH AFRICA 732 655 77 11 11 NORTH AFRICA 732 655 77 11 11 NORTH AFRICA 732 655 77 11 < | UNITED REPUBLIC OF TANZANIA | 1 487 | 847 | 641 | |
| SOUTHERN AFRIČA OVERALL 79 49 30 ANGOLA 160 73 87 BOTSWANA 49 21 28 MALAWI 50 27 23 MOZAMBIQUE 4 | CENTRAL AFRICA AND GREAT LAKES | 12 369 | 8 825 | 3 544 | |
| ANGOLA 160 73 87 BOTSWANA 44 21 28 MALAWI 50 277 23 MOZAMBIQUE 4 | SOUTHERN AFRICA | | | | |
| BOTSWANA 49 21 28 MALAWI 50 27 23 MOZAMBIQUE 4 | SOUTHERN AFRICA OVERALL | 79 | 49 | 30 | |
| MALAWI 50 27 23 MOZAMBIQUE 4 | ANGOLA | 160 | 73 | 87 | |
| MOZAMBIQUE 4 4 NAMIBIA 32 28 5 SOUTH AFRICA 20 114 7 ZAMBIA 284 62 222 ZIMBABWE 52 (3) 55 SOUTHERN AFRICA 730 270 456 AFRICA 730 270 456 ALGERIA 608 562 45 ALGERIA 608 562 45 MAURITANIA 34 36 (1) MOROCCO 74 54 20 TUNISIA 65 77 11 NORTH AFRICA 732 655 77 MUESTERN SAHARA (CONF. BUILDING MEASURES) 11 11 11 NORTH AFRICA 63 56 6 IRAQ 63 56 6 IRAQ 63 50 6 IRAQ 63 56 6 ISRAEL 6 2 4 JORDAN <td>BOTSWANA</td> <td>49</td> <td>21</td> <td>28</td> <td></td> | BOTSWANA | 49 | 21 | 28 | |
| NAMIBIA 32 28 5 SOUTH AFRICA 20 14 7 ZAMBIA 284 662 222 ZIMBABWE 52 (3) 55 SOUTHERN AFRICA 730 270 456 AFRICA 26 633 19 738 6 793 10 MIDDLE EAST AND NORTH AFRICA 608 562 45 MAURITANIA 344 36 (1) MOROCCO 74 54 20 TUNISIA 6 4 3 WESTERN SAHARA (CONF, BUILDING MEASURES) 11 11 NORTH AFRICA 732 655 77 MIDDLE EAST 50 50 6 GUYPT 50 50 6 IRAQ 63 56 6 ISRAEL 6 2 4 JORDAN 334 185 149 LEBANON 222 202 19 SAUDI ARABIA 16 16 | MALAWI | 50 | 27 | 23 | |
| SOUTH AFRICA 20 14 7 ZAMBIA 284 62 222 ZIMBABWE 52 (3) 55 SOUTHERN AFRICA 730 270 456 AFRICA 266 33 19 738 6 793 10 MIDDLE EAST AND NORTH AFRICA 26 633 19 738 6 793 10 MIDDLE EAST AND NORTH AFRICA 26 633 19 738 6 733 10 MIDDLE EAST AND NORTH AFRICA 6 4 36 (1) 10 11 10 11 14 7 10 14 7 10 11 | MOZAMBIQUE | 4 | | | 4 |
| ZAMBIA 284 62 222 ZIMBABWE 52 (3) 55 SOUTHERN AFRICA 730 270 456 AFRICA 26 633 19 738 6 793 10 MIDDLE EAST AND NORTH AFRICA 26 633 19 738 6 793 10 MIDDLE EAST AND NORTH AFRICA 608 562 45 456 MORTH AFRICA 608 562 45 454 20 456 MAURITANIA 34 36 (1) 454 20 456 456 MAURITANIA 34 36 (11) 454 20 456 MAURITANIA 34 36 (11) 454 20 456 WESTERN SAHARA (CONF. BUILDING MEASURES) 11 11 11 NORTH AFRICA 732 655 77 MIDDLE EAST 50 50 50 66 IRAQ 63 566 6 6 2 4 JORDAN | NAMIBIA | 32 | 28 | 5 | |
| ZIMBABWE 52 (3) 55 SOUTHERN AFRICA 730 270 456 AFRICA 26 633 19 738 6 793 100 MIDDLE EAST AND NORTH AFRICA 26 633 19 738 6 793 100 MIDDLE FAST AND NORTH AFRICA 608 562 45 MORTH AFRICA 608 562 45 ALGERIA 608 562 45 MURITANIA 34 36 (1) MOROCCO 74 54 20 TUNISIA 6 4 3 WESTERN SAHARA (CONF. BUILDING MEASURES) 11 11 NORTH AFRICA 732 655 77 MIDDLE EAST 50 50 6 IRAQ 63 56 6 IRAQ 63 56 6 JORDAN 334 185 149 LEBANON 222 202 19 SAUDI ARABIA 16 16 SYRIAN ARAB REPUBL | SOUTH AFRICA | 20 | 14 | 7 | |
| SOUTHERN AFRICA 730 270 456 AFRICA 26 633 19 738 6 793 10 MIDDLE EAST AND NORTH AFRICA NORTH AFRICA 26 633 19 738 6 793 10 MIDDLE EAST AND NORTH AFRICA ALGERIA 608 562 45 MAURITANIA 34 36 (1) MOROCCO 74 54 20 TUNISIA 6 4 3 WESTERN SAHARA (CONF. BUILDING MEASURES) 11 11 NORTH AFRICA 732 655 77 MIDDLE EAST EGYPT 50 50 50 IRAQ 63 56 6 JORDAN 334 185 149 LEBANON 222 202 19 SAUDI ARABIA 16 16 SYRIAN ARAB REPUBLIC 240 219 21 UNITED ARAB EMIRATES 28 18 10 YEMEN 315 271 44 | ZAMBIA | 284 | 62 | 222 | |
| AFRICA 26 633 19 738 6 793 10 MIDDLE EAST AND NORTH AFRICA NORTH AFRICA 608 562 45 ALGERIA 608 562 45 MAURITANIA 34 36 (1) MOROCCO 74 54 20 TUNISIA 6 4 3 WESTERN SAHARA (CONF. BUILDING MEASURES) 11 11 11 NORTH AFRICA 732 655 77 MIDDLE EAST 50 50 6 EGYPT 50 50 6 IRAQ 63 566 6 JORDAN 334 185 149 LEBANON 2222 202 19 SAUDI ARABIA 16 16 16 SYRIAN ARAB REPUBLIC 240 219 21 UNITED ARAB EMIRATES 28 18 10 YEMEN 315 271 44 | ZIMBABWE | 52 | (3) | 55 | |
| MIDDLE EAST AND NORTH AFRICA NORTH AFRICA 608 562 45 ALGERIA 608 562 45 MAURITANIA 34 36 (1) MOROCCO 74 54 20 TUNISIA 6 4 3 WESTERN SAHARA (CONF. BUILDING MEASURES) 11 11 NORTH AFRICA 732 655 77 MIDDLE EAST 50 50 6 EGYPT 50 50 6 ISRAEL 6 2 4 JORDAN 334 185 149 LEBANON 2222 202 19 SAUDI ARABIA 16 16 16 SYRIAN ARAB REPUBLIC 240 219 21 UNITED ARAB EMIRATES 28 18 10 YEMEN 315 271 44 | SOUTHERN AFRICA | 730 | 270 | 456 | 4 |
| NORTH AFRICA 608 562 45 ALGERIA 608 562 45 MAURITANIA 34 36 (1) MOROCCO 74 54 20 TUNISIA 6 4 3 WESTERN SAHARA (CONF. BUILDING MEASURES) 11 11 NORTH AFRICA 732 655 77 MIDDLE EAST 50 50 11 EGYPT 50 50 6 IRAQ 63 56 6 JORDAN 334 185 149 LEBANON 222 202 19 SAUDI ARABIA 16 16 16 SYRIAN ARAB REPUBLIC 240 219 21 UNITED ARAB EMIRATES 28 18 10 YEMEN 315 271 44 | AFRICA | 26 633 | 19 738 | 6 793 | 102 |
| ALGERIA 608 562 45 MAURITANIA 34 36 (1) MOROCCO 74 54 20 TUNISIA 6 4 3 WESTERN SAHARA (CONF. BUILDING MEASURES) 11 11 NORTH AFRICA 732 655 77 MIDDLE EAST 50 50 11 EGYPT 50 50 6 IRAQ 63 56 6 JORDAN 334 185 149 LEBANON 222 202 19 SAUDI ARABIA 16 16 16 SYRIAN ARAB REPUBLIC 240 219 21 UNITED ARAB EMIRATES 28 18 10 YEMEN 315 271 44 | MIDDLE EAST AND NORTH AFRICA | | | | |
| ALGERIA 608 562 45 MAURITANIA 34 36 (1) MOROCCO 74 54 20 TUNISIA 6 4 3 WESTERN SAHARA (CONF. BUILDING MEASURES) 11 11 NORTH AFRICA 732 655 77 MIDDLE EAST 50 50 11 EGYPT 50 50 6 IRAQ 63 56 6 JORDAN 334 185 149 LEBANON 222 202 19 SAUDI ARABIA 16 16 16 SYRIAN ARAB REPUBLIC 240 219 21 UNITED ARAB EMIRATES 28 18 10 YEMEN 315 271 44 | NORTH AFRICA | | | | |
| MOROCCO 74 54 20 TUNISIA 6 4 3 WESTERN SAHARA (CONF. BUILDING MEASURES) 11 11 11 NORTH AFRICA 732 655 77 MIDDLE EAST EGYPT 50 50 6 IRAQ 63 56 6 JORDAN 334 185 149 LEBANON 222 202 19 SAUDI ARABIA 16 16 16 SYRIAN ARAB REPUBLIC 240 219 21 UNITED ARAB EMIRATES 28 18 10 YEMEN 315 271 44 | | 608 | 562 | 45 | |
| MOROCCO 74 54 20 TUNISIA 6 4 3 WESTERN SAHARA (CONF. BUILDING MEASURES) 11 11 11 NORTH AFRICA 732 655 77 MIDDLE EAST EGYPT 50 50 6 IRAQ 63 56 6 JORDAN 334 185 149 LEBANON 222 202 19 SAUDI ARABIA 16 16 16 SYRIAN ARAB REPUBLIC 240 219 21 UNITED ARAB EMIRATES 28 18 10 YEMEN 315 271 44 | | | | | |
| TUNISIA 6 4 3 WESTERN SAHARA (CONF. BUILDING MEASURES) 11 11 NORTH AFRICA 732 655 77 MIDDLE EAST 50 50 65 EGYPT 50 63 56 6 ISRAEL 6 2 4 4 JORDAN 334 185 149 LEBANON 2222 202 19 SAUDI ARABIA 16 16 SYRIAN ARAB REPUBLIC 240 219 21 UNITED ARAB EMIRATES 28 18 10 YEMEN 315 271 44 | | | | | |
| NORTH AFRICA 732 655 77 MIDDLE EAST EGYPT 50 50 50 IRAQ 63 56 6 ISRAEL 6 2 4 JORDAN 334 185 149 LEBANON 222 202 19 SAUDI ARABIA 16 16 16 SYRIAN ARAB REPUBLIC 240 219 21 UNITED ARAB EMIRATES 28 18 10 YEMEN 315 271 44 MIDDLE EAST 1 274 1 005 269 | | | | | |
| NORTH AFRICA 732 655 77 MIDDLE EAST EGYPT 50 50 50 IRAQ 63 56 6 ISRAEL 6 2 4 JORDAN 334 185 149 LEBANON 222 202 19 SAUDI ARABIA 16 16 16 SYRIAN ARAB REPUBLIC 240 219 21 UNITED ARAB EMIRATES 28 18 10 YEMEN 315 271 44 MIDDLE EAST 1 274 1 005 269 | WESTERN SAHARA (CONF. BUILDING MEASURES) | 11 | | 11 | |
| EGYPT 50 50 IRAQ 63 56 6 ISRAEL 6 2 4 JORDAN 334 185 149 LEBANON 222 202 19 SAUDI ARABIA 16 16 SYRIAN ARAB REPUBLIC 240 219 21 UNITED ARAB EMIRATES 28 18 10 YEMEN 315 271 44 MIDDLE EAST 1 274 1 005 269 | | 732 | 655 | 77 | |
| EGYPT 50 50 IRAQ 63 56 6 ISRAEL 6 2 4 JORDAN 334 185 149 LEBANON 222 202 19 SAUDI ARABIA 16 16 SYRIAN ARAB REPUBLIC 240 219 21 UNITED ARAB EMIRATES 28 18 10 YEMEN 315 271 44 MIDDLE EAST 1 274 1 005 269 | | | | | |
| IRAQ 63 56 6 ISRAEL 6 2 4 JORDAN 334 185 149 LEBANON 222 202 19 SAUDI ARABIA 16 16 16 SYRIAN ARAB REPUBLIC 240 219 21 UNITED ARAB EMIRATES 28 18 10 YEMEN 315 271 44 | | 50 | 50 | | |
| ISRAEL 6 2 4 JORDAN 334 185 149 LEBANON 222 202 19 SAUDI ARABIA 16 16 SYRIAN ARAB REPUBLIC 240 219 21 UNITED ARAB EMIRATES 28 18 10 YEMEN 315 271 44 | | | | 6 | |
| JORDAN 334 185 149 LEBANON 222 202 19 SAUDI ARABIA 16 16 SYRIAN ARAB REPUBLIC 240 219 21 UNITED ARAB EMIRATES 28 18 10 YEMEN 315 271 44 MIDDLE EAST 1 274 1 005 269 | | | | | |
| LEBANON 222 202 19 SAUDI ARABIA 16 16 SYRIAN ARAB REPUBLIC 240 219 21 UNITED ARAB EMIRATES 28 18 10 YEMEN 315 271 44 MIDDLE EAST 1 274 1 005 269 | | | | | |
| SAUDI ARABIA 16 16 SYRIAN ARAB REPUBLIC 240 219 21 UNITED ARAB EMIRATES 28 18 10 YEMEN 315 271 44 MIDDLE EAST 1 274 1 005 269 | | | | | |
| SYRIAN ARAB REPUBLIC 240 219 21 UNITED ARAB EMIRATES 28 18 10 YEMEN 315 271 44 MIDDLE EAST 1 274 1 005 269 | | | 202 | | |
| UNITED ARAB EMIRATES 28 18 10 YEMEN 315 271 44 MIDDLE EAST 1 274 1 005 269 | | | 219 | | |
| YEMEN 315 271 44 MIDDLE EAST 1 274 1 005 269 | | | | | |
| MIDDLE EAST 1 274 1 005 269 | | | | | |
| | | | | | 1 |
| | MIDDLE EAST AND NORTH AFRICA | 2 006 | 1 660 | 346 | |

Status of Prior Years' Projects Obligations Liquidated/Outstanding as at 31 December 2008 (in thousands of United States Dollars)

| (in thousa | ands of United States D | ollars) | | Schedule 5 |
|---------------------------------|--|-------------------------|------------------------------|---|
| ANNUAL PROGRAMME FUND | Unliquidated Obligations 01 January 2008 | Payments during 2008 | Cancellations during 2008 | Unliquidated Obligations 31 December 2008 |
| ASIA AND THE PACIFIC | | | | |
| SOUTH ASIA | | | 50 | |
| BANGLADESH INDIA | 146 | 88 23 | 59 27 | |
| NEPAL | 50 438 | 423 | 15 | |
| SRI LANKA | 2 112 | 2 070 | 42 | |
| SOUTH ASIA | 2 746 | 2 603 | 143 | |
| EAST ASIA AND THE PACIFIC | | | | |
| AUSTRALIA | 23 | 23 | 1 | |
| CAMBODIA | | (1) | 1 | |
| CHINA | 151 | 127 | 23 | |
| INDONESIA | 69 | 66 | 3 | |
| JAPAN | 15 | 15 | | |
| MALAYSIA | 97 | 24 | 73 | |
| PAPUA NEW GUINEA PHILIPPINES | 7 | 7 | 4 | |
| REPUBLIC OF KOREA | 6 4 | 4 | 1 | |
| MYANMAR | 603 | 586 | 17 | |
| THAILAND | 559 | 541 | 18 | |
| TIMOR LESTE | 64 | 37 | 27 | |
| VIET NAM | 18 | 18 | | |
| EAST ASIA AND THE PACIFIC | 1 615 | 1 450 | 165 | |
| SOUTH-WEST ASIA | | | | |
| SOUTH-WEST ASIA OVERALL | 168 | 168 | | |
| AFGHANISTAN | 2 451 | 2 195 | 256 | |
| ISLAMIC REPUBLIC OF IRAN | 253 | 148 | 104 | |
| PAKISTAN | 475 | 274 | 201 | |
| SOUTH-WEST ASIA | 3 348 | 2 786 | 562 | |
| CENTRAL ASIA | | | | |
| CENTRAL ASIA OVERALL | 21 | 12 | 9 | |
| KAZAKHSTAN | 48 | 1 | 47 | |
| TAJIKISTAN TURKMENISTAN | 14 | 6 | 8 | |
| CENTRAL ASIA | 84 | 2 21 | 63 | |
| ASIA AND THE PACIFIC | 7 793 | 6 860 | 933 | |
| EUROPE | | 0.000 | | |
| EASTERN EUROPE | | | | |
| EASTERN EUROPE OVERALL | 1 | (2) | 3 | |
| ARMENIA | 8 | 8 | | |
| AZERBAIJAN | 1 | | 1 | |
| BELARUS | 283 | | 283 | |
| GEORGIA | 202 | 202 | | |
| REPUBLIC OF MOLDOVA | 20 | 20 | | |
| RUSSIAN FEDERATION | (6) | (1) | (4) | |
| | 19 527 | 13 240 | 6 288 | |
| EASTERN EUROPE | 527 | 240 | 200 | |
| OTHER COUNTRIES IN CENT EUROPE | 30 | 12 | 18 | |
| HUNGARY | 135 | 12 | 118 | |
| POLAND | 135 | 6 | 7 | |
| ROMANIA | 41 | 41 | · · · | |
| SLOVAK REPUBLIC | 19 | 5 | 14 | |
| SLOVENIA | 3 | | 3 | |
| TURKEY | 55 | 51 | 4 | |
| CENTRAL EUROPE | 295 | 132 | 163 | |
| WESTERN EUROPE | | | | |
| BELGIUM | 20 | 15 | 5 | |
| FRANCE | 21 | 20 | 2 | |
| GREECE IRELAND | 60 5 | 58 5 | 2 | |
| ITALY | 5 250 | 5 179 | 71 | |
| PORTUGAL | 17 | 179 | | |
| SPAIN | 36 | 30 | 6 | |
| SWEDEN | 2 | 2 | 0 | |
| SWITZERLAND | 46 | 46 | | |
| UNITED KINGDOM | 15 | (1) | 15 | |
| WESTERN EUROPE | 472 | 371 | 101 | |
| × | | | | |

Status of Prior Years' Projects Obligations Liquidated/Outstanding as at 31 December 2008 (in thousands of United States Dollars)

| | of United States L | | | Schedule 5 |
|---|--|-------------------------|------------------------------|---|
| ANNUAL PROGRAMME FUND | Unliquidated Obligations 01 January 2008 | Payments during 2008 | Cancellations during 2008 | Unliquidated Obligations 31 December 2008 |
| SOUTH EASTERN EUROPE | | | | |
| ALBANIA | 26 | 26 | | |
| BOSNIA AND HERZEGOVINA | 106 | 99 | 8 | |
| CROATIA | 5 | | 5 | |
| MONTENEGRO | 150 | 126 | 23 | |
| SERBIA | 1 527 | 1 470 | 58 | |
| THE FORMER YUGOSLAV REPUBLIC OF MACEDONIA | 129 | 119 | 9 | |
| SOUTH EASTERN EUROPE | 1 944 | 1 841 | 103 | |
| EUROPE | 3 239 | 2 584 | 655 | |
| AMERICAS | | | | |
| NORTHERN SOUTH AMERICA | | | | |
| ECUADOR | 69 | 73 | (4) | |
| COLOMBIA | 163 | 151 | 12 | |
| PANAMA | | (1) | 1 | |
| NORTHERN SOUTH AMERICA | 232 | 224 | 9 | |
| SOUTHERN SOUTH AMERICA | | | | |
| ARGENTINA REGIONAL OFFICE | 114 | 90 | 24 | |
| BRAZIL | 9 | | 9 | |
| SOUTHERN SOUTH AMERICA | 123 | 90 | 33 | |
| NORTH AMERICA AND CARIBBEAN | | | | |
| CANADA | 7 | 6 | 1 | |
| NORTH AMERICA AND CARIBBEAN | 7 | 6 | 1 | |
| AMERICAS | 362 | 320 | 42 | |
| FIELD OPERATIONS | 40 032 | 31 162 | 8 769 | 102 |
| GLOBAL PROGRAMMES | | | | |
| EXECUTIVE DIRECTION AND MANAGEMENT | 164 | 147 | 16 | |
| DIV INT PROTECTION SERVICES | 618 | 519 | 99 | |
| DIV EXTERNAL RELATIONS | 1 193 | 924 | 269 | |
| DIV INFO SYSTEMS & TELECOMS | 3 305 | 3 078 | 227 | |
| DEPARTMENT OF OPERATIONS | 13 790 | 13 129 | 661 | |
| | 763 15 | 631 | 132 15 | |
| DIV OF FIN AND ADMIN GLOBAL PROGRAMMES | 19 847 | 18 429 | 1 418 | |
| | 19 047 | 10 429 | 1 410 | |
| HEADQUARTERS EXECUTIVE DIRECTION AND MANAGEMENT | 004 | 0.47 | | |
| | 261 | 247 | 14 | |
| DIV INT PROTECTION SERVICES DIV EXTERNAL RELATIONS | 22 | 15 166 | 7 90 | |
| DIV INFO SYSTEMS & TELECOMS | 1 655 | 1 266 | 389 | |
| DEPARTMENT OF OPERATIONS | 43 | 35 | 369 | |
| DIV HUMAN RESOURCES MANAGEMENT | 43 | 225 | ہ 197 | |
| DIV OF FIN AND ADMIN MANAGEMENT | 6 855 | 5 712 | 944 | 200 |
| GLOBAL SERVICE CENTRE | 1 636 | 1 525 | 944 111 | 200 |
| STAFF COUNCIL | 2 | 2 | | |
| HEADQUARTERS | 11 153 | 9 193 | 1 759 | 200 |
| TOTAL ANNUAL PROGRAMME FUND | 71 032 | 58 783 | 11 947 | 302 |

| | (11 1100 | sands of Unite | a States Dolla | ar 5 <i>)</i> | | | Annex to Stat | ement I |
|--|----------------------------------|-------------------------|-----------------------------|---------------------------------|--|----------------------|-----------------------------------|-------------------------|
| INUAL PROGRAMME FUND | Current Year Contributions | Miscellaneous Income | Current Year Expenditure | Adjustments to Prior Year | Cancellations Prior Year Obligations | Transfers to/from | Balance - Beginning of Year | Balanc End of Yea |
| FIELD OPERATIONS | | | | | | | | |
| AFRICA AFRICA OVERALL | 60 402 | | | | | (60 402) | (0) | |
| WEST AFRICA | 60 402 | | | | | (60 402) | (0) | |
| WEST AFRICA OVERALL | 9 649 | | 5 174 | 102 | 15 | 4 350 | | 8 9 |
| BENIN | | 3 | 1 529 | 0 | | 1 505 | 21 | |
| COTE D'IVOIRE | 2 090 | 47 | 6 794 | 24 | 36 | 4 611 | 5 | |
| GAMBIA | | | 75 | 1 | | 74 | (0) | |
| GHANA | 1 354 | 31 | 6 458 | 74 | 26 | 4 968 | 6 | |
| GUINEA | 1 150 | 210 | 7 870 | 49 | 268 | 6 176 | 20 | |
| LIBERIA MALI | 10 703 | 289 | 23 696 | 115 | 165 | 12 291 | 152 | |
| NIGERIA | 32 | | 76 3 230 | 72 | 1 | 76 3 147 | 17 | |
| SENEGAL | 297 | | 6 388 | (10) | 13 | 6 091 | 0 | |
| SIERRA LEONE | 1 660 | 552 | 6 472 | (30) | 125 | 4 165 | 1 | |
| TOGO | | | 379 | 2 | | 378 | | |
| WEST AFRICA | 26 934 | 1 131 | 68 141 | 399 | 648 | 47 833 | 222 | 9 |
| EAST AND HORN OF AFRICA | | | | | | | | |
| EAST & HORN OF AFRICA OVERALL | 19 738 | | | | | (19 738) | | |
| OTHER COUNTRIES IN EAST HORN | | | 345 | | 7 | 338 | | |
| DJIBOUTI | 24 | 2 | 3 485 | 9 | 36 | 3 376 | 27 | |
| ERITREA | 1 287 | 0 | 4 496 | 15 | 170 | 3 193 | (0) | |
| ETHIOPIA | 11 596 | 971 | 26 595 | 12 | 172 | 12 999 | 863 | |
| KENYA SOMALIA | 24 103 4 673 | 328 42 | 52 885 6 182 | 209 19 | 918 11 | 26 230 1 405 | 1 074 18 | |
| SUDAN | 15 695 | 42 805 | 19 203 | 483 | 787 | 1 377 | 16 | 1 |
| UGANDA | 19 167 | 169 | 19 992 | 303 | 216 | (492) | 783 | |
| EAST AND HORN OF AFRICA | 96 282 | 2 318 | 133 183 | 1 050 | 2 146 | 28 689 | 2 781 | |
| CENTRAL AFRICA AND GREAT LAKES | | | | | | | | |
| CENTRAL AFRICA & GREAT LAKES | 33 562 | | | | | (21 355) | | 12 |
| COUNTRIES IN CENTRAL AFRICA | 364 | | 8 954 | 8 | 19 | 8 385 | | |
| BURUNDI | 27 783 | 159 | 30 029 | 638 | 23 | 261 | 1 301 | |
| CAMEROON | 6 184 | 8 | 10 230 | 12 | | 4 024 | 12 | |
| CENTRAL AFRICAN REPUBLIC | 2 343 | (1) | 2 583 | (45) | 50 | 85 | 151 | |
| CHAD THE REPUBLIC OF THE CONGO | 77 982 1 414 | 367 130 | 81 884 | 1 030 68 | 2 607 4 | 269 3 940 | 89 | |
| DEMOCRATIC REP OF THE CONGO | 36 158 | 130 | 6 014 37 142 | 224 | 4 183 | 3 940 (764) | 457 1 318 | |
| GABON | 46 | 103 | 2 233 | 42 | 103 | (764) | 349 | |
| RWANDA | 2 478 | 53 | 8 608 | (25) | 16 | 5 888 | 222 | |
| UNITED REPUBLIC OF TANZANIA | 16 755 | 800 | 27 219 | (810) | 641 | 8 234 | 1 790 | |
| CENTRAL AFRICA AND GREAT LAKES | 205 068 | 1 700 | 214 896 | 1 141 | 3 544 | 10 781 | 5 689 | 13 |
| SOUTHERN AFRICA | | | | | | | | |
| SOUTHERN AFRICA OVERALL | 7 125 | | 2 406 | 10 | 30 | (4 004) | 365 | 1 |
| ANGOLA | 1 761 | 48 | 4 570 | 398 | 87 | 2 278 | 0 | |
| BOTSWANA | 186 | 5 | 2 253 | 93 | 28 | 1 772 | 170 | |
| MALAWI | 61 | | 2 173 | 0 | 23 | 2 081 | 16 | |
| MOZAMBIQUE NAMIBIA | 477 | 1 | 2 860 2 516 | 12 53 | 5 | 2 352 2 461 | 0 | |
| SOUTH AFRICA | 617 | (3) 5 | 6 883 | 96 | 7 | 6 162 | 0 | |
| ZAMBIA | 3 284 | 25 | 10 671 | 130 | 222 | 6 386 | 571 | |
| ZIMBABWE | 839 | | 2 428 | 7 | 55 | 1 528 | (0) | |
| SOUTHERN AFRICA | 14 350 | 81 | 36 760 | 799 | 456 | 21 015 | 1 123 | 1 |
| AFRICA | 403 036 | 5 231 | 452 980 | 3 389 | 6 793 | 47 917 | 9 814 | 23 |
| MIDDLE EAST AND NORTH AFRICA | | | | | | | | |
| MIDDLE EAST AND NORTH AFRICA | 511 | | | | | (511) | | |
| NORTH AFRICA | | | | | | | | 1 |
| NORTH AFRICA OVERALL | 2 204 | | | | | (2 204) | | |
| ALGERIA LIBYAN ARAB JAMAHIRIYA | 3 245 188 | | 7 408 1 712 | (42) | 45 | 3 448 | 519 0 | |
| MAURITANIA | 188 538 | 18 | 1 712 | 27 | (1) | 1 522 451 | 208 | 1 |
| MOROCCO | 385 | 10 | 1 355 | 3 | 20 | 835 | 200 | |
| TUNISIA | 200 | | 483 | 5 | 3 | 423 | 0 | 1 |
| WESTERN SAHARA (CONF. BUILDING MEASURES) | | | | | 11 | (14) | 4 | |
| NORTH AFRICA | 6 560 | 18 | 12 205 | (11) | 77 | 4 461 | 731 | |
| MIDDLE EAST | | | | | | | | |
| MIDDLE EAST OVERALL | 8 070 | | | | | (8 070) | 0 | 1 |
| EGYPT | 1 913 | 5 | 4 992 | 47 | 0 | 2 844 | 166 | 1 |
| | | 5 | 335 | (45) | 6 | 368 | 0 | |
| ISRAEL JORDAN | 194 | 2 | 1 753 1 067 | (3) (9) | 4 149 | 1 783 332 | 0 399 | 1 |
| LEBANON | 606 | 4 | 2 612 | (9) | 149 | 1 710 | 210 | |
| SAUDI ARABIA | | | 2 761 | | 16 | 2 746 | | 1 |
| SYRIAN ARAB REPUBLIC | 44 | 4 | 1 104 | 18 | 21 | 1 016 | 0 | 1 |
| UNITED ARAB EMIRATES | | | 2 133 | (1) | 10 | 2 124 | (0) | |
| YEMEN | 7 468 | 1 | 10 860 | 19 | 44 | 3 320 | 0 | |
| MIDDLE EAST | 18 296 | 21 | 27 616 | 87 | 269 | 8 173 | 775 | |
| MIDDLE EAST AND NORTH AFRICA | 25 366 | 39 | 39 821 | 76 | 346 | 12 123 | 1 506 | |
| ASIA AND THE PACIFIC | | | | | | | | |
| ASIA AND PACIFIC OVERALL | 5 911 | | | | | (5 911) | | |
| SOUTH ASIA | | | | | | | | |
| SOUTH ASIA OVERALL | | _ | 0.05- | <i>/</i> | | | | |
| BANGLADESH INDIA | 6 397 | 3 | 6 657 4 204 | (24) | 59 27 | 231 | (0) | |
| | 1 556 9 126 | 4 14 | 4 204 10 850 | 170 48 | 27 15 | 2 355 1 573 | 91 76 | |
| | | | 10 850 | 48 | 15 | 15/3 | /6 | 1 |
| NEPAL SRI LANKA | 17 091 | 30 | 19 601 | 247 | 42 | (1 301) | 3 441 | |

| | | | | | | | Annex to Stat | ement I |
|---|--|--|---|--|---|---|---|---------------------------|
| INUAL PROGRAMME FUND | Current Year Contributions | Miscellaneous Income | Current Year Expenditure | Adjustments to Prior Year | Cancellations Prior Year Obligations | Transfers to/from | Balance - Beginning of Year | Balance End of Year |
| EAST ASIA AND THE PACIFIC | 1 | | | | | | | |
| EAST ASIA AND PACIFIC OVERALL | 9 122 | | | | | (9 122) | | |
| AUSTRALIA | 106 | | 1 093 | 0 | 1 | 987 | 0 | |
| CAMBODIA | | 0 | 1 222 | 2 | 1 | 1 219 | 0 | |
| CHINA | | 1 | 4 405 | 44 | 23 | 4 281 | 23 | (3 |
| INDONESIA | 642 | 4 | 2 479 | 225 | 3 | 1 746 | 40 | 18 |
| JAPAN | 324 | | 2 895 | | | 2 571 | (0) | |
| MALAYSIA | 673 | 4 | 5 652 | 22 | 73 | 4 686 | 194 | |
| MONGOLIA | | | 169 | 62 | | 82 | 25 | |
| PAPUA NEW GUINEA | 9 | | 913 | 5 | | 900 | (0) | |
| PHILIPPINES | | | 213 | 34 | 1 | 177 | 0 | |
| REPUBLIC OF KOREA | | | 749 | 1 | | 748 | (0) | |
| MYANMAR | 5 854 | 2 | 7 012 | 138 | 17 | 990 | 0 | (* |
| SINGAPORE | | | | | | | | |
| THAILAND | 5 514 | 31 | 13 882 | 490 | 18 | 7 758 | 89 | |
| TIMOR LESTE | 0 | 48 | 214 | 1 | 27 | 137 | | |
| VIET NAM | 563 | | 855 | 0 | | 292 | | |
| OTHER COUNTRIES EAST ASIA | | | 48 | (2) | | 50 | | |
| EAST ASIA AND THE PACIFIC | 22 808 | 90 | 41 802 | 1 021 | 165 | 17 502 | 372 | 15 |
| SOUTH-WEST ASIA | | | | | | | | |
| SOUTH-WEST ASIA OVERALL | 32 014 | 11 | 1 332 | 71 | | (29 214) | 1 863 | 3 4 |
| AFGHANISTAN | 60 663 | 329 | 74 514 | 200 | 256 | 13 055 | 11 | 1 |
| ISLAMIC REPUBLIC OF IRAN | 4 210 | 6 | 14 858 | 29 | 104 | 10 387 | 122 | 1 |
| PAKISTAN | 9 257 | 39 | 20 645 | 274 | 201 | 9 647 | 1 176 | (|
| SOUTH-WEST ASIA | 106 144 | 385 | 111 349 | 574 | 562 | 3 875 | 3 172 | 3 3 |
| CENTRAL ASIA | | | | | | | | |
| CENTRAL ASIA OVERALL | 2 137 | | (0) | 2 | 9 | (2 148) | | 1 |
| KAZAKHSTAN | | 2 | 2 030 | 6 | 47 | 1 976 | (0) | 1 |
| KYRGYSTAN | | 8 | 1 716 | 0 | | 1 707 | 0 | |
| TAJIKISTAN | | | 905 | 0 | 8 | 897 | 0 | |
| TURKMENISTAN | 252 | 1 | 899 | | | 646 | 0 | |
| UZBEKISTAN | | | 136 | | | 136 | | |
| CENTRAL ASIA | 2 389 | 12 | 5 686 | 9 | 63 | 3 213 | 0 | |
| ASIA AND THE PACIFIC | 171 421 | 538 | 200 148 | 2 045 | 933 | 21 538 | 7 151 | 3 4 |
| EUROPE | <u> </u> | | | | | | | |
| EUROPE OVERALL | 400 | - | | | | (400) | | |
| EASTERN EUROPE | + | r r | | | | | | |
| EASTERN EUROPE OVERALL | 6 278 | | 1 130 | 40 | 3 | (5 443) | 252 | |
| ARMENIA | 145 | 0 | 1 617 | 3 | 0 | 1 470 | 0 | |
| AZERBAIJAN | 1 895 | Ű | 3 773 | 3 | 1 | 1 875 | 0 | |
| BELARUS | 407 | | 1 333 | 35 | 283 | 552 | 0 | |
| GEORGIA | 1 676 | 4 | 6 164 | 25 | 205 | 3 902 | 554 | |
| REPUBLIC OF MOLDOVA | 10/0 | 4 | 703 | 5 | 0 | 698 | 554 | |
| RUSSIAN FEDERATION | 6 195 | 16 | 13 323 | 34 | (4) | 7 098 | 0 | |
| UKRAINE | 378 | 10 | 2 938 | 23 | (4) 6 | 2 360 | 173 | |
| EASTERN EUROPE | 16 974 | 22 | 30 981 | 168 | 288 | 12 512 | 978 | |
| CENTRAL EUROPE | 103/4 | | 50 501 | 100 | 200 | 12 512 | 510 | |
| OTHER COUNTRIES IN CENT EUROPE | | | 77 | (0) | 18 | 77 | | |
| CENT EUROPE AND BALTIC STATES | 0.047 | | | (0) | 10 | | | |
| | 2 217 | | 000 | | | (2 217) | | |
| BULGARIA | 10 | 0 | 893 | 40 | | 893 | 0 10 | |
| CYPRUS | 40 | | 862 | 19 | | 793 | | |
| CZECH REPUBLIC | | 0 | 427 | | | | | |
| HUNGARY | 185 | 0 | | (| | 427 | (0) | |
| POLAND | | | 2 605 | (84) | 118 | 2 391 | (0) (0) | |
| | | 0 | 873 | 3 | 7 | 2 391 863 | (0) (0) 0 | |
| ROMANIA | | 0 | 873 954 | 3 3 | 7 0 | 2 391 863 951 | (0) (0) 0 0 | |
| SLOVAK REPUBLIC | | 0 0 | 873 954 443 | 3 3 14 | 7 0 14 | 2 391 863 951 415 | (0) (0) 0 | |
| SLOVAK REPUBLIC SLOVENIA | | 0 0 0 | 873 954 443 98 | 3 3 14 9 | 7 0 14 3 | 2 391 863 951 415 86 | (0) (0) 0 0 | |
| SLOVAK REPUBLIC SLOVENIA TURKEY | 147 | 0 0 20 | 873 954 443 98 6 275 | 3 3 14 9 225 | 7 0 14 3 4 | 2 391 863 951 415 86 5 887 | (0) (0) 0 (0) (0) | |
| SLOVAK REPUBLIC SLOVENIA TURKEY CENTRAL EUROPE | 147 2 589 | 0 0 0 | 873 954 443 98 | 3 3 14 9 | 7 0 14 3 | 2 391 863 951 415 86 | (0) (0) 0 0 | |
| SLOVAK REPUBLIC SLOVENIA TURKEY CENTRAL EUROPE WESTERN EUROPE | 2 589 | 0 0 20 | 873 954 443 98 6 275 | 3 3 14 9 225 | 7 0 14 3 4 | 2 391 863 951 415 86 5 887 10 566 | (0) (0) 0 (0) (0) 10 | |
| SLOVAK REPUBLIC SLOVENIA TURKEY CENTRAL EUROPE <u>WESTERN EUROPE</u> WESTERN EUROPE OVERALL | 2 589 973 | 0 0 20 21 | 873 954 443 98 6 275 13 506 | 3 3 14 9 225 189 | 7 0 14 3 4 | 2 391 863 951 415 86 5 887 10 566 (973) | (0) (0) 0 (0) (0) 10 | |
| SLOVAK REPUBLIC SLOVENIA TURKEY CENTRAL EUROPE WESTERN EUROPE WESTERN EUROPE OVERALL AUSTRIA | 2 589 973 64 | 0 0 20 21 | 873 954 443 98 <u>6 275</u> 13 506 984 | 3 3 14 9 225 189 | 7 0 14 3 <u>4</u> 163 | 2 391 863 951 415 86 5 887 10 566 (973) 920 | (0) (0) 0 (0) (0) 10 (0) | |
| SLOVAK REPUBLIC SLOVENIA TURKEY CENTRAL EUROPE WESTERN EUROPE WESTERN EUROPE OVERALL AUSTRIA BELGIUM | 2 589 973 64 296 | 0 0 20 21 0 0 0 | 873 954 443 98 6 275 13 506 984 3 806 | 3 3 14 9 <u>225</u> 189 0 0 | 7 0 14 3 4 163 5 | 2 391 863 951 415 86 5 887 10 566 (973) 920 3 507 | (0) (0) 0 (0) 10 (0) 0 | |
| SLOVAK REPUBLIC SLOVENIA TURKEY CENTRAL EUROPE WESTERN EUROPE OVERALL AUSTRIA BELGIUM FRANCE | 2 589 973 64 296 567 | 0 0 20 21 0 0 5 | 873 954 443 98 6 275 13 506 984 3 806 2 805 | 3 3 14 9 225 189 | 7 0 14 3 <u>4</u> 163 | 2 391 863 951 415 86 5 887 10 566 (973) 920 3 507 2 219 | (0) (0) 0 (0) (0) 10 (0) 0 13 | |
| SLOVAK REPUBLIC SLOVENIA TURKEY CENTRAL EUROPE WESTERN EUROPE WESTERN EUROPE OVERALL AUSTRIA BELGIUM FRANCE GERMANY | 2 589 973 64 296 567 583 | 0 0 20 21 0 0 5 0 | 873 954 443 98 6 275 13 506 984 3 806 2 805 2 467 | 3 3 14 9 <u>225</u> 189 0 0 0 (0) | 7 0 14 3 4 163 5 2 | 2 391 863 951 415 86 5 887 10 566 (973) 920 3 507 2 219 1 863 | (0) (0) 0 (0) 10 (0) 0 13 20 | |
| SLOVAK REPUBLIC SLOVENIA TURKEY CENTRAL EUROPE WESTERN EUROPE OVERALL AUSTRIA BELGIUM FRANCE GERMANY GREECE | 2 589 973 64 296 567 583 134 | 0 0 20 21 0 0 5 | 873 954 443 98 6 275 13 506 984 3 806 2 805 2 467 1 156 | 3 3 14 9 <u>225</u> 189 0 0 0 (0) 7 | 7 0 14 3 4 163 5 | 2 391 863 951 415 86 5 887 10 566 (973) 920 3 507 2 219 1 863 967 | (0) (0) 0 0 (0) 0 10 13 20 (0) (0) | |
| SLOVAK REPUBLIC SLOVENIA TURKEY CENTRAL EUROPE WESTERN EUROPE OVERALL AUSTRIA BELGIUM FRANCE GERMANY GREECE IIRELAND | 2 589 973 64 296 567 583 134 163 | 0 0 20 21 0 0 5 0 | 873 954 443 98 6275 13 506 984 3 806 2 805 2 467 1 156 724 | 3 3 14 9 <u>225</u> 189 0 0 0 0 (0) 7 7 0 | 7 0 14 3 4 163 5 2 2 | 2 391 863 951 415 86 5887 10 566 (973) 920 3 507 2 219 1 863 967 561 | (0) (0) 0 (0) 10 (0) 13 20 (0) 0 0 | |
| SLOVAK REPUBLIC SLOVENIA TURKEY CENTRAL EUROPE WESTERN EUROPE OVERALL AUSTRIA BELGIUM FRANCE GERMANY GREECE IRELAND ITALY | 2 589 973 64 296 567 583 134 | 0 0 20 21 0 0 5 0 | 873 954 443 98 6275 13506 984 3806 2805 2467 1156 724 3915 | 3 3 14 9 <u>225</u> 189 0 0 0 (0) 7 | 7 0 14 3 4 163 5 2 | 2 391 863 951 415 86 (973) 920 3 507 2 219 1 863 967 561 1 821 | (0) (0) 0 0 (0) 0 10 13 20 (0) (0) | |
| SLOVAK REPUBLIC SLOVENIA TURKEY CENTRAL EUROPE WESTERN EUROPE OVERALL AUSTRIA BELGIUM FRANCE GERMANY GREECE IRELAND ITALY MALTA | 2 589 973 64 296 567 583 134 163 | 0 0 20 21 0 0 5 0 | 873 954 443 98 6 275 13 506 2 805 2 467 1 156 724 3 915 112 | 3 3 14 9 <u>225</u> 189 0 0 0 0 (0) 7 7 0 | 7 0 14 3 4 163 5 2 2 2 71 | 2 391 863 951 415 86 5887 10 566 (973) 920 3 507 2 219 1 863 967 561 1 821 1 12 | (0) (0) 0 (0) 10 (0) 13 20 (0) 0 0 | |
| SLOVAK REPUBLIC SLOVENIA TURKEY CENTRAL EUROPE WESTERN EUROPE OVERALL AUSTRIA BELGIUM FRANCE GERMANY GREECE IRELAND ITALY MALTA PORTUGAL | 2 589 973 64 296 567 583 134 163 1747 | 0 0 20 21 0 0 5 0 | 873 954 443 98 6275 13506 984 3806 2805 2467 1156 724 3915 112 86 | 3 3 14 9 225 189 0 0 (0) (0) 7 0 (36) | 7 0 14 3 4 163 5 2 2 71 0 | 2 391 863 951 415 86 (973) 920 3 507 2 219 1 863 967 561 1 821 112 86 | (0) (0) 0 (0) (0) 10 (0) 0 314 | |
| SLOVAK REPUBLIC SLOVENIA TURKEY CENTRAL EUROPE WESTERN EUROPE OVERALL AUSTRIA BELGIUM FRANCE GERMANY GREECE IRELAND ITALY MALTA PORTUGAL SPAIN | 2 589 973 64 296 567 583 134 163 1747 700 | 0 0 20 21 0 0 5 0 | 873 954 443 98 6 275 13 506 984 3 806 2 805 2 467 1 156 724 3 915 112 86 1 356 | 3 3 14 9 <u>225</u> 189 0 0 0 0 (0) 7 7 0 | 7 0 14 3 4 163 5 2 2 2 71 | 2 391 863 951 415 86 (973) 920 3 507 2 219 1 863 967 561 1 821 112 866 651 | (0) (0) 0 0 (0) 0 13 20 (0) 0 314 (0) 0 0 (0) 0 0 314 | |
| SLOVAK REPUBLIC SLOVENIA TURKEY CENTRAL EUROPE WESTERN EUROPE OVERALL AUSTRIA BELGIUM FRANCE GERMANY GREECE IRELAND ITALY MALTA PORTUGAL SPAIN SWEDEN | 2 589 973 64 296 567 583 134 163 1747 | 0 0 20 21 0 0 5 0 | 873 954 443 98 6275 13506 984 3806 2805 2467 1156 724 3915 112 86 | 3 3 14 9 225 189 0 0 (0) (0) 7 0 (36) | 7 0 14 3 4 163 5 2 2 71 0 | 2 391 863 951 415 86 (973) 920 3 507 2 219 1 863 967 561 1 821 112 86 | (0) (0) 0 0 (0) 0 13 20 (0) 0 314 (0) (0) (0) (0) | |
| SLOVAK REPUBLIC SLOVENIA TURKEY CENTRAL EUROPE WESTERN EUROPE OVERALL AUSTRIA BELGIUM FRANCE GERMANY GREECE IRELAND ITALY MALTA PORTUGAL SPAIN SWEDEN SWITZERLAND | 2 589 973 64 296 567 583 134 163 1747 700 | 0 0 20 21 0 0 5 0 | 873 954 443 98 6 275 13 506 984 3 806 2 805 2 467 1 156 724 3 915 112 86 1 356 | 3 3 14 9 2255 189 0 0 0 0 0 0 0 0 0 0 0 0 0 0 0 0 0 0 0 | 7 0 14 3 4 163 5 2 2 71 0 | 2 391 863 951 415 86 (973) 920 3 507 2 219 1 863 967 561 1 821 112 866 651 | (0) (0) 0 (0) (0) (0) (0) 0 314 (0) 0 314 (0) 17 | |
| SLOVAK REPUBLIC SLOVENIA TURKEY CENTRAL EUROPE WESTERN EUROPE OVERALL AUSTRIA BELGIUM FRANCE GERMANY GREECE IRELAND ITALY MALTA PORTUGAL SPAIN SWEDEN SWITZERLAND UNITED KINGDOM | 2 589 973 64 296 567 583 134 163 1747 700 100 456 | 0 0 20 21 0 0 5 35 | 873 954 443 98 6 275 13 506 984 3 806 2 805 2 2467 1 156 724 3 915 112 86 1 356 1 356 1 356 1 630 675 1 742 | 3 3 14 9 <u>225</u> 189 0 0 0 0 0 0 0 0 0 0 0 0 0 0 0 0 0 0 (0) 7 7 0 0 (36) (1) (1) 0 0 88 | 7 0 14 3 163 5 2 2 2 71 0 6 15 | 2 391 863 951 415 86 5 887 10 566 (973) 920 3 507 2 219 1 863 967 561 1 821 1 12 86 651 1 530 659 1 002 | (0) (0) 0 0 0 (0) 0 13 20 0 0 314 (0) 0 0 314 (0) 0 0 314 180 | |
| SLOVAK REPUBLIC SLOVENIA TURKEY CENTRAL EUROPE WESTERN EUROPE OVERALL AUSTRIA BELGIUM FRANCE GERMANY GREECE IRELAND ITALY MALTA PORTUGAL SPAIN SWEDEN SWITZERLAND | 2 589 973 64 296 567 583 134 163 1747 700 100 | 0 0 20 21 0 0 5 35 | 873 954 443 98 6275 13506 984 3806 2805 2467 1156 724 3915 112 86 1356 1 356 1 356 1 630 675 | 3 3 14 9 2255 189 0 0 0 0 0 0 0 0 0 0 0 0 0 0 0 0 0 0 0 | 7 0 14 3 4 163 5 2 2 71 71 0 6 | 2 391 863 951 415 86 (973) 920 3 507 2 219 1 863 967 561 1 821 112 86 651 1 530 659 | (0) (0) 0 (0) (0) (0) (0) 0 314 (0) 0 314 (0) 17 | |
| SLOVAK REPUBLIC SLOVENIA TURKEY CENTRAL EUROPE WESTERN EUROPE OVERALL AUSTRIA BELGIUM FRANCE GERMANY GREECE IRELAND ITALY MALTA PORTUGAL SPAIN SWEDEN SWITZERLAND UNITED KINGDOM | 2 589 973 64 296 567 583 134 163 1747 700 100 456 | 0 0 20 21 0 0 5 35 | 873 954 443 98 6 275 13 506 984 3 806 2 805 2 2467 1 156 724 3 915 112 86 1 356 1 356 1 356 1 630 675 1 742 | 3 3 14 9 <u>225</u> 189 0 0 0 0 0 0 0 0 0 0 0 0 0 0 0 0 0 0 (0) 7 7 0 0 (36) (1) (1) 0 0 88 | 7 0 14 3 163 5 2 2 2 71 0 6 | 2 391 863 951 415 86 5 887 10 566 (973) 920 3 507 2 219 1 863 967 561 1 821 1 12 86 651 1 530 659 1 002 | (0) (0) 0 0 0 (0) 0 13 20 0 0 314 (0) 0 0 314 (0) 0 0 314 180 | |
| SLOVAK REPUBLIC SLOVENIA TURKEY CENTRAL EUROPE WESTERN EUROPE OVERALL AUSTRIA BELGIUM FRANCE GERMANY GREECE IRELAND ITALY MALTA PORTUGAL SPAIN SWEDEN SWITZERLAND UNITED KINGDOM WESTERN EUROPE | 2 589 973 64 296 567 583 134 163 1747 700 100 456 | 0 0 20 21 0 0 5 35 | 873 954 443 98 6 275 13 506 984 3 806 2 805 2 2467 1 156 724 3 915 112 86 1 356 1 356 1 356 1 630 675 1 742 | 3 3 14 9 <u>225</u> 189 0 0 0 0 0 0 0 0 0 0 0 0 0 0 0 0 0 0 (0) 7 7 0 0 (36) (1) (1) 0 0 88 | 7 0 14 3 163 5 2 2 2 71 0 6 | 2 391 863 951 415 86 5 887 10 566 (973) 920 3 507 2 219 1 863 967 561 1 821 1 12 86 651 1 530 659 1 002 | (0) (0) 0 (0) (0) 10 (0) 0 314 (0) (0) (0) 17 180 544 | |
| SLOVAK REPUBLIC SLOVENIA TURKEY CENTRAL EUROPE WESTERN EUROPE OVERALL AUSTRIA BELGIUM FRANCE GERMANY GRECE IRELAND ITALY MALTA PORTUGAL SPAIN SWEDEN SWEDEN SWITZERLAND UNITED KINGDOM WESTERN EUROPE SOUTH EASTERN EUROPE | 2 589 973 64 296 567 583 134 163 1747 700 100 456 5 783 | 0 0 20 21 0 0 5 5 35 40 | 873 954 443 98 6275 13506 984 3806 2805 2467 1156 724 3915 112 86 1356 1356 1630 675 1742 21457 | 3 3 14 9 <u>225</u> 189 0 0 0 0 0 0 0 0 0 0 0 0 0 0 0 0 0 0 (0) 7 7 0 0 (36) (1) (1) 0 0 88 | 7 0 14 3 163 5 2 2 2 71 0 6 | 2 391 863 951 415 86 (973) 920 3 507 2 219 1 863 967 561 1 821 112 86 651 1 530 659 <u>1 002</u> 14 924 (8 751) | (0) (0) (0) (0) (0) (0) (0) (0) (0) (0) | |
| SLOVAK REPUBLIC SLOVENIA TURKEY CENTRAL EUROPE WESTERN EUROPE OVERALL AUSTRIA BELGIUM FRANCE GERMANY GREECE IRELAND ITALY MALTA PORTUGAL SPAIN SWEDEN SWITZERLAND UNITED KINGDOM WESTERN EUROPE SOUTH EASTERN EUROPE SOUTH EASTERN EUROPE SOUTH EASTERN EUROPE | 2 589 973 64 296 567 583 134 163 1747 700 100 456 5 783 8 751 | 0 0 20 21 0 0 5 0 35 40 | 873 954 443 98 6 275 13 506 984 3 806 2 805 2 467 1 156 724 3 915 112 86 1 356 1 630 6 75 1 742 21 457 | 3 3 14 9 225 189 0 0 0 0 0 0 0 0 0 0 0 0 0 0 0 0 0 0 0 | 7 0 14 3 4 163 5 2 2 2 71 0 6 15 101 | 2 391 863 951 415 86 5 887 (973) 920 3 507 2 219 1 863 967 561 1 821 1 821 1 821 1 530 659 1 002 14 924 (8 751) 727 | (0) (0) (0) (0) (0) (0) (0) (0) (0) (0) | |
| SLOVAK REPUBLIC SLOVENIA TURKEY CENTRAL EUROPE WESTERN EUROPE OVERALL AUSTRIA BELGUM FRANCE GERMANY GREECE IRELAND ITALY MALTA PORTUGAL SPAIN SWEDEN SWEDEN SWITZERLAND UNITED KINGDOM WESTERN EUROPE SOUTH EASTERN EUROPE SOUTH EASTERN EUROPE SOUTH EASTERN EUROPE SOUTH EASTERN EUROPE | 2 589 973 64 296 567 583 134 163 1747 700 100 456 5 783 8 751 879 | 0 0 20 21 0 0 5 0 35 35 40 130 | 873 954 443 98 6275 13506 984 3806 2805 2467 1156 724 3915 112 86 1356 1630 675 1742 21457 728 6130 | 3 3 14 9 2255 189 0 0 0 0 0 (0) 7 7 0 (36) (1) (1) (0) 88 59 59 1 39 | 7 0 14 3 4 163 5 2 2 2 71 0 6 101 8 | 2 391 863 951 415 86 (973) 920 3 507 2 219 1 863 967 561 1 821 1 12 86 651 1 530 659 1 002 14 924 (8 751) 727 4 962 | (0) (0) (0) (0) (0) (0) (0) (0) (0) (0) | |
| SLOVAK REPUBLIC SLOVENIA TURKEY CENTRAL EUROPE WESTERN EUROPE OVERALL AUSTRIA BELGIUM FRANCE GERMANY GREECE IRELAND ITALY MALTA PORTUGAL SPAIN SWEDEN SWITZERLAND UNITED KINGDOM WESTERN EUROPE SOUTH EASTERN EUROPE SOUTH EASTERN EUROPE SOUTH EASTERN EUROPE SOUTH EASTERN EUROPE SOUTH EASTERN EUROPE OVERALL ALBANIA BOSNIA AND HERZEGOVINA CROATIA | 2 589 973 64 296 567 583 134 163 1747 700 100 456 5 783 8 751 8 751 879 371 | 0 0 20 21 0 0 5 0 35 40 | 873 954 443 98 6 275 13 506 984 3 806 2 805 2 467 1 156 724 3 915 112 86 1 356 1 630 675 1 742 21 457 728 6 130 3 513 | 3 3 14 9 225 189 0 0 0 0 0 0 0 0 0 0 0 0 0 0 0 0 0 0 0 | 7 0 14 3 4 163 5 2 2 2 71 0 6 15 101 8 5 | 2 391 863 951 415 86 5 887 (973) 920 3 507 2 219 1 863 967 561 1 821 1 12 86 651 1 530 659 1 002 14 924 (8 751) 727 4 962 3 131 | (0) (0) 0 0 0 0 13 20 0 0 314 (0) (0) 0 0 314 (0) 17 180 544 0 0 113 0 | |
| SLOVAK REPUBLIC SLOVENIA TURKEY CENTRAL EUROPE WESTERN EUROPE OVERALL AUSTRIA BELGIUM FRANCE GERMANY GREECE IRELAND ITALY MALTA PORTUGAL SPAIN SWEDEN SWITZERLAND UNITED KINGDOM WESTERN EUROPE SOUTH EASTERN EUROPE | 2 589 973 64 296 567 583 134 163 1747 700 100 456 5 783 8 751 8 751 8 751 8 751 622 | 0 0 20 21 0 0 5 0 35 35 40 40 130 6 | 873 954 443 986 275 13 506 984 3 806 2 805 2 467 1 156 724 3 915 1 12 86 1 356 1 630 675 1 742 21 457 728 6 130 3 513 2 642 | 3 3 14 9 225 189 0 0 0 0 0 0 0 (0) 7 0 (36) (1) (0) 88 59 9 59 9 1 39 1 (1) (1) | 7 0 14 3 4 163 5 2 2 71 0 6 101 15 101 8 8 5 23 | 2 391 863 951 415 86 5 887 (973) 920 3 507 2 219 1 863 967 561 1 821 1 1821 1 1530 659 1 002 14 924 (8 751) 727 4 962 3 131 1 937 | (0) (0) (0) (0) (0) (0) (0) (0) (0) (0) | |
| SLOVAK REPUBLIC SLOVENIA TURKEY CENTRAL EUROPE WESTERN EUROPE OVERALL AUSTRIA BELGIUM FRANCE GERMANY GREECE IRELAND ITALY MALTA PORTUGAL SPAIN SWEDEN SWEDEN SWITZERLAND UNITED KINGDOM WESTERN EUROPE SOUTH EASTERN EUROPE | 2 589 973 64 296 567 583 134 163 1747 700 100 456 5 783 8 751 8 751 8 751 8 751 6 22 6 225 | 0 0 20 21 0 0 5 0 35 0 35 0 35 0 35 0 35 0 35 0 | 873 954 443 98 6275 13506 984 3806 2805 2467 1156 724 3915 112 86 1356 1630 675 1742 21457 728 6130 3513 2642 23393 | 3 3 14 9 225 189 0 0 0 0 0 0 0 0 0 0 0 0 0 0 0 0 0 0 0 | 7 0 14 3 4 163 5 2 2 2 71 0 6 10 10 10 8 53 53 58 | 2 391 863 951 415 86 (973) 920 3 507 2 219 1 863 967 561 1 821 1 12 86 651 1 530 659 <u>1 002</u> 14 924 (& 751) 727 4 962 3 131 1 937 16 459 | (0) (0) (0) (0) (0) (0) (0) (0) (0) (0) | |
| SLOVAK REPUBLIC SLOVENIA TURKEY CENTRAL EUROPE WESTERN EUROPE OVERALL AUSTRIA BELGIUM FRANCE GERMANY GREECE IRELAND ITALY MALTA PORTUGAL SPAIN SWEDEN SWITZERLAND UNITED KINGDOM WESTERN EUROPE SOUTH EASTERN EUROPE | 2 589 973 64 296 567 583 134 163 1747 700 100 456 5 783 8 751 8 751 8 751 8 751 622 | 0 0 20 21 0 0 5 0 5 0 35 0 35 0 0 35 0 0 35 0 0 130 6 22 0 | 873 954 443 986 275 13 506 984 3 806 2 805 2 467 1 156 724 3 915 1 12 86 1 356 1 630 675 1 742 21 457 728 6 130 3 513 2 642 | 3 3 14 9 225 189 0 0 0 0 0 0 0 (0) 7 0 (36) (1) (0) 88 59 9 59 9 1 39 1 (1) (1) | 7 0 14 3 4 163 5 2 2 71 0 6 101 15 101 8 8 5 23 | 2 391 863 951 415 86 5 887 (973) 920 3 507 2 219 1 863 967 561 1 821 1 1821 1 1530 659 1 002 14 924 (8 751) 727 4 962 3 131 1 937 | (0) (0) (0) (0) (0) (0) (0) (0) (0) (0) | |

| | (11 1101 | sands of Unite | a otatoo bolit | ai 0) | | | Annex to Stat | omont I |
|--|--|---|--|---|--|---|--|--|
| ANNUAL PROGRAMME FUND | Current Year Contributions | Miscellaneous Income | Current Year Expenditure | Adjustments to Prior Year | Cancellations Prior Year Obligations | Transfers to/from | Balance - Beginning of Year | Balance - End of Year |
| AMERICAS | | | | | | | | |
| AMERICAS OVERALL | 1 898 | | | | | (0) | | 1 898 |
| NORTHERN SOUTH AMERICA | | | | | | | | |
| NORTHERN SOUTH AMERICA OVERALL | 3 447 | | | | | (2 217) | | 1 230 |
| VENEZUELA REGIONAL OFFICE | 431 | 2 | 3 575 | 63 | | 3 347 | 22 | 289 |
| ECUADOR | 4 136 | (20) | 7 252 | 67 | (4) | 2 156 | 919 | 1 |
| COLOMBIA | 230 | 25 | 717 | 50 | 12 | 1 | 399 | 0 |
| COSTA RICA | 231 | 0 | 3 149 | 12 | | 2 7 4 7 | 158 | 1 |
| PANAMA | 291 | 1 | 1 233 | 3 | 1 | 913 | 23 | |
| NORTHERN SOUTH AMERICA | 8 767 | 7 | 15 927 | 196 | 9 | 6 948 | 1 522 | 1 521 |
| SOUTHERN SOUTH AMERICA | | | | | | | | |
| SOUTHERN SOUTH AMERICA OVERALL | 930 | | | | | (930) | | |
| ARGENTINA REGIONAL OFFICE | 154 | | 3 378 | 129 | 24 | 3 2 4 4 | 0 | 172 |
| BRAZIL | 131 | 1 | 2 786 | 5 | 9 | 2 635 | 0 | (5 |
| SOUTHERN SOUTH AMERICA | 1 215 | 1 | 6 164 | 134 | 33 | 4 948 | 0 | 167 |
| CENTRAL AMERICA AND MEXICO | | | | | | | | |
| CENTRAL AMERICA OVERALL | 310 | | | | | (310) | | |
| MEXICO REGIONAL OFFICE | | 1 | 2 231 | 9 | | 2 2 3 0 | 0 | g |
| CUBA | | | 278 | - | | 278 | | - |
| CENTRAL AMERICA AND MEXICO | 310 | 1 | 2 509 | 9 | | 2 1 98 | 0 | g |
| NORTH AMERICA AND CARIBBEAN | | | | | | | | |
| NORTH AMERICA & THE CARIBBEAN | 1 200 | | | | | (1 200) | | |
| UNITED STATES OF AMERICA | 213 | | 3 424 | 2 | | 3 211 | | 2 |
| CANADA | | | 1 584 | 0 | 1 | 1 582 | 0 | 0 |
| NORTH AMERICA AND CARIBBEAN | 1 413 | | 5 008 | 2 | 1 | 3 593 | 0 | 2 |
| AMERICAS | 13 602 | 9 | 29 607 | 341 | 42 | 17 687 | 1 522 | 3 597 |
| FIELD OPERATIONS OVERALL | | | | | | | | |
| | 1 060 | | | | | | | 1 060 |
| | 1 060 | 6.057 | 827 972 | 6 466 | 8 769 | 157 823 | 22 054 | |
| FIELD OPERATIONS | 1 060 657 739 | 6 057 | 827 972 | 6 466 | 8 769 | 157 823 | 22 054 | |
| FIELD OPERATIONS GLOBAL PROGRAMMES | | 6 057 | | 6 466 | | | | |
| FIELD OPERATIONS GLOBAL PROGRAMMES EXECUTIVE DIRECTION AND MANAGEMENT | 657 739 | | 379 | | 16 | 363 | 0 | 30 934 |
| FIELD OPERATIONS GLOBAL PROGRAMMES EXECUTIVE DIRECTION AND MANAGEMENT DIV INT PROTECTION SERVICES | 657 739 4 791 | 6 057 15 | 379 9 891 | 233 | 16 99 | 363 4 724 | 0 23 | 30 934 (5 |
| FIELD OPERATIONS GLOBAL PROGRAMMES EXECUTIVE DIRECTION AND MANAGEMENT DIV INT PROTECTION SERVICES DIV EXTERNAL RELATIONS | 657 739 | | 379 9 891 17 218 | 233 176 | 16 99 269 | 363 4 724 16 672 | 0 | 30 934 (5 15 |
| FIELD OPERATIONS GLOBAL PROGRAMMES EXECUTIVE DIRECTION AND MANAGEMENT DIV INT PROTECTION SERVICES DIV EXTERNAL RELATIONS DIV INFO SYSTEMS & TELECOMS | 657 739 4 791 116 | 15 | 379 9 891 17 218 4 599 | 233 176 (66) | 16 99 269 227 | 363 4 724 16 672 4 438 | 0 23 (0) | 30 934 (5 15 0 |
| FIELD OPERATIONS GLOBAL PROGRAMMES EXECUTIVE DIRECTION AND MANAGEMENT DIV INT PROTECTION SERVICES DIV EXTERNAL RELATIONS DIV INFO SYSTEMS & TELECOMS DEPARTMENT OF OPERATIONS | 657 739 4 791 116 16 635 | | 379 9 891 17 218 4 599 32 962 | 233 176 (66) 1 942 | 16 99 269 227 661 | 363 4 724 16 672 4 438 13 811 | 0 23 | 30 93 4 (5 15 (130 |
| FIELD OPERATIONS GLOBAL PROGRAMMES EXECUTIVE DIRECTION AND MANAGEMENT DIV INT PROTECTION SERVICES DIV EXTERNAL RELATIONS DIV INFO SYSTEMS & TELECOMS DEPARTMENT OF OPERATIONS DIV HUMAN RESOURCES MANAGEMENT | 657 739 4 791 116 | 15 | 379 9 891 17 218 4 599 32 962 38 617 | 233 176 (66) | 16 99 269 227 661 132 | 363 4 724 16 672 4 438 13 811 37 235 | 0 23 (0) | 30 934 (5 15 0 130 |
| FIELD OPERATIONS GLOBAL PROGRAMMES EXECUTIVE DIRECTION AND MANAGEMENT DIV INT PROTECTION SERVICES DIV EXTERNAL RELATIONS DIV INFO SYSTEMS & TELECOMS DEPARTMENT OF OPERATIONS DIV HUMAN RESOURCES MANAGEMENT DIV OF FIN AND ADMIN MANAGEMENT | 657 739 4 791 116 16 635 | 15 | 379 9 891 17 218 4 599 32 962 | 233 176 (66) 1 942 | 16 99 269 227 661 | 363 4 724 16 672 4 438 13 811 | 0 23 (0) 40 | 30 934 (5 15 0 130 741 |
| FIELD OPERATIONS GLOBAL PROGRAMMES EXECUTIVE DIRECTION AND MANAGEMENT DIV INT PROTECTION SERVICES DIV EXTERNAL RELATIONS DIV INFO SYSTEMS & TELECOMS DEPARTMENT OF OPERATIONS DIV HUMAN RESOURCES MANAGEMENT DIV OF FIN AND ADMIN MANAGEMENT OTHER GLOBAL PROGRAMMES | 657 739 4 791 116 16 635 2 000 | 15 | 379 9 891 17 218 4 599 32 962 38 617 | 233 176 (66) 1 942 | 16 99 269 227 661 132 | 363 4 724 16 672 4 438 13 811 37 235 108 | 0 23 (0) | 30 934 (5 15 0 130 741 |
| FIELD OPERATIONS GLOBAL PROGRAMMES EXECUTIVE DIRECTION AND MANAGEMENT DIV INT PROTECTION SERVICES DIV EXTERNAL RELATIONS DIV INFO SYSTEMS & TELECOMS DEPARTMENT OF OPERATIONS DIV HUMAN RESOURCES MANAGEMENT DIV OF FIN AND ADMIN MANAGEMENT OTHER GLOBAL PROGRAMMES GLOBAL PROGRAMMES OVERALL | 657 739 4 791 116 16 635 2 000 11 482 | 15 3 | 379 9 891 17 218 4 599 32 962 38 617 123 | 233 176 (66) 1 942 (9) | 16 99 227 661 132 15 | 363 4 724 16 672 4 438 13 811 37 235 108 (11 482) | 0 23 (0) 40 | 30 934 (5 15 0 130 741 |
| FIELD OPERATIONS GLOBAL PROGRAMMES EXECUTIVE DIRECTION AND MANAGEMENT DIV INT PROTECTION SERVICES DIV EXTERNAL RELATIONS DIV INFO SYSTEMS & TELECOMS DEPARTMENT OF OPERATIONS DIV HUMAN RESOURCES MANAGEMENT DIV OF FIN AND ADMIN MANAGEMENT OTHER GLOBAL PROGRAMMES GLOBAL PROGRAMMES GLOBAL PROGRAMMES | 657 739 4 791 116 16 635 2 000 | 15 | 379 9 891 17 218 4 599 32 962 38 617 | 233 176 (66) 1 942 | 16 99 269 227 661 132 | 363 4 724 16 672 4 438 13 811 37 235 108 | 0 23 (0) 40 | 30 934 (5 15 0 130 741 |
| FIELD OPERATIONS GLOBAL PROGRAMMES EXECUTIVE DIRECTION AND MANAGEMENT DIV INT PROTECTION SERVICES DIV EXTERNAL RELATIONS DIV INFO SYSTEMS & TELECOMS DEPARTMENT OF OPERATIONS DIV HUMAN RESOURCES MANAGEMENT DIV OF FIN AND ADMIN MANAGEMENT OTHER GLOBAL PROGRAMMES GLOBAL PROGRAMMES HEADQUARTERS | 657 739 4 791 116 16 635 2 000 11 482 35 025 | 15 3 | 379 9 891 17 218 4 599 32 962 38 617 123 103 790 | 233 176 (66) 1 942 (9) 2 276 | 16 99 269 227 661 132 15 1 418 | 363 4 724 16 672 4 438 13 811 37 235 108 (11 482) 65 870 | 0 23 (0) 40 | 30 934 (5 15 0 130 741 |
| FIELD OPERATIONS GLOBAL PROGRAMMES EXECUTIVE DIRECTION AND MANAGEMENT DIV INT PROTECTION SERVICES DIV EXTERNAL RELATIONS DIV INFO SYSTEMS & TELECOMS DEPARTMENT OF OPERATIONS DIV HUMAN RESOURCES MANAGEMENT DIV OF FIN AND ADMIN MANAGEMENT OTHER GLOBAL PROGRAMMES GLOBAL PROGRAMMES MEADQUARTERS EXECUTIVE DIRECTION AND MANAGEMENT | 657 739 4 791 116 16 635 2 000 11 482 35 025 495 | 15 3 18 | 379 9 891 17 218 4 599 32 962 38 617 123 103 790 12 339 | 233 176 (66) 1 942 (9) 2 276 (70) | 16 99 269 227 661 132 15 1 418 14 | 363 4 724 16 672 4 438 13 811 37 235 108 (<u>11 482)</u> 65 870 11 900 | 0 23 (0) 40 | 30 934 (5 15 0 130 741 0 880 |
| FIELD OPERATIONS GLOBAL PROGRAMMES EXECUTIVE DIRECTION AND MANAGEMENT DIV INT PROTECTION SERVICES DIV INT PROTECTION SERVICES DIV INFO SYSTEMS & TELECOMS DEPARTMENT OF OPERATIONS DIV HUMAN RESOURCES MANAGEMENT DIV OF TIN AND ADMIN MANAGEMENT OTHER GLOBAL PROGRAMMES GLOBAL PROGRAMMES HEADQUARTERS EXECUTIVE DIRECTION AND MANAGEMENT DIV IT PROTECTION SERVICES | 657 739 4 791 116 16 635 2 000 11 482 35 025 | 15 3 | 379 9 891 17 218 4 599 32 962 38 617 123 103 790 12 339 11 391 | 233 176 (66) 1 942 (9) 2 276 (70) (17) | 16 99 269 227 661 132 15 1 418 14 7 | 363 4 724 16 672 4 438 13 811 37 235 108 (11 482) 65 870 11 900 11 173 | 0 23 (0) 40 | 30 934 (5 15 0 130 741 0 8880 31 |
| FIELD OPERATIONS GLOBAL PROGRAMMES EXECUTIVE DIRECTION AND MANAGEMENT DIV INT PROTECTION SERVICES DIV EXTERNAL RELATIONS DIV INFO SYSTEMS & TELECOMS DEPARTMENT OF OPERATIONS DIV HUMAN RESOURCES MANAGEMENT DIV OF FIN AND ADMIN MANAGEMENT OTHER GLOBAL PROGRAMMES GLOBAL PROGRAMMES MEADQUARTERS EXECUTIVE DIRECTION AND MANAGEMENT DIV INT PROTECTION SERVICES DIV EXTERNAL RELATIONS | 657 739 4 791 116 16 635 2 000 11 482 35 025 495 | 15 3 18 21 (0) | 379 9.891 17.218 4 599 32.962 38.617 123 103.790 12.339 11.391 9.750 | 233 176 (66) 1 942 (9) 2 276 (70) (17) (43) | 16 99 269 267 661 132 15 1 418 14 7 90 | 363 4 724 16 672 4 438 13 811 37 235 108 (11 482) 65 870 11 900 11 173 9 702 | 0 23 (0) 40 | 30 934 (5 15 0 130 741 0 880 880 31 (0 |
| FIELD OPERATIONS GLOBAL PROGRAMMES EXECUTIVE DIRECTION AND MANAGEMENT DIV INT PROTECTION SERVICES DIV EXTERNAL RELATIONS DIV INFO SYSTEMS & TELECOMS DEPARTMENT OF OPERATIONS DIV HUMAN RESOURCES MANAGEMENT DIV OF FIN AND ADMIN MANAGEMENT DTHER GLOBAL PROGRAMMES GLOBAL PROGRAMMES HEADQUARTERS EXECUTIVE DIRECTION AND MANAGEMENT DIV INT PROTECTION SERVICES DIV EXTERNAL RELATIONS DIV INFO SYSTEMS & TELECOMS | 657 739 4 791 116 16 635 2 000 11 482 35 025 495 238 | 15 3 | 379 9 891 17 218 4 599 32 962 38 617 123 103 790 12 339 11 391 9 7500 17 869 | 233 176 (66) 1 942 (9) 2 276 (70) (17) (43) (186) | 16 99 269 227 661 132 15 1 418 14 7 90 389 | 363 4 724 16 672 4 438 13 811 37 235 108 (11 482) 65 870 11 900 11 173 9 702 17 650 | 0 23 (0) 40 0 63 | 30 934 (5 15 0 130 741 0 880 31 (0 (0 |
| FIELD OPERATIONS GLOBAL PROGRAMMES EXECUTIVE DIRECTION AND MANAGEMENT DIV INT PROTECTION SERVICES DIV INTO SYSTEMS & TELECOMS DEPARTMENT OF OPERATIONS DIV HUMAN RESOURCES MANAGEMENT DIV OF NA AND ADMIN MANAGEMENT OTHER GLOBAL PROGRAMMES GLOBAL PROGRAMMES HEADQUARTERS EXECUTIVE DIRECTION AND MANAGEMENT DIV INT PROTECTION SERVICES DIV EXTERNAL RELATIONS DIV INFO SYSTEMS & TELECOMS DEPARTMENT OF OPERATIONS | 657 739 4 791 116 16 635 2 000 11 482 35 025 495 | 15 3 18 21 (0) 16 | 379 9 831 17 218 4 599 32 962 38 617 123 103 790 12 339 11 391 9 750 17 869 30 648 | 233 176 (66) 1 942 (9) 2 276 (70) (17) (43) | 16 99 269 227 661 132 15 1 418 14 7 90 389 8 8 | 363 4 724 16 672 4 438 13 811 37 235 108 (11 482) 65 870 11 900 11 173 9 702 17 650 30 858 | 0 23 (0) 40 | 30 934 (5 15 0 1303 741 0 880 31 (0 (0 (0 2253 |
| FIELD OPERATIONS GLOBAL PROGRAMMES EXECUTIVE DIRECTION AND MANAGEMENT DIV INT PROTECTION SERVICES DIV EXTERNAL RELATIONS DIV INFO SYSTEMS & TELECOMS DEPARTMENT OF OPERATIONS DIV HUMAN RESOURCES MANAGEMENT DIV OF FIN AND ADMIN MANAGEMENT OTHER GLOBAL PROGRAMMES GLOBAL PROGRAMMES GLOBAL PROGRAMMES MEADQUARTERS EXECUTIVE DIRECTION AND MANAGEMENT DIV INT PROTECTION SERVICES DIV EXTERNAL RELATIONS DIV INFO SYSTEMS & TELECOMS DEPARTMENT OF OPERATIONS DIV IMOAN RESOURCES MANAGEMENT | 657 739 4 791 116 16 635 2 000 11 482 35 025 495 238 | 15 3 18 21 (0) 16 29 | 379 9 891 17 218 4 599 32 962 38 617 123 103 790 12 339 11 391 9 750 17 869 30 648 8 8955 | 233 176 (66) 1 942 (9) 2 276 (70) (17) (43) (186) 6 3 3 | 16 99 269 267 661 132 15 1418 14 7 90 389 8 8 197 | 363 4 724 16 672 4 438 13 811 37 235 108 (11 482) 65 870 11 900 11 173 9 702 17 650 30 858 10 122 | 0 23 (0) 40 0 63 | 30 934 (5 15 13 13 741 0 880 880 311 (0 (0 (0 235 31 37 1 377 |
| FIELD OPERATIONS GLOBAL PROGRAMMES EXECUTIVE DIRECTION AND MANAGEMENT DIV INT PROTECTION SERVICES DIV EXTERNAL RELATIONS DIV INFO SYSTEMS & TELECOMS DEPARTMENT OF OPERATIONS DIV HUMAN RESOURCES MANAGEMENT DIV OF FIN AND ADMIN MANAGEMENT OTHER GLOBAL PROGRAMMES GLOBAL PROGRAMMES MEADQUATERS EXECUTIVE DIRECTION AND MANAGEMENT DIV INT PROTECTION SERVICES DIV EXTERNAL RELATIONS DIV INFO SYSTEMS & TELECOMS DEPARTMENT OF OPERATIONS DIV HUMAN RESOURCES MANAGEMENT DIV OF FIN AND ADMIN MANAGEMENT DIV OF FIN AND ADMIN MANAGEMENT DIV OF FIN AND ADMIN MANAGEMENT | 657 739 4 791 116 16 635 2 000 11 482 35 025 495 238 12 | 15 3 18 21 (0) 16 29 181 | 379 9 891 17 218 4 599 32 962 38 617 123 103 790 12 339 11 391 9 750 17 869 30 648 8 985 5 18 540 | 233 176 (66) 1942 (9) 2 276 (70) (17) (43) (186) 6 3 3 (167) | 16 99 269 227 661 132 15 1 418 14 7 90 389 8 197 944 | 363 4 724 16 672 4 438 13 811 37 235 108 (11 482) 65 870 11 900 11 173 9 702 17 650 30 858 10 122 18 078 | 0 23 (0) 40 0 63 | 30 934 (5 15 13 13 741 0 880 880 311 (0 (0 (0 235 31 37 1 377 |
| FIELD OPERATIONS GLOBAL PROGRAMMES EXECUTIVE DIRECTION AND MANAGEMENT DIV INT PROTECTION SERVICES DIV EXTERNAL RELATIONS DIV INFO SYSTEMS & TELECOMS DEPARTMENT OF OPERATIONS DIV HUMAN RESOURCES MANAGEMENT OTHER GLOBAL PROGRAMMES GLOBAL PROGRAMMES HEADQUARTERS EXECUTIVE DIRECTION AND MANAGEMENT DIV INFO SYSTEMS & TELECOMS DIV EXTERNAL RELATIONS DIV EXTERNAL RELATIONS DIV INFO SYSTEMS & TELECOMS DEPARTMENT OF OPERATIONS DIV HUMAN RESOURCES MANAGEMENT DIV INFO SYSTEMS & TELECOMS DEPARTMENT OF OPERATIONS DIV HUMAN RESOURCES MANAGEMENT DIV OF FIN AND ADMIN MANAGEMENT DIV OF FIN AND ADMIN MANAGEMENT DIV OF FIN AND ADMIN MANAGEMENT | 657 739 4 791 116 16 635 2 000 11 482 35 025 495 238 | 15 3 18 21 (0) 16 29 | 379 9 891 17 218 4 599 32 962 38 617 123 103 790 12 339 11 391 9 750 17 869 30 648 8 8955 | 233 176 (66) 1 942 (9) 2 276 (70) (17) (43) (186) 6 3 3 | 16 99 269 267 661 132 15 1418 14 7 90 389 8 8 197 | 363 4 724 16 672 4 438 13 811 37 235 108 (11 482) 65 870 11 900 11 173 9 702 17 650 30 858 10 122 | 0 23 (0) 40 0 63 0 | 30 934 (5 15 130 741 0 880 31 (0 (0 (0 235 1 367 496 |
| FIELD OPERATIONS GLOBAL PROGRAMMES EXECUTIVE DIRECTION AND MANAGEMENT DIV INT PROTECTION SERVICES DIV EXTERNAL RELATIONS DIV INFO SYSTEMS & TELECOMS DEPARTMENT OF OPERATIONS DIV HUMAN RESOURCES MANAGEMENT DIV OF FIN AND ADMIN MANAGEMENT OTHER GLOBAL PROGRAMMES GLOBAL PROGRAMMES MEADQUARTERS EXECUTIVE DIRECTION AND MANAGEMENT DIV INT PROTECTION SERVICES DIV INT PROTECTION SERVICES DIV INFO SYSTEMS & TELECOMS DEPARTMENT OF OPERATIONS DIV INFO SYSTEMS & TELECOMS DIV INFO SYSTEMS & TELECOMS DIV OF FIN AND ADMIN MANAGEMENT DIV AD SERVICE CENTRE OTHER HQ SECTIONS | 657 739 4 791 116 16 635 2 000 11 482 35 025 495 238 12 | 15 3 18 21 (0) 16 29 181 | 379 9 891 17 218 4 599 32 962 38 617 123 103 790 11 391 9 750 17 869 30 648 8 8955 18 540 17 787 | 233 176 (66) 1942 (9) 2 276 (70) (17) (43) (186) 6 3 3 (167) | 16 99 269 227 661 132 15 1 418 14 7 90 389 8 197 944 | 363 4 724 16 672 4 438 3 811 37 235 108 (11 482) 65 870 11 900 11 173 9 702 17 650 30 858 10 122 18 078 17 336 | 0 23 (0) 40 0 63 | 30 934 (5 15 130 741 0 880 880 (0 (0 (0 (0 235 1 367 1 367 496 |
| FIELD OPERATIONS GLOBAL PROGRAMMES EXECUTIVE DIRECTION AND MANAGEMENT DIV INT PROTECTION SERVICES DIV INT PROTECTION SERVICES DIV INT PROTECTION SERVICES DIV INTO SYSTEMS & TELECOMS DEPARTMENT OF OPERATIONS DIV HUMAN RESOURCES MANAGEMENT DIV OF FIN AND ADMIN MANAGEMENT OTHER GLOBAL PROGRAMMES GLOBAL PROGRAMMES OVERALL GLOBAL PROGRAMMES MEADQUARTERS EXECUTIVE DIRECTION AND MANAGEMENT DIV INF PROTECTION SERVICES DIV EXTERNAL RELATIONS DIV EXTERNAL RELATIONS DIV INFO SYSTEMS & TELECOMS DEPARTMENT OF OPERATIONS DIV HUMAN RESOURCES MANAGEMENT DIV OF IN AND ADMIN MANAGEMENT DIV OF SYSTEMS & TELECOMS DEPARTMENT OF OPERATIONS DIV HUMAN RESOURCES MANAGEMENT DIV OF IN AND ADMIN MANAGEMENT GLOBAL SERVICE CENTRE OTHAR ADSCITICE DIV HUMAN RESOURCES DIV HUMAN RESOURCES DIV HUMAN RESOURCES MANAGEMENT DIV OF OPERATIONS DIV HUMAN RESOURCES MANAGEMENT | 657 739 4 791 116 16 635 2 000 11 482 35 025 2 38 12 2 114 | 15 3 18 21 (0) 16 29 181 | 379 9 891 17 218 4 599 32 962 38 617 123 103 790 12 339 11 391 9 750 17 869 30 648 8 985 5 18 540 | 233 176 (66) 1 942 (9) 2 276 (70) (17) (43) (186) 6 3 3 (186) 6 3 3 (167) (1 790) | 16 99 269 227 661 132 15 1 418 14 7 90 389 8 197 944 | 363 4 724 16 672 4 438 13 811 37 235 108 (11 482) 65 870 11 900 11 173 9 702 17 650 30 858 10 122 18 078 17 336 541 | 0 23 (0) 40 0 63 0 | 30 934 (5 15 0 1330 741 0 880 880 (0 235 1 367 496 (0 |
| FIELD OPERATIONS GLOBAL PROGRAMMES EXECUTIVE DIRECTION AND MANAGEMENT DIV INT PROTECTION SERVICES DIV EXTERNAL RELATIONS DIV INFO SYSTEMS & TELECOMS DEPARTMENT OF OPERATIONS DIV HUMAN RESOURCES MANAGEMENT DIV OF IN AND ADMIN MANAGEMENT OTHER GLOBAL PROGRAMMES GLOBAL PROGRAMMES GLOBAL PROGRAMMES DIV INFO ROGRAMMES DEVERTOR DIV EXTERNAL RELATIONS DIV INFO SYSTEMS & TELECOMS DIV EXTERNAL RELATIONS DIV INFO SYSTEMS & TELECOMS DEPARTMENT OF OPERATIONS DIV INFO SYSTEMS & TELECOMS DEVARTMENT OF OPERATIONS DIV HUMAN RESOURCES MANAGEMENT DIV OF FIN AND ADMIN MANAGEMENT DIV ADAL SERVICE CENTRE OTHER HQ SECTIONS STAFF COUNCIL | 657 739 4 791 116 16 635 2 000 11 482 35 025 495 238 12 2 114 2 114 2 2 114 | 15 3 18 21 (0) 16 29 181 15 | 379 9 891 17 218 4 599 32 962 38 617 12 339 11 331 9 750 17 869 30 648 8 8955 18 540 17 787 541 | 233 176 (66) 1 942 (9) 2 276 (70) (17) (17) (13) (186) 6 3 3 (167) (1 790) (3 122) | 16 99 269 227 661 132 15 1 418 14 7 90 389 8 197 944 111 | 363 4 724 16 672 4 438 13 811 37 235 108 (11 482) 65 870 11 900 11 173 9 702 17 650 30 858 10 122 18 078 10 122 18 078 17 336 541 (21 113) | 0 23 (0) 40 0 63 0 | 30 934 (5 15 130 741 0 880 (0 (0 (0 (0 (0 (0 (0 (0 (0 (0 (0 (0 (0 |
| FIELD OPERATIONS GLOBAL PROGRAMMES EXECUTIVE DIRECTION AND MANAGEMENT DIV INT PROTECTION SERVICES DIV EXTERNAL RELATIONS DIV INFO SYSTEMS & TELECOMS DEPARTMENT OF OPERATIONS DIV HUMAN RESOURCES MANAGEMENT DIV OF IN AND ADMIN MANAGEMENT OTHER GLOBAL PROGRAMMES GLOBAL PROGRAMMES MEADQUARTERS EXECUTIVE DIRECTION AND MANAGEMENT DIV INFO SYSTEMS & TELECOMS DIV DE TROGRAMMES GLOBAL PROGRAMMES DIV EXTERNAL RELATIONS DIV INFO SYSTEMS & TELECOMS DIV EXTERNAL RELATIONS DIV INFO SYSTEMS & TELECOMS DIV EXTERNAL RELATIONS DIV INFO SYSTEMS & TELECOMS DIV HUMAN RESOURCES MANAGEMENT DIV OF FIN AND ADMIN MANAGEMENT DIV AD OPERATIONS DIV HUMAN RESOURCES MANAGEMENT DIV OF FIN AND ADMIN MANAGEMENT GLOBAL SERVICE CENTRE OTHER HQ SECTIONS | 657 739 4 791 116 16 635 2 000 11 482 35 025 495 238 12 2 114 2 114 2 2 157 25 615 | 15 3 18 21 (0) 16 29 181 | 379 9 891 17 218 4 599 32 962 38 617 123 103 790 11 391 9 750 17 869 30 648 8 8955 18 540 17 787 | 233 176 (66) 1 942 (9) 2 276 (70) (17) (43) (186) 6 3 3 (186) 6 3 3 (167) (1 790) | 16 99 269 227 661 132 15 1 418 14 7 90 389 8 197 944 | 363 4 724 16 672 4 438 13 811 37 235 108 (11 482) 65 870 11 900 11 173 9 702 17 650 30 858 10 122 18 078 17 336 541 (21 113) 106 248 | 0 23 (0) 40 0 63 0 | 30 934 (5 15 13 130 741 0 880 (0 (0 (0 (0 (0 (0 (0 (0 (0 (0 (0 (0 (0 |
| FIELD OPERATIONS GLOBAL PROGRAMMES EXECUTIVE DIRECTION AND MANAGEMENT DIV INT PROTECTION SERVICES DIV EXTERNAL RELATIONS DIV INFO SYSTEMS & TELECOMS DEPARTMENT OF OPERATIONS DIV HUMAN RESOURCES MANAGEMENT DIV OF FIN AND ADMIN MANAGEMENT OTHER GLOBAL PROGRAMMES GLOBAL PROGRAMMES OVERALL GLOBAL PROGRAMMES DIV INT PROTECTION AND MANAGEMENT DIV INT PROTECTION SERVICES DIV INTO SYSTEMS & TELECOMS DIV INFO SYSTEMS & TELECOMS DIV FIN AND ADMIN MANAGEMENT DIV OF | 657 739 4 791 116 16 635 2 000 11 482 35 025 495 2 38 12 2 114 2 114 2 2 157 2 25 615 12 900 | 15 3 18 21 (0) 16 29 181 15 | 379 9 891 17 218 4 599 32 962 38 617 123 103 790 12 339 11 391 9 750 17 869 30 648 8 8945 18 540 17 787 541 127 849 | 233 176 (66) 1 942 (9) 2 276 (70) (17) (17) (13) (186) 6 3 3 (167) (1 790) (3 122) | 16 99 269 227 661 132 15 1 418 14 7 90 389 8 197 944 111 | 363 4 724 16 672 4 438 13 811 37 235 108 (11 482) 65 870 11 900 11 173 9 702 17 650 30 858 10 122 18 078 17 336 541 (21 113) 106 248 (12 901) | 0 23 (0) 40 0 63 0 (0) | 30 934 (5 15 15 13 0 1330 741 0 880 (0 235 1 367 1 367 1 496 (0 (0 (1 496 (1 1478)(1 |
| FIELD OPERATIONS GLOBAL PROGRAMMES EXECUTIVE DIRECTION AND MANAGEMENT DIV INT PROTECTION SERVICES DIV EXTERNAL RELATIONS DIV INFO SYSTEMS & TELECOMS DEPARTMENT OF OPERATIONS DIV HUMAN RESOURCES MANAGEMENT DIV FIN AND ADMIN MANAGEMENT OTHER GLOBAL PROGRAMMES GLOBAL PROGRAMMES MEADQUARTERS EXECUTIVE DIRECTION AND MANAGEMENT DIV INFO SYSTEMS & TELECOMS DIV DE PROGRAMMES BLOBAL PROGRAMMES DIV EXTERNAL RELATIONS DIV INFO SYSTEMS & TELECOMS DIV EXTERNAL RELATIONS DIV INFO SYSTEMS & TELECOMS DIV EXTERNAL RELATIONS DIV INFO SYSTEMS & TELECOMS DIV HUMAN RESOURCES MANAGEMENT DIV OF FIN AND ADMIN MANAGEMENT MEADQUARTERS OVERALL HEADQUARTERS | 657 739 4 791 116 16 635 2 000 11 482 35 025 495 238 12 2 114 2 114 2 2 157 25 615 | 15 3 18 21 (0) 16 29 181 15 | 379 9 891 17 218 4 599 32 962 38 617 12 339 11 331 9 750 17 869 30 648 8 8955 18 540 17 787 541 | 233 176 (66) 1 942 (9) 2 276 (70) (17) (17) (13) (186) 6 3 3 (167) (1 790) (3 122) | 16 99 269 227 661 132 15 1 418 14 7 90 389 8 197 944 111 | 363 4 724 16 672 4 438 13 811 37 235 108 (11 482) 65 870 11 900 11 173 9 702 17 650 30 858 10 122 18 078 17 336 541 (21 113) 106 248 | 0 23 (0) 40 0 63 0 | 1 060 30 934 (5 15 15 130 741 0 130 741 0 (0 (0 (0 (0 (0 (0 (0 (0 (0 (0 (0 (0 (|

| | | (in thousands of | United States D | ollars) | | | | |
|------------------------------------|----------------------------------|-------------------------|-----------------------------|---------------------------------|--|----------------------|-----------------------------------|-----------------------------|
| | | | | | | | Anne | x to Statement I |
| UN REGULAR BUDGET FUND | Current Year Contributions | Miscellaneous Income | Current Year Expenditure | Adjustments to Prior Year | Cancellations Prior Year Obligations | Transfers to/from | Balance - Beginning of Year | Balance - End of Year |
| | | | | | | | | |
| HEADQUARTERS | | | | | | | | |
| EXECUTIVE DIRECTION AND MANAGEMENT | | | 5 661 | | | | (13 209) | (18 870) |
| DIV EXTERNAL RELATIONS | | | 6 581 | | | | (24 370) | (30 951) |
| DIV INFO SYSTEMS & TELECOMS | | | 5 125 | | | | (20 962) | (26 087) |
| DEPARTMENT OF OPERATIONS | | | | | | | (9 970) | (9 970) |
| DIV HUMAN RESOURCES MANAGEMENT | | | 5 042 | | | | (24 389) | (29 430) |
| DIV OF FIN AND ADMIN MANAGEMENT | | | 11 445 | | | | (42 658) | (54 104) |
| HEADQUARTERS OVERALL | 33 854 | | | | | | 134 783 | 168 637 |
| HEADQUARTERS | 33 854 | | 33 854 | | | | (775) | (775) |
| UNEARMARKED | | | | | | | 775 | 775 |
| TOTAL UN REGULAR BUDGET FUND | 33 854 | | 33 854 | | | | (0) | (0) |

| | (in t | thousands of U | nited States Do | ollars) | | | Anne | ex to Statement |
|---|----------------------------------|-------------------------|--------------------------------|---------------------------------|--|----------------------|-----------------------------------|-----------------------------|
| JUNIOR PROFESSIONAL OFFICERS FUND | Current Year Contributions | Miscellaneous Income | Current Year Expenditure | Adjustments to Prior Year | Cancellations Prior Years' Obligations | Transfers to/from | Balance - Beginning of Year | Balance - End of Year |
| FIELD OPERATIONS | | | | | | | | |
| <u>AFRICA</u> <u>WEST AFRICA</u> | | | | | | | | |
| WEST AFRICA OVERALL | | | | | | | (57) | (57) |
| COTE D'IVOIRE | | | 455 | | | (10) | (44) | (44) (768) |
| GHANA GUINEA | | | 155 67 | | | (19) (8) | (595) (465) | (541) |
| SENEGAL | | | 298 | | 3 | (36) | (400) | (731 |
| SIERRA LEONE | | | 500 | | 3 | (00) | (123) (1 684) | (123) |
| WEST AFRICA EAST AND HORN OF AFRICA | | | 520 | | 3 | (62) | (1 684) | (2 264 |
| EAST & HORN OF AFRICA OVERALL | | | | | | | (122) | (122 |
| DJIBOUTI ERITREA | | | | | | | (81) | (81 |
| ETHIOPIA | | | 641 | | | (77) | (96) (2 215) | (96 (2 933 |
| KENYA | | | 684 | | | (82) | (1 627) | (2 393 |
| SOMALIA | | | 107 | | | (13) | (289) | (408 |
| SUDAN UGANDA | | | 488 491 | | | (59) (59) | (700) (1 335) | (1 246 (1 885 |
| EAST AND HORN OF AFRICA | | | 2 410 | | | (289) | (6 465) | (9 164 |
| CENTRAL AFRICA AND GREAT LAKES | | | | | | | | |
| CENTRAL AFRICA & GREAT LAKES | | | 00 | | | (10) | (16) | (16 |
| BURUNDI CAMEROON | | | 80 95 | | | (10) (11) | (117) (127) | (206 |
| CHAD | | | 197 | | | (24) | (446) | (667 |
| THE REPUBLIC OF THE CONGO | | | | | | | (283) | (283 |
| DEMOCRATIC REP OF THE CONGO RWANDA | | | 162 7 | | | (19) (1) | (219) (306) | (400 (313 |
| UNITED REPUBLIC OF TANZANIA | | | 348 | | | (42) | (1 244) | (1 634 |
| CENTRAL AFRICA AND GREAT LAKES | | | 889 | | | (107) | (2 756) | (3 752 |
| SOUTHERN AFRICA SOUTHERN AFRICA OVERALL | | | | | | | (21) | (24 |
| ANGOLA | | | | | | | (21) (512) | (21) |
| MALAWI | | | 84 | | | (10) | (122) | (216 |
| MOZAMBIQUE | | | 0 | | | (0) | (284) | (284 |
| NAMIBIA SOUTH AFRICA | | | 170 | | | (20) | (28) (512) | (28) |
| ZAMBIA | | | 88 | | | (20) | (611) | (710) |
| ZIMBABWE | | | 102 | | | (12) | (253) | (368) |
| SOUTHERN AFRICA AFRICA | | | 444 4 263 | | 2 | (53) (512) | (2 343) (13 249) | (2 840) (18 021) |
| MIDDLE EAST AND NORTH AFRICA | | | 4200 | | | (012) | (10 240) | (10 021) |
| MIDDLE EAST AND NORTH AFRICA OVERALL | | | | | | | (47) | (47 |
| <u>NORTH AFRICA</u> ALGERIA | | | 47 | | | (6) | (193) | (246 |
| LIBYAN ARAB JAMAHIRIYA | | | 73 | | | (8) | (193) | (176 |
| MAURITANIA | | | 91 | | | (11) | (214) | (317 |
| MOROCCO | | | 66 | | | (8) | (43) | (116 |
| NORTH AFRICA MIDDLE EAST | | | 277 | | | (33) | (545) | (855 |
| EGYPT | | | 142 | | | (17) | (366) | (526) |
| ISRAEL | | | 48 | | | (6) | | (53 |
| JORDAN LEBANON | | | 211 37 | | | (25) (4) | (249) | (485 (41 |
| SYRIAN ARAB REPUBLIC | | | 85 | | | (10) | (121) | (216 |
| YEMEN | | | 4 | | | (1) | (232) | (236 |
| MIDDLE EAST MIDDLE EAST AND NORTH AFRICA | | | 527 | | | (63) | (968) | (1 558 |
| ASIA AND THE PACIFIC | | | 804 | | | (96) | (1 559) | (2 460 |
| ASIA AND PACIFIC OVERALL | | | | | | | (58) | (58 |
| SOUTH ASIA | | | | | | | | |
| BANGLADESH INDIA | | | 88 52 | | | (11) (6) | (185) (336) | (284 (394 |
| NEPAL | | | 380 | | | (46) | (336) (920) | (1 345 |
| SRI LANKA | | | 160 | | | (19) | (599) | (779 |
| SOUTH ASIA | | <u> </u> | 680 | | | (82) | (2 040) | (2 802 |
| EAST ASIA AND THE PACIFIC CAMBODIA | | | 37 | | | (4) | (259) | (300 |
| CHINA | | | 76 | | | (9) | (445) | (531 |
| INDONESIA | | | | | | | (1) | (1 |
| MALAYSIA | | | 91 | | | (11) | (171) | (273 (466 |
| MYANMAR THAILAND | | | 6 170 | (3) | | (1) (20) | (459) (1 094) | (466 (1 288 |
| EAST ASIA AND THE PACIFIC | | | 380 | (3) | | (46) | (2 430) | (2 859 |
| SOUTH-WEST ASIA | | | | | | | | |
| AFGHANISTAN ISLAMIC REPUBLIC OF IRAN | | | 303 90 | | | (36) (11) | (866) (246) | (1 205 (347 |
| PAKISTAN | | | 38 | | | (11) | (141) | (347) |
| SOUTH-WEST ASIA ASIA AND THE PACIFIC | | | 431 | | | (52) | (1 253) | (1 735 |
| | | | 1 491 | (3) | • | (179) | (5 781) | (7 454 |

| | (in t | housands of Ur | nited States Do | llars) | | | Anne | x to Statement |
|---|----------------------------------|-------------------------|--------------------------------|---------------------------------|--|-------------------------------|--|---|
| JUNIOR PROFESSIONAL OFFICERS FUND | Current Year Contributions | Miscellaneous Income | Current Year Expenditure | Adjustments to Prior Year | Cancellations Prior Years' Obligations | Transfers to/from | Balance - Beginning of Year | Balance - End of Year |
| EUROPE | Ì | | - | | | | | |
| EUROPE OVERALL | | | | | | | (104) | (104) |
| EASTERN EUROPE | | | | | | | | |
| ARMENIA AZERBAIJAN | | | 138 | | | (17) | (68) (477) | (68) (631) |
| GEORGIA | | | 99 | | | (17) | (244) | (355) |
| RUSSIAN FEDERATION | | | 273 | | | (33) | (1 023) | (1 328) |
| EASTERN EUROPE | | | 510 | | | (61) | (1 812) | (2 383) |
| CENTRAL EUROPE | | | | | | | | |
| CYPRUS CZECH REPUBLIC | | | | | | | (102) (85) | (102 |
| SLOVENIA | | | | | | | (244) | (244 |
| TURKEY | | | 101 | | | (12) | (427) | (541 |
| CENTRAL EUROPE | | | 101 | | | (12) | (858) | (972 |
| WESTERN EUROPE | | | | | | | | |
| BELGIUM SWITZERLAND | | | 105 100 | | | (13) (12) | (47) (251) | (164 (364 |
| WESTERN EUROPE | | | 205 | | | (12) | (298) | (528 |
| SOUTH EASTERN EUROPE | | | | | | (/ | () | (|
| SOUTH EASTERN EUROPE OVERALL | | | | | | | (7) | (7 |
| BOSNIA AND HERZEGOVINA | | | 157 | | | (19) | (935) | (1 111 |
| CROATIA | | | | | | (10) | (41) | (41 |
| MONTENEGRO SERBIA | | | 97 | | | (12) | (89) (343) | (198 (343 |
| THE FYR MACEDONIA | | | | | | | (252) | (252 |
| SOUTH EASTERN EUROPE | | | 254 | | | (30) | (1 667) | (1 951 |
| EUROPE | | | 1 070 | | | (128) | (4 739) | (5 937 |
| AMERICAS | | | | | | | | |
| AMERICAS OVERALL NORTHERN SOUTH AMERICA | | | | | | | (27) | (27 |
| VENEZUELA REGIONAL OFFICE | | | 50 | | | (6) | (429) | (485 |
| ECUADOR | | | 99 | | | (12) | (143) | (253 |
| COLOMBIA | | | 193 | | | (23) | (348) | (564 |
| COSTA RICA | | | 80 | | | (10) | (104) | (193 |
| NORTHERN SOUTH AMERICA | | | 421 | | | (51) | (1 025) | (1 497 |
| CENTRAL AMERICA AND MEXICO MEXICO REGIONAL OFFICE | | | 97 | | | (12) | (38) | (147 |
| CENTRAL AMERICA AND MEXICO | | | 97 | | | (12) | (38) | (147 |
| NORTH AMERICA AND CARIBBEAN | | | | | | | (/ | , |
| UNITED STATES OF AMERICA | | | | | | | (231) | (231 |
| NORTH AMERICA AND CARIBBEAN | | | | | | | (231) | (231 |
| AMERICAS | | | 519 | (2) | | (62) | (1 320) | (1 901 |
| FIELD OPERATIONS GLOBAL PROGRAMMES | | | 8 147 | (3) | 2 | (978) | (26 647) | (35 773 |
| DEPARTMENT OF OPERATIONS | | | 418 | | | (50) | (651) | (1 119 |
| | | | -10 | | 1 | (30) | 37 358 | 51 056 |
| OTHER GLOBAL PROGRAMMES | 13 892 | | | (195) | | | | |
| OTHER GLOBAL PROGRAMMES GLOBAL PROGRAMMES OVERALL | | | | (195) | | | 5 919 | 5 919 |
| OTHER GLOBAL PROGRAMMES GLOBAL PROGRAMMES OVERALL GLOBAL PROGRAMMES | 13 892 13 892 | | 418 | (195) (195) | | (50) | | 5 919 55 855 |
| OTHER GLOBAL PROGRAMMES GLOBAL PROGRAMMES OVERALL GLOBAL PROGRAMMES HEADQUARTERS | | | | (195) | | | 5 919 42 626 | 5 919 55 855 |
| OTHER GLOBAL PROGRAMMES GLOBAL PROGRAMMES OVERALL GLOBAL PROGRAMMES <u>HEADQUARTERS</u> EXECUTIVE DIRECTION AND MANAGEMENT | | | 506 | | | (61) | 5 919 42 626 (1 108) | 5 919 55 855 (1 677 |
| OTHER GLOBAL PROGRAMMES GLOBAL PROGRAMMES OVERALL GLOBAL PROGRAMMES HEADQUARTERS EXECUTIVE DIRECTION AND MANAGEMENT DIV INT PROTECTION SERVICES | | | 506 625 | (195) | | (61) (75) | 5 919 42 626 (1 108) (2 011) | 5 919 55 855 (1 677 (2 711 |
| OTHER GLOBAL PROGRAMMES GLOBAL PROGRAMMES OVERALL GLOBAL PROGRAMMES <u>HEADQUARTERS</u> EXECUTIVE DIRECTION AND MANAGEMENT DIV INT PROTECTION SERVICES DIV EXTERNAL RELATIONS DEPARTMENT OF OPERATIONS | | | 506 | (195) | | (61) | 5 919 42 626 (1 108) | 5 919 55 855 (1 677 (2 711 (3 665 |
| OTHER GLOBAL PROGRAMMES GLOBAL PROGRAMMES OVERALL GLOBAL PROGRAMMES HEADQUARTERS EXECUTIVE DIRECTION AND MANAGEMENT DIV INT PROTECTION SERVICES DIV EXTERNAL RELATIONS DEPARTMENT OF OPERATIONS DIV HUMAN RESOURCES MANAGEMENT | | | 506 625 882 | (195) | | (61) (75) (106) | 5 919 42 626 (1 108) (2 011) (2 677) (2 687) (228) | 5 919 55 855 (1 677 (2 711 (3 665 (3 225 (228 |
| OTHER GLOBAL PROGRAMMES GLOBAL PROGRAMMES OVERALL GLOBAL PROGRAMMES HEADQUARTERS EXECUTIVE DIRECTION AND MANAGEMENT DIV INT PROTECTION SERVICES DIV EXTERNAL RELATIONS DEPARTMENT OF OPERATIONS DIV HUMAN RESOURCES MANAGEMENT DIV OF FIN AND ADMIN MANAGEMENT | | | 506 625 882 | (195) | | (61) (75) (106) | 5 919 42 626 (1 108) (2 011) (2 677) (2 687) (228) (355) | 5 919 55 855 (1 677 (2 711) (3 665 (3 225 (228 (355 |
| OTHER GLOBAL PROGRAMMES GLOBAL PROGRAMMES OVERALL GLOBAL PROGRAMMES HEADQUARTERS EXECUTIVE DIRECTION AND MANAGEMENT DIV INT PROTECTION SERVICES DIV EXTERNAL RELATIONS DEPARTMENT OF OPERATIONS DEPARTMENT OF OPERATIONS DIV HUMAN RESOURCES MANAGEMENT DIV OF FIN AND ADMIN MANAGEMENT HEADQUARTERS OVERALL | | | 506 625 882 481 | (195) (2) | | (61) (75) (106) (58) | 5 919 42 626 (1 108) (2 011) (2 677) (2 687) (228) (355) (0) | 5 919 55 855 (1 677 (2 711) (3 665 (3 225 (355 (355) (0 |
| OTHER GLOBAL PROGRAMMES GLOBAL PROGRAMMES OVERALL GLOBAL PROGRAMMES HEADQUARTERS EXECUTIVE DIRECTION AND MANAGEMENT DIV INT PROTECTION SERVICES DIV EXTERNAL RELATIONS DEPARTMENT OF OPERATIONS DIV HUMAN RESOURCES MANAGEMENT DIV OF FIN AND ADMIN MANAGEMENT | | | 506 625 882 | (195) | | (61) (75) (106) | 5 919 42 626 (1 108) (2 011) (2 677) (2 687) (228) (355) | 5 919 55 855 (1 677 (2 711) (3 665 (3 225 (228 (355 |

| | (in the | ousands of Unit | ted States Dolla | ars) | | | Annex to State | ement I |
|--|-----------------------|-------------------------|----------------------|------------------|-----------------------------|----------------------|----------------------|----------------|
| | Current | | Current | Adjustments | Cancellations | | Balance - | Balance |
| SUPPLEMENTARY PROGRAMMES FUND | Year Contributions | Miscellaneous Income | Year Expenditure | to Prior Year | Prior Years' Obligations | Transfers to/from | Beginning of Year | End of Year |
| | Contributions | income | Experiance | Thorread | obligations | tomoni | orrea | orrear |
| FIELD OPERATIONS | | | | | | | | |
| AFRICA AFRICA OVERALL | 17 577 | | | | | (16 184) | | 1 39 |
| WEST AFRICA | 11 511 | | | | | (10 104) | | 133 |
| WEST AFRICA OVERALL | | | | | | | | |
| COTE D'IVOIRE | 1 123 | | 1 582 | 27 | 11 | (518) | 1 295 | 35 |
| GHANA GUINEA | | | | | | | | |
| LIBERIA | 1 857 | | 2 860 | 776 | | | 457 | 23 |
| NIGERIA | | | | | | | | |
| SENEGAL | 566 | | 1 810 | | 2 | 1 259 | | 1 |
| SIERRA LEONE WEST AFRICA | 3 547 | | 148 6 400 | 803 | 13 | 148 888 | 1 752 | 60 |
| EAST AND HORN OF AFRICA | 5 541 | | 0 400 | 000 | 15 | 000 | 1752 | |
| EAST & HORN OF AFRICA OVERALL | 1 533 | | | | | (1 533) | | |
| DJIBOUTI | 564 | | 961 | | | 423 | | 2 |
| ERITREA ETHIOPIA | 5 009 | | 10 695 | (211) | 282 | 5 663 | 0 | 4 |
| KENYA | 11 668 | | 13 232 | (91) | 186 | 3 039 | 3 | 1 57 |
| SOMALIA | 9 339 | | 14 063 | 47 | 54 | (2 318) | | 98 |
| SUDAN | 67 214 | | 70 793 | 252 | 566 | 7 519 | 9 117 | 13 87 |
| UGANDA EAST AND HORN OF AFRICA | 12 532 107 860 | 4 | 16 838 126 581 | 73 69 | 87 1 176 | 4 369 17 162 | 1 737 18 784 | 1 96 18 47 |
| CENTRAL AFRICA AND GREAT LAKES | | | | | | | | 1 |
| CENTRAL AFRICA & GREAT LAKES | 1 560 | | | | | (1 560) | | |
| COUNTRIES IN CENTRAL AFRICA BURUNDI | 0.007 | | 4 7 4 0 | (0) | | 0.000 | | |
| CAMEROON | 2 627 | | 4 718 442 | (0) | | 2 090 442 | | |
| CENTRAL AFRICAN REPUBLIC | 2 627 | | 1 983 | (43) | 90 | 442 (3) | 303 | 99 |
| CHAD | 10 165 | | 11 330 | 68 | 918 | 132 | 1 080 | 1 03 |
| THE REPUBLIC OF THE CONGO | | | 0 | 19 | | (1 | | 1 |
| DEMOCRATIC REP OF THE CONGO RWANDA | 22 141 | | 25 231 170 | 909 | 344 | (4 727) 170 | 7 300 | 73 |
| UNITED REPUBLIC OF TANZANIA | 19 603 | | 14 709 | 72 | 1 | 223 | (0) | 5 19 |
| CENTRAL AFRICA AND GREAT LAKES | 58 723 | | 58 584 | 1 025 | 1 353 | (3 231) | 8 682 | 7 96 |
| SOUTHERN AFRICA SOUTHERN AFRICA OVERALL | | | | | | (200) | | |
| ANGOLA | 723 | | | 0 | | (723) | | |
| BOTSWANA | | | 574 | | | 574 | | |
| MALAWI | | | 68 | | | 68 | | |
| MOZAMBIQUE | | | 551 | | | 576 | | 2 |
| SOUTH AFRICA ZAMBIA | 142 | | 3 155 844 | 15 | 88 | 3 035 903 | | 2 |
| ZIMBABWE | 2 325 | | 276 | 15 | 00 | (2 046) | | 10 |
| SOUTHERN AFRICA | 3 190 | | 5 468 | 15 | 88 | 2 387 | | 21 |
| AFRICA | 190 897 | 4 | 197 033 | 1 912 | 2 631 | 1 023 | 29 218 | 28 65 |
| MIDDLE EAST AND NORTH AFRICA MIDDLE EAST AND NORTH AFRICA OVERALL | 110 996 | | | | | (106 007) | 292 | 5 28 |
| NORTH AFRICA | 110 330 | | | | | (100 007) | LJL | 520 |
| NORTH AFRICA OVERALL | 1 504 | | 1 374 | 76 | | (200) | 659 | 66 |
| ALGERIA | 602 | | 778 | | | 372 | | 19 |
| LIBYAN ARAB JAMAHIRIYA MAURITANIA | 194 4 579 | | 177 | 520 | 6 | (1.260) | 1 409 | 76 |
| MOROCCO | 4 579 384 | | 4 510 265 | 539 | 0 | (1 260) | 1 409 | 1 |
| TUNISIA | 138 | | 156 | | | 76 | | |
| WESTERN SAHARA (CONF. BUILDING MEASURES) | 2 418 | | 2 792 | | 14 | (0) | | 14 |
| NORTH AFRICA MIDDLE EAST | 9 818 | | 10 052 | 615 | 20 | (1 012) | 3 845 | 3 2 |
| MIDDLE EAST MIDDLE EAST OVERALL | 13 358 | | 3 519 | | 0 | (18 257) | 8 758 | 3 |
| EGYPT | 157 | | 2 004 | 142 | 21 | 1 974 | 0100 | 2 |
| IRAQ | 32 861 | | 50 373 | 756 | 105 | 21 177 | | 4 5 |
| JORDAN | 53 414 | | 44 490 | 291 | 28 | 5 500 | 0 | 9 2 |
| LEBANON SAUDI ARABIA | 533 | | 6 194 394 | 115 | | 5 568 394 | | |
| SYRIAN ARAB REPUBLIC | 27 135 | | 107 019 | 404 | 1 033 | 87 836 | (0) | 93 |
| YEMEN | 4 079 | | 4 811 | (8) | 24 | 1 765 | | 10 |
| | 131 537 | | 218 804 | 1 699 | 1 212 | 100 458 | 8 758 | 24 8 |
| MIDDLE EAST AND NORTH AFRICA ASIA AND THE PACIFIC | 252 351 | 1 | 228 856 | 2 314 | 1 232 | (6 561) | 12 895 | 33 3 |
| ASIA AND THE FACIFIC ASIA AND PACIFIC OVERALL | 1 | | | | | | | |
| SOUTH ASIA | Ì | | | | | | | Ī |
| SOUTH ASIA OVERALL | | | | | | | | |
| BANGLADESH NEPAL | | | 206 109 | | | 206 109 | | |
| SRI LANKA | 313 | | 109 523 | | | 109 263 | | |
| SOUTH ASIA | 313 | İ | 837 | | | 577 | İ | |
| EAST ASIA AND THE PACIFIC | | | | | | | | |
| CHINA | 2 597 | | 3 366 | | | 803 | | |
| | 7 701 | | 6 730 | | | 71 | | 1. |
| INDONESIA MYANMAR | | 1 | | | | 49 | | I '' |
| MYANMAR | 7701 | | 49 | | | 10 | | 1 |
| MYANMAR THAILAND TIMOR LESTE | | | 49 | | | | | |
| MYANMAR THAILAND TIMOR LESTE EAST ASIA AND THE PACIFIC | 10 298 | | 49 10 145 | | | 923 | | 1 |
| MYANMAR THAILAND TIMOR LESTE EAST ASIA AND THE PACIFIC SOUTH-WEST ASIA | | | | | | 923 | | 1 |
| MYANMAR THAILAND TIMOR LESTE EAST ASIA AND THE PACIFIC SOUTH-WEST ASIA SOUTH-WEST ASIA OVERALL | | | | | | 923 | | 1 |
| MYANMAR THAILAND TIMOR LESTE EAST ASIA AND THE PACIFIC SOUTH-WEST ASIA SOUTH-WEST ASIA OVERALL AFGHANISTAN | | | 10 145 | 8 | 57 | | | 1 |
| MYANMAR THAILAND TIMOR LESTE EAST ASIA AND THE PACIFIC SOUTH-WEST ASIA SOUTH-WEST ASIA OVERALL | | | | 8 | 57 1 | 923 642 (598) | 635 | 21 |
| MYANMAR THAILAND TIMOR LESTE EAST ASIA AND THE PACIFIC SOUTH-WEST ASIA SOUTH-WEST ASIA OVERALL AFGHANISTAN ISLAMIC REPUBLIC OF IRAN | 10 298 | | 10 145 705 | | 57 1 58 58 | 642 | 635 635 | 2 |

| | (in the | ousands of Unit | ed States Dolla | ars) | | | | |
|------------------------------------|----------------------------------|-------------------------|--------------------------------|---------------------------------|--|----------------------|-----------------------------------|-----------------------------|
| | - | | | | | | Annex to State | |
| SUPPLEMENTARY PROGRAMMES FUND | Current Year Contributions | Miscellaneous Income | Current Year Expenditure | Adjustments to Prior Year | Cancellations Prior Years' Obligations | Transfers to/from | Balance - Beginning of Year | Balance - End of Year |
| | Contributions | income | Experiantare | Therrea | Obligations | 10/110111 | or rear | orrea |
| EUROPE | | | | | | | | |
| EASTERN EUROPE | | | | | | | | |
| ARMENIA | | | 939 | | | 939 | | |
| GEORGIA | 17 226 | | 15 542 | | | (397) | | 1 286 |
| RUSSIAN FEDERATION | | | 387 | | | 387 | | |
| EASTERN EUROPE | 17 226 | | 16 868 | | | 929 | | 1 286 |
| CENTRAL EUROPE | | | | | | | | |
| CYPRUS | | | | | | | | |
| TURKEY | 859 | | 2 105 | 1 | | 1 245 | | |
| CENTRAL EUROPE | 859 | | 2 105 | 1 | | 1 245 | | 0 |
| WESTERN EUROPE | | | | | | | | |
| BELGIUM | | | | | | | | |
| GERMANY | | | | | | | | |
| UNITED KINGDOM | | | | | | | | |
| WESTERN EUROPE | | | | | | | | |
| EUROPE | 18 085 | | 18 973 | 1 | | 2 175 | | 1 287 |
| AMERICAS | | | | - | | | | |
| NORTHERN SOUTH AMERICA | | | | | | | | |
| COLOMBIA | 15 680 | | 16 239 | 209 | 2 | (6) | 2 389 | 2 034 |
| NORTHERN SOUTH AMERICA | 15 680 | | 16 239 | 200 | 2 | (6) | 2 389 | 2 034 |
| SOUTHERN SOUTH AMERICA | | | | | | (7 | | |
| ARGENTINA REGIONAL OFFICE | | | 623 | 2 | | 621 | | |
| BRAZIL | | | 1 000 | (2) | 2 | 1 011 | | 11 |
| SOUTHERN SOUTH AMERICA | | | 1 623 | (1) | 2 | 1 632 | | 11 |
| AMERICAS | 15 680 | | 17 862 | 209 | 4 | 1 626 | 2 389 | 2 045 |
| FIELD OPERATIONS | 500 283 | 4 | 484 424 | 4 456 | 3 924 | (192) | 45 137 | 69 188 |
| GLOBAL PROGRAMMES | | | | | | | | |
| DIV INT PROTECTION SERVICES | | | 1 853 | | | 1 853 | | |
| DEPARTMENT OF OPERATIONS | 5 634 | | 3 288 | 368 | 64 | (3 041) | 3 449 | 3 186 |
| OTHER GLOBAL PROGRAMMES | 37 524 | | | | | (37 524) | | (0 |
| GLOBAL PROGRAMMES OVERALL | | | | | | (01 0= 1) | | (- |
| GLOBAL PROGRAMMES | 43 158 | | 5 141 | 368 | 64 | (38 712) | 3 449 | 3 186 |
| HEADQUARTERS | | | | | | | | |
| EXECUTIVE DIRECTION AND MANAGEMENT | | | | | | | | |
| DEPARTMENT OF OPERATIONS | 326 | | 3 224 | | | 3 128 | | 230 |
| DIV HUMAN RESOURCES MANAGEMENT | 020 | | | | | 2 120 | | 200 |
| DIV OF FIN AND ADMIN MANAGEMENT | | | 160 | | | 160 | | |
| HEADQUARTERS OVERALL | | | 100 | | | 100 | | |
| | | | | | | | | |
| HEADQUARTERS | 326 | | 3 384 | | | 3 288 | | 230 |

DETAILED STATEMENT OF ASSETS, LIABILITIES, AND RESERVES AND FUND BALANCES by Fund/EXCOM Region/Country/Territory as at 31 December 2008 (in thousands of United States Dollars)

| | (in tho | usands of United S | tates Dollars) | | | ٨ | nex to Statement |
|---|--|---|---|---|--|--|--|
| | | ASSETS | | | LIAE | BILITIES | inex to statement |
| | | Accounts | | | Accounts | | Total |
| ANNUAL PROGRAMME FUND | Cash and | Receivable | | Unliquidated | Payable | Reserves and | Liabilities |
| | Term Deposits | and | Total Assets | Obligations | and Other | Fund Balances | Reserves and |
| | | Other Assets | | - | Liabilities | | Fund Balances |
| | | | | | | | |
| FIELD OPERATIONS | | | | | | | |
| AFRICA | | | | | | | |
| WEST AFRICA | | | | | | | |
| WEST AFRICA OVERALL | 8 856 | 150 | 9 006 | 101 | (36) | 8 942 | 9 00 |
| BENIN | (24) | 49 | 25 | 26 | (1) | (0) | 2 |
| BURKINA FASO | (2-1) | .0 | 20 | 20 | (.) | (0) | - |
| COTE D'IVOIRE | 29 | 189 | 218 | 202 | (3) | 19 | 21 |
| GAMBIA | (34) | 34 | (0) | 202 | (0) | (0) | (|
| GHANA | (351) | 345 | (5) | 181 | (186) | (0) | |
| GUINEA | 873 | 90 | 964 | 118 | 842 | 4 | 96 |
| LIBERIA | 897 | 507 | 1 404 | 690 | 695 | 20 | 1 40 |
| MALI | (89) | 91 | 2 | 030 | 2 | 20 | 140 |
| NIGERIA | (368) | 185 | (183) | 4 | (226) | 38 | (18 |
| SENEGAL | | 139 | (185) 80 | 42 | (220) 36 | 1 | 8 |
| SENEGAL SIERRA LEONE | (60) (457) | 980 | 523 | 42 | 36 107 | 1 | 52 |
| | | | | 415 | | - | |
| TOGO | (0) | (0) | (1) | | (1) | (0) | |
| | 9 272 | 2 760 | 12 032 | 1 779 | 1 229 | 9 024 | 12 03 |
| WEST AFRICA | 92/2 | 2 760 | 12 032 | 1779 | 1 229 | 9 024 | 12 03 |
| EAST AND HORN OF AFRICA | | | | | | | |
| EAST & HORN OF AFRICA OVERALL | | | | | | | |
| OTHER COUNTRIES IN EAST HORN | 57 | | 57 | 83 | (26) | 0 | 5 |
| DJIBOUTI | 76 | 152 | 229 | 233 | 7 | (11) | 22 |
| ERITREA | (406) | 645 | 239 | 211 | 28 | (0) | 23 |
| ETHIOPIA | 1 734 | 829 | 2 563 | 2 338 | 205 | 19 | 2 56 |
| KENYA | 3 237 | 430 | 3 667 | 3 808 | (116) | (24) | 3 66 |
| SOMALIA | 1 292 | 335 | 1 626 | 480 | 1 159 | (13) | 1 62 |
| SUDAN | 805 | 1 372 | 2 177 | 1 539 | 678 | (39) | 2 17 |
| UGANDA | (42) | 705 | 663 | 423 | 87 | 153 | 66 |
| EAST AND HORN OF AFRICA | 6 753 | 4 468 | 11 221 | 9 114 | 2 022 | 85 | 11 22 |
| CENTRAL AFRICA AND GREAT LAKES | | | | | | | |
| CENTRAL AFRICA & GREAT LAKES | 12 206 | 0 | 12 206 | | | 12 206 | 12 20 |
| COUNTRIES IN CENTRAL AFRICA | 604 | (1) | 604 | 780 | (0) | (177) | 60 |
| BURUNDI | 659 | 741 | 1 400 | 909 | 356 | 136 | 1 40 |
| CAMEROON | 335 | 31 | 365 | 404 | (48) | 10 | 36 |
| CENTRAL AFRICAN REPUBLIC | (134) | 217 | 83 | 33 | 50 | (0) | 8 |
| CHAD | 11 389 | 2 216 | 13 605 | 11 178 | 1 967 | 460 | 13 60 |
| THE REPUBLIC OF THE CONGO | 118 | 45 | 163 | 169 | (6) | 0 | 16 |
| DEMOCRATIC REP OF THE CONGO | 144 | 1 956 | 2 101 | 1 454 | 487 | 160 | 2 10 |
| GABON | (201) | 303 | 102 | | 83 | 19 | 10 |
| RWANDA | 339 | 328 | 667 | 161 | 483 | 23 | 66 |
| UNITED REPUBLIC OF TANZANIA | 486 | 1 564 | 2 050 | 1 080 | 779 | 191 | 2.05 |
| CENTRAL AFRICA AND GREAT LAKES | 25 945 | 7 401 | 33 346 | 16 168 | 4 151 | 13 027 | = • • |
| SOUTHERN AFRICA | 25 545 | | | | | | 33.34 |
| | | | 55 540 | | 4.101 | 10 021 | 33 34 |
| | 1 252 | 07 | | | | | |
| SOUTHERN AFRICA OVERALL | 1 352 | 97 451 | 1 449 | 330 | 0 | 1 120 | 1 44 |
| ANGOLA | (289) | 451 | 1 449 162 | 330 35 | 0 124 | 1 120 2 | 1 44 16 |
| ANGOLA BOTSWANA | (289) 138 | 451 106 | 1 449 162 244 | 330 35 58 | 0 124 185 | 1 120 2 0 | 1 44 16 24 |
| ANGOLA BOTSWANA MALAWI | (289) 138 (10) | 451 106 115 | 1 449 162 244 106 | 330 35 58 4 | 0 124 185 94 | 1 120 2 0 8 | 1 44 16 24 10 |
| ANGOLA BOTSWANA MALAWI MOZAMBIQUE | (289) 138 (10) (39) | 451 106 115 80 | 1 449 162 244 106 41 | 330 35 58 4 6 | 0 124 185 94 52 | 1 120 2 0 8 (18) | 1 44 10 24 10 |
| ANGOLA BOTSWANA MALAWI MOZAMBIQUE NAMIBIA | (289) 138 (10) (39) (60) | 451 106 115 80 61 | 1 449 162 244 106 41 0 | 330 35 58 4 6 10 | 0 124 185 94 52 (10) | 1 120 2 0 8 (18) 0 | 1 44 16 24 10 2 |
| ANGOLA BOTSWANA MALAWI MOZAMBIQUE NAMIBIA SOUTH AFRICA | (289) 138 (10) (39) (60) 24 | 451 106 115 80 61 53 | 1 449 162 244 106 41 0 77 | 330 35 58 4 6 10 14 | 0 124 185 94 52 (10) 59 | 1 120 2 0 8 (18) 0 4 | 1 44 16 24 10 2 |
| ANGOLA BOTSWANA MALAWI MOZAMBIQUE NAMIBIA SOUTH AFRICA ZAMBIA | (289) 138 (10) (39) (60) 24 (1 653) | 451 106 115 80 61 53 1 062 | 1 449 162 244 106 41 0 77 (590) | 330 35 58 4 6 10 14 14 | 0 124 185 94 52 (10) 59 (642) | 1 120 2 0 8 (18) 0 4 (53) | 1 44 16 24 10 4 7 (55 |
| ANGOLA BOTSWANA MALAWI MOZAMBIQUE NAMIBIA SOUTH AFRICA ZAMIBIA ZIMBABWE | (289) 138 (10) (39) (60) 24 (1653) (270) | 451 106 115 80 61 53 1 062 (9) | 1 449 162 244 106 41 0 77 | 330 35 58 4 6 10 14 | 0 124 185 94 52 (10) 59 | 1 120 2 0 8 (18) 0 4 | 1 44 16 24 10 2 5 5 (55 |
| ANGOLA BOTSWANA MALAWI MOZAMBIQUE NAMIBIA SOUTH AFRICA ZAMBIA ZIMBABWE SWAZILAND | (289) 138 (10) (39) (60) 24 (1653) (270) (270) (0) | 451 106 115 80 61 53 1 062 (9) 0 | 1 449 162 244 106 41 0 77 (590) (280) | 330 35 58 4 6 10 14 14 248 | 0 124 185 94 52 (10) 59 (642) (528) | 1 120 2 0 8 (18) 0 4 (53) (0) | 1 44 16 24 10 4 7 (55 (25) |
| ANGOLA BOTSWANA MALAWI MOZAMBIQUE NAMIBIA SOUTH AFRICA ZMBIA ZIMBABWE SWAZILAND SOUTHERN AFRICA | (289) 138 (10) (39) (60) 24 (1653) (270) (0) (807) | 451 106 115 80 61 53 1062 (9) 0 0 2016 | 1 449 162 244 106 41 0 77 (590) (280) 1 209 | 330 35 58 4 6 10 14 14 248 810 | 0 124 185 94 52 (10) 59 (642) (528) (664) | 1 120 2 0 8 (18) 0 4 (53) (0) 1 063 | 1 44 16 24 10 4 7 (55 (25 (25) (25) (25) (25) (25) (25) (|
| ANGOLA BOTSWANA MALAWI MOZAMBIQUE NAMIBIA SOUTH AFRICA ZAMIBIA ZIMBABWE SWAZILAND SOUTHERN AFRICA AFRICA AFRICA | (289) 138 (10) (39) (60) 24 (1653) (270) (270) (0) | 451 106 115 80 61 53 1 062 (9) 0 | 1 449 162 244 106 41 0 77 (590) (280) | 330 35 58 4 6 10 14 14 248 | 0 124 185 94 52 (10) 59 (642) (528) | 1 120 2 0 8 (18) 0 4 (53) (0) | 33 34 1 44 16 24 10 (55 (28 (28 1 22 57 80 |
| ANGOLA BOTSWANA MALAWI MOZAMBIQUE NAMIBIA SOUTH AFRICA ZMBIA ZIMBABWE SWAZILAND SOUTHERN AFRICA | (289) 138 (10) (39) (60) 24 (1653) (270) (0) (807) | 451 106 115 80 61 53 1062 (9) 0 0 2016 | 1 449 162 244 106 41 0 77 (590) (280) 1 209 | 330 35 58 4 6 10 14 14 248 810 | 0 124 185 94 52 (10) 59 (642) (528) (664) | 1 120 2 0 8 (18) 0 4 (53) (0) 1 063 | 1 44 16 24 10 55 (55 (25) 1 20 |
| ANGOLA BOTSWANA MALAWI MOZAMBIQUE NAMIBIA SOUTH AFRICA ZAMIBIA ZIMBABWE SWAZILAND SOUTHERN AFRICA AFRICA AFRICA | (289) 138 (10) (39) (60) 24 (1653) (270) (0) (807) | 451 106 115 80 61 53 1062 (9) 0 0 2016 | 1 449 162 244 106 41 0 77 (590) (280) 1 209 | 330 35 58 4 6 10 14 14 248 810 | 0 124 185 94 52 (10) 59 (642) (528) (664) | 1 120 2 0 8 (18) 0 4 (53) (0) 1 063 | 1 44 10 22 10 50 (50 (20 1 2) |
| ANGOLA BOTSWANA MALAWI MOZAMBIQUE NAMIBIA SOUTH AFRICA ZAMBIA ZIMBABWE SWAZILAND SOUTHERN AFRICA AFRICA AFRICA MIDDLE EAST AND NORTH AFRICA | (289) 138 (10) (39) (60) 24 (1653) (270) (0) (807) | 451 106 115 80 61 53 1062 (9) 0 0 2016 | 1 449 162 244 106 41 0 77 (590) (280) 1 209 | 330 35 58 4 6 10 14 14 248 810 | 0 124 185 94 52 (10) 59 (642) (528) (664) | 1 120 2 0 8 (18) 0 4 (53) (0) 1 063 | 1 44 11 22 11 (55 (55 (22) 57 80 |
| ANGOLA BOTSWANA MALAWI MOZAMBIQUE NAMBIA SOUTH AFRICA ZAMBIA ZIMBABWE SWAZILAND SOUTHERN AFRICA <u>AFRICA</u> <u>MIDDLE EAST AND NORTH AFRICA</u> <u>NORTH AFRICA</u> | (289) 138 (10) (39) (60) 24 (1653) (270) (0) (807) 41163 (214) | 451 106 115 80 61 53 1 062 (9) 0 2 016 16 645 | 1 449 162 244 106 41 0 77 (590) (280) 1 209 57 808 | 330 35 58 4 6 10 14 14 248 810 | 0 124 185 94 52 (10) 59 (642) (528) (664) 6738 | 1 120 2 0 8 (18) 0 4 (53) (0) <u>1 063</u> 23 199 | 1 44 11 22 11 |
| ANGOLA BOTSWANA MALAWI MOZAMBIQUE NAMIBIA SOUTH AFRICA ZAMBIA ZIMBABWE SWAZILAND SOUTHERN AFRICA AFRICA MIDDLE EAST AND NORTH AFRICA MORTH AFRICA OVERALL ALGERIA | (289) 138 (10) (39) (60) 24 (1653) (270) (0) (0) (807) 41 163 | 451 106 115 80 61 53 1062 (9) 0 2016 16645 214 | 1 449 162 244 106 41 0 77 (590) (280) 1 209 57 808 | 330 35 58 4 6 10 14 104 248 810 27 871 | 0 124 185 94 52 (10) 59 (642) (528) (664) 6 738 | 1 120 2 0 8 (18) 0 4 (53) (0) 1 063 23 199 (192) | 1 44 16 22 10 5 (58 (28 1 20 57 8 7 (|
| ANGOLA BOTSWANA MALAWI MOZAMBIQUE NAMBIA SOUTH AFRICA ZAMBIA ZIMBABWE SWAZILAND SOUTH ERN AFRICA AFRICA MIDDLE EAST AND NORTH AFRICA NORTH AFRICA OVERALL | (289) 138 (10) (39) (60) 24 (1653) (270) (0) (807) (807) (214) (214) (214) (26) 35 | 451 106 115 80 61 53 1062 (9) 0 2016 16 645 214 730 | 1 449 162 244 106 41 0 77 (590) (280) 1 209 57 808 (0) 704 46 | 330 35 58 4 6 10 14 104 248 810 27 871 308 | 0 124 185 94 52 (10) 59 (642) (528) (664) 6 738 (0) | 1 120 2 0 8 (18) 0 4 (53) (0) <u>1 063</u> 23 199 (192) (1) | 1 44 16 24 11 (55 (28 1 20 57 8 0 |
| ANGOLA BOTSWANA MALAWI MOZAMBIQUE NAMBIA SOUTH AFRICA ZAMBIA ZIMBABWE SWAZILAND SOUTHERN AFRICA AFRICA MIDLE EAST AND NORTH AFRICA MORTH AFRICA OVERALL ALGERIA NORTH AFRICA OVERALL ALGERIA LIBYAN ARAB JAMAHIRIYA MAURITANIA | (289) 138 (10) (39) (60) 24 (1653) (270) (0) (807) (214) (2214) (2214) (226) 35 (51) | 451 106 115 80 61 53 1062 (9) 0 2016 16645 214 730 11 313 | 1 449 162 244 106 41 0 77 (590) (280) 1209 57 808 (0) 704 46 79 | 330 35 58 4 6 10 14 104 248 810 27 871 308 50 64 | 0 124 185 94 52 (10) 599 (642) (528) (664) 6 738 (0) 588 (3) 20 | 1 120 2 0 8 (18) 0 4 (53) (0) 1 063 23 199 (192) (1) (1) (6) | 1 44 16 24 10 4 5 (55 (55 (26 1 <u>26</u> 57 80 7 7 7 7 |
| ANGOLA BOTSWANA MALAWI MOZAMBIQUE NAMBIA SOUTH AFRICA ZAMBIA ZIMBABWE SWAZILAND SOUTHERN AFRICA AFRICA MIDDLE EAST AND NORTH AFRICA MORTH AFRICA NORTH AFRICA NORTH AFRICA OVERALL ALGERIA | (289) 138 (10) (39) (60) 24 (1653) (270) (0) (00) (807) (41163) (214) (214) (214) (26) 35 (51) (51) (118) | 451 106 115 80 61 53 1062 (9) 0 2016 16645 214 730 11 | 1 449 162 244 106 41 0 77 (590) (280) 1 209 57 808 (0) 704 46 79 13 | 330 35 58 4 6 10 104 248 810 27 871 308 50 | 0 124 185 94 52 (10) 59 (642) (528) (664) 6738 (3) | 1 120 2 0 8 (18) 0 4 (53) (0) 1 063 23 199 (192) (1) (192) (1) (1) (1) (1) (1) | 1 44 16 22 11 2 57 (55 (28 57 80 7(2 57 80 7(2 57 80 7(2 57 80 7(2 57 80 7(2 57 80 7(2 57 80) 7(2 57 80) 7(2 57 80) 7(2 51) 7(2 51) 7(2 51) 7(2 51) 7(7) 7() 7) 7() 7) 7) 7() 7) 7) 7() 7) 7) 7() 7) 7) 7() 7) 7) 7() 7) 7) 7) 7() 7) 7) 7) 7) 7) 7) 7) 7) 7) 7) 7) 7) 7) |
| ANGOLA BOTSWANA MALAWI MOZAMBIQUE NAMIBIA SOUTH AFRICA ZAMBIA ZIMBABWE SWAZILAND SOUTHERN AFRICA AFRICA MIDDLE EAST AND NORTH AFRICA MIDDLE EAST AND NORTH AFRICA MORTH AFRICA NORTH AFRICA OVERALL ALGERIA LIBYAN ARAB JAMAHIRIYA MAURITANIA MOROCCO | (289) 138 (10) (39) (60) 24 (1653) (270) (0) (807) (214) (2214) (2214) (226) 35 (51) | 451 106 115 80 61 53 1062 (9) 0 2016 16 645 214 730 11 130 131 | 1 449 162 244 106 41 0 77 (590) (280) 1209 57 808 (0) 704 46 79 | 330 35 58 4 6 10 14 104 248 810 27 871 308 50 64 | 0 124 185 94 52 (10) 59 (642) (528) (664) 6738 (3) 20 588 (3) 20 5 | 1 120 2 0 8 (18) 0 4 (53) (0) 1 063 23 199 (192) (1) (1) (6) | 1 44 16 24 10 4 7 (55 (25 (25) (25) (25) (25) (25) (25) (|

DETAILED STATEMENT OF ASSETS, LIABILITIES, AND RESERVES AND FUND BALANCES by Fund/EXCOM Region/Country/Territory as at 31 December 2008 (in thousands of United States Dollars)

| | | ASSETS | | | BILITIES | | |
|---|---------------------------|---|--------------|-----------------------------|---|-------------------------------|---|
| ANNUAL PROGRAMME FUND | Cash and Term Deposits | Accounts Receivable and Other Assets | Total Assets | Unliquidated Obligations | Accounts Payable and Other Liabilities | Reserves and Fund Balances | Total Liabilities Reserves a Fund Baland |
| MIDDLE EAST AND NORTH AFRICA | | | | | | | |
| NORTH AFRICA | | | | | | | |
| NORTH AFRICA OVERALL | (214) | | (0) | | (0) | | |
| ALGERIA | (26) | | 704 | 308 | 588 | (192) | |
| LIBYAN ARAB JAMAHIRIYA | 35 | 11 | 46 | 50 | (3) | (1) | |
| MAURITANIA | (51) | | 79 | 64 | 20 | (6) | |
| MOROCCO | (118) | | 13 | 120 | 5 | (112) | |
| TUNISIA WESTERN SAHARA (CONF. BUILDING MEASURES) | (57) 147 | (29) | (57) 117 | 111 | 0 | (57) (0) | |
| NORTH AFRICA | (285) | | 901 | 653 | 617 | (369) | |
| MIDDLE EAST | (200) | | | 000 | • | (000) | |
| MIDDLE EAST OVERALL | (1) | 1 | 0 | | | 0 | |
| EGYPT | (573) | 694 | 121 | 69 | 69 | (17) | |
| IRAQ | 1 346 | 19 | 1 365 | 1 352 | 12 | (0) | |
| ISRAEL | (7) | 78 | 71 | 3 | 37 | 31 | |
| JORDAN | 140 | 131 | 271 | 251 | 20 | 0 | |
| KUWAIT | (47) | 57 | 10 | | 10 | | |
| LEBANON | (675) | | 215 | | 215 | (0) | |
| SAUDI ARABIA | 101 | 211 | 312 | 285 | 27 | 0 | |
| SYRIAN ARAB REPUBLIC | (477) | 922 | 445 | 14 | 431 | 0 | |
| UNITED ARAB EMIRATES | 30 | (13) | 17 | 12 | 5 | (0) | |
| | 1 174 | 172 | 1 346 | 1 332 | 23 | (9) | |
| MIDDLE EAST | 1 012 | 3 162 | 4 173 | 3 318 | 851 | 4 | |
| MIDDLE EAST AND NORTH AFRICA OVERALL | 726 | 4 348 | 5 075 | 3 971 | 1 467 | (364) | |
| ASIA AND THE PACIFIC | | | | | | | |
| SOUTH ASIA | | | | | | _ | |
| BANGLADESH | 389 | 18 | 407 | 318 | 79 | 9 | 1 |
| INDIA NEPAL | 47 306 | 62 317 | 110 | 56 | 53 | 0 | 1 |
| NEPAL SRI LANKA | 306 | 317 511 | 623 2 141 | 600 2 055 | 20 137 | (51) | : |
| SOUTH ASIA | 2 373 | 907 | 3 280 | 3 030 | 290 | (51) | |
| EAST ASIA AND THE PACIFIC | 2 3/3 | 50/ | 5 200 | 3 030 | 230 | (40) | |
| AUSTRALIA | 8 | 18 | 26 | 11 | 15 | (0) | |
| CAMBODIA | (18) | | (12) | 8 | (21) | (0) | |
| CHINA | 122 | 15 | 137 | 41 | 131 | (34) | |
| INDONESIA | 186 | 70 | 256 | 25 | 48 | 182 | |
| JAPAN | 2 | 23 | 25 | 39 | (14) | (0) | |
| MALAYSIA | 71 | 49 | 120 | 107 | 13 | (0) | |
| MONGOLIA | 7 | (7) | 0 | | 0 | (-) | |
| PAPUA NEW GUINEA | 35 | | 51 | 37 | 15 | (0) | |
| PHILIPPINES | (43) | | 15 | 1 | 13 | 0 | |
| REPUBLIC OF KOREA | 14 | | 14 | 11 | 3 | (0) | |
| LAO PEOPLE'S DEMOCRATIC REP. | (0) | 0 | | | | | |
| MYANMAR | 206 | 29 | 235 | 210 | 35 | (11) | |
| SINGAPORE | 69 | | 69 | | 69 | | |
| THAILAND | 154 | 424 | 578 | 412 | 147 | 18 | |
| TIMOR LESTE | (50) | | 28 | 14 | 15 | (0) | |
| VIET NAM | 134 | 83 | 217 | 215 | 2 | 0 | |
| EAST ASIA AND THE PACIFIC | 896 | 862 | 1 759 | 1 132 | 471 | 155 | |
| SOUTH-WEST ASIA | | | | | | | |
| SOUTH-WEST ASIA OVERALL | 2 587 | 1 491 | 4 078 | 664 | (0) | 3 413 | |
| AFGHANISTAN | 1 229 | 801 | 2 030 | 1 878 | 151 | 0 | |
| ISLAMIC REPUBLIC OF IRAN | 1 315 | (915) | 400 | 127 | 272 | 1 | |
| PAKISTAN | 1 530 | 1 642 | 3 172 | 1 772 | 1 452 | (51) | |
| SOUTH-WEST ASIA | 6 661 | 3 019 | 9 680 | 4 441 | 1 875 | 3 363 | |
| CENTRAL ASIA | /*** | | _ | | | _ | |
| CENTRAL ASIA OVERALL | (668) (81) | 668 84 | 0 | 4 | • | 0 | |
| KAZAKHSTAN KYRGYSTAN | (81) | 84 15 | 4 5 | 4 | 0 | (0) 0 | |
| TAJIKISTAN | (9) | | 5 4 | 1 | 4 | 0 | |
| TURKMENISTAN | (20) 93 | 24 25 | 4 | 123 | 4 (4) | 0 | |
| UZBEKISTAN | 93 (3) | | (0) | 123 | (4) | (0) | |
| CENTRAL ASIA | (688) | | 131 | 127 | 4 | 0 | |
| ASIA AND THE PACIFIC | 9 243 | | 14 849 | 8 731 | 2 640 | 3 479 | 1 |
| EUROPE | 5 245 | 3 30/ | 14 049 | 0731 | 2 040 | 5415 | |
| EASTERN EUROPE | | | | | | | |
| EASTERN EUROPE OVERALL | 574 | (567) | 7 | 7 | (0) | (0) | |
| ARMENIA | 5/4 | (507) | 3 | 2 | (0) | (0) | |
| AZERBAIJAN | (8) | | 7 | 4 | 3 | 0 | 1 |
| BELARUS | (195) | | (53) | | 3 | (56) | |
| GEORGIA | (23) | | 393 | 391 | 4 | (00) | |
| REPUBLIC OF MOLDOVA | (162) | | 18 | 9 | 9 | (0) | |
| RUSSIAN FEDERATION | 230 | 287 | 517 | 407 | 94 | 16 | |
| UKRAINE | (175) | | 13 | (1) | 10 | 3 | |
| EASTERN EUROPE | 240 | | 904 | 820 | 124 | (40) | |
| CENTRAL EUROPE | | | | | | (, | |
| OTHER COUNTRIES IN CENT EUROPE | 21 | 1 | 21 | 3 | | 19 | 1 |
| CENT EUROPE AND BALTIC STATES | (1) | 1 | 0 | 5 | 0 | 15 | |
| BULGARIA | (0) | | 20 | | 20 | 0 | |
| CYPRUS | (10) | | (1) | | (1) | Ő | |
| CZECH REPUBLIC | (50) | | (42) | | (42) | 0 | |
| HUNGARY | (0) | | 31 | 27 | (42) | 5 | |
| POLAND | (36) | | (27) | 2 | (29) | 0 | |
| ROMANIA | (164) | | (30) | - | (30) | (0) | |
| SLOVAK REPUBLIC | 30 | (5) | (30) | 13 | (30) | (0) | |
| SLOVENIA | (2) | | 24 | 15 | 1 | (0) | |
| TURKEY | (1 093) | 1 165 | 72 | | 65 | (0) | |
| | | | | | | | |

DETAILED STATEMENT OF ASSETS, LIABILITIES, AND RESERVES AND FUND BALANCES by Fund/EXCOM Region/Country/Territory as at 31 December 2008 (in thousands of United States Dollars)

| | (in tho | usands of United S | States Dollars) | | | | |
|---|---------------------------|---|-----------------|-----------------------------|---|-------------------------------|---|
| | | ASSETS | | | LIAE | BILITIES | nex to Statement II |
| ANNUAL PROGRAMME FUND | Cash and Term Deposits | Accounts Receivable and Other Assets | Total Assets | Unliquidated Obligations | Accounts Payable and Other Liabilities | Reserves and Fund Balances | Total Liabilities Reserves and Fund Balances |
| WESTERN EUROPE | | | | | | | |
| WESTERN EUROPE OVERALL AUSTRIA | (10) | 8 | (1) | | (1) | | (1) |
| BELGIUM | (10) 151 | 88 | (1) 238 | 147 | (1) 89 | 2 | (1) 238 |
| FRANCE | (12) | 68 | 56 | 24 | 32 | (0) | 56 |
| GERMANY GREECE | (73) (22) | 81 15 | 9 (7) | 4 | 5 5 | 0 (12) | 9 (7) |
| IRELAND | (130) | 126 | (5) | | (5) | 0 | (5) |
| ITALY NETHERLANDS | (188) | 487 | 300 5 | 30 | 268 5 | 2 | 300 5 |
| MALTA | 23 | 0 | 23 | 3 | 20 | (0) | 23 |
| PORTUGAL SPAIN | (0) | 18 | (0) 22 | | 22 | (0) (0) | (0) 22 |
| SWEDEN | 20 | (19) | 1 | | 1 | (0) | 1 |
| SWITZERLAND | 11 | 5 | 16 | 10 | 5 | 0 | 16 |
| | (126) | 389 1 270 | 263 920 | 31 248 | 232 679 | 0 (8) | 263 920 |
| SOUTH EASTERN EUROPE | | | | | | | |
| SOUTH EASTERN EUROPE OVERALL ALBANIA | (36) | 36 59 | (2) | 10 | (12) | (0) | (2) |
| ALBANIA BOSNIA AND HERZEGOVINA | (61) (752) | 794 | (3) 42 | 79 | (13) (37) | (0) 0 | (3) 42 |
| CROATIA | (569) | 552 | (16) | | (16) | (0) | (16) |
| MONTENEGRO SERBIA | (81) (541) | 129 680 | 49 139 | 63 140 | (14) 19 | (0) (21) | 49 139 |
| THE FYR MACEDONIA | 107 | 9 | 116 | 121 | (5) | 0 | 116 |
| SOUTH EASTERN EUROPE EUROPE | (1 933) (3 348) | 2 259 5 567 | 326 2 220 | 413 1 526 | (67) 730 | (21) (37) | 326 2 220 |
| AMERICAS | (5 548) | 5 307 | 2 220 | 1 520 | 730 | (37) | 2 220 |
| AMERICAS OVERALL | 1 898 | | 1 898 | | | 1 898 | 1 898 |
| NORTHERN SOUTH AMERICA NORTHERN SOUTH AMERICA OVERALL | 1 230 | | 1 230 | | | 1 230 | 1 230 |
| VENEZUELA REGIONAL OFFICE | 156 | 262 | 418 | 97 | 32 | 289 | 418 |
| PERU | (0) | 0 | | | | | |
| ECUADOR COLOMBIA | (303) (230) | 619 247 | 316 17 | 264 18 | 51 (2) | 1 | 316 17 |
| COSTA RICA | (24) | 43 | 18 | | 17 | 1 | 18 |
| PANAMA NORTHERN SOUTH AMERICA | 50 879 | (10) 1 160 | 40 2 039 | 40 419 | 0 99 | (0) 1 521 | 40 2 039 |
| SOUTHERN SOUTH AMERICA | 015 | 1100 | 2 000 | 413 | 33 | 1 321 | 2 000 |
| SOUTHERN SOUTH AMERICA OVERALL | | | | | | | |
| ARGENTINA REGIONAL OFFICE CHILE | 171 (7) | 60 7 | 231 | 33 | 26 | 172 | 231 |
| BRAZIL | 256 | (44) | 212 | | 217 | (5) | 212 |
| SOUTHERN SOUTH AMERICA CENTRAL AMERICA AND MEXICO | 419 | 24 | 443 | 33 | 244 | 167 | 443 |
| CENTRAL AMERICA OVERALL | | | | | | | |
| MEXICO REGIONAL OFFICE | 151 | 15 | 166 | | 158 | 9 | 166 |
| CUBA GUATEMALA | (0) (4) | 4 | (0) | | | (0) | (0) |
| CENTRAL AMERICA AND MEXICO | 147 | 19 | 166 | | 158 | 9 | 166 |
| NORTH AMERICA AND CARIBBEAN NORTH AMERICA & THE CARIBBEAN | | | | | | | |
| UNITED STATES OF AMERICA | (194) | 6 | (188) | | (190) | 2 | (188) |
| CANADA | 168 | 27 | 195 | 6 | 189 | 0 | 195 |
| NORTH AMERICA AND CARIBBEAN AMERICAS | (26) 3 317 | 33 1 236 | 6 4 553 | 6 457 | (2) 499 | 2 3 597 | 6 4 553 |
| FIELD | 1 060 | | 1 060 | | | 1 060 | 1 060 |
| FIELD OPERATIONS GLOBAL PROGRAMMES | 52 162 | 33 403 | 85 565 | 42 556 | 12 075 | 30 934 | 85 565 |
| EXECUTIVE DIRECTION AND MANAGEMENT | 20 | | 20 | 20 | | 0 | 20 |
| DIV INT PROTECTION SERVICES | 716 | 9 | 725 | 730 | 0 | (5) | 725 |
| DIV EXTERNAL RELATIONS DIV INFO SYSTEMS & TELECOMS | 1 053 2 744 | (0) | 1 052 2 743 | 1 011 2 742 | 27 | 15 0 | 1 052 2 743 |
| DEPARTMENT OF OPERATIONS | 16 338 | 324 | 16 662 | 10 582 | 5 949 | 130 | 16 662 |
| DIV HUMAN RESOURCES MANAGEMENT DIV OF FIN AND ADMIN MANAGEMENT | 981 3 | 72 0 | 1 053 4 | 181 | 131 | 741 0 | 1 053 4 |
| GLOBAL PROGRAMMES OVERALL | 324 | 1 | 325 | 4 | (0) 325 | 0 | 325 |
| GLOBAL PROGRAMMES | 22 178 | 405 | 22 582 | 15 269 | 6 433 | 880 | 22 582 |
| HEADQUARTERS EXECUTIVE DIRECTION AND MANAGEMENT | 600 | 39 | 639 | 655 | (16) | 0 | 639 |
| DIV INT PROTECTION SERVICES | 180 | 12 | 193 | 19 | 143 | 31 | 193 |
| DIV EXTERNAL RELATIONS DIV INFO SYSTEMS & TELECOMS | 246 1 081 | (3) (38) | 243 1 043 | 333 1 035 | (90) 8 | (0) (0) | 243 1 043 |
| DEPARTMENT OF OPERATIONS | 121 | 140 | 261 | 79 | (54) | (0) 235 | 261 |
| DIV HUMAN RESOURCES MANAGEMENT | (31 078) | 10 935 | (20 144) | 113 | (21 624) | 1 367 | (20 144) |
| DIV OF FIN AND ADMIN MANAGEMENT GLOBAL SERVICE CENTRE | 83 771 6 509 | 3 024 1 394 | 86 795 7 903 | 8 525 3 139 | 77 774 4 764 | 496 (0) | 86 795 7 903 |
| OTHER HQ SECTIONS | (4) | 4 | (0) | | | (0) | (0) |
| STAFF COUNCIL HEADQUARTERS OVERALL | (10) (1 407) | 71 | (10) (1 336) | 49 | (10) 93 | (1 478) | (10) |
| HEADQUARTERS | 60 009 | 15 577 | 75 587 | 13 947 | 60 989 | 651 | 75 587 |
| OPERATIONAL RESERVE | (180) | 180 | | | | | |
| | 6 157 | 37 732 | 43 890 | | 15 | 43 874 | 43 890 |
| TOTAL ANNUAL PROGRAMME FUND | 140 325 | 87 298 | 227 623 | 71 773 | 79 511 | 76 339 | 227 623 |

DETAILED STATEMENT OF ASSETS, LIABILITIES, AND RESERVES AND FUND BALANCES by Fund/Region/Country/Territory as at 31 December 2008

| (in thousand | ls of l | Jnited | States | Dollars) | |
|--------------|---------|--------|--------|----------|--|
| | | | | | |

| | | • | | | | | |
|---------------------------------|---------------|--------------|--------------|--------------|-------------|---------------|---------------------|
| | | | | | | Anr | nex to Statement II |
| | | ASSETS | | | LIA | BILITIES | |
| | | Accounts | | | Accounts | | Total |
| UN REGULAR BUDGET FUND | Cash and | Receivable | | Unliquidated | Payable | Reserves and | Liabilities |
| | Term Deposits | and | Total Assets | Obligations | and Other | Fund Balances | Reserves and |
| | | Other Assets | | | Liabilities | | Fund Balances |
| | | | | | | | |
| | | | | | | | |
| UNHCR TOTAL | | | | | | | |
| HEADQUARTERS | | | | | | | |
| EXECUTIVE DIRECTION AND MGT | (18 870) | | (18 870) | | | (18 870) | (18 870) |
| DIV EXTERNAL RELATIONS | (30 951) | | (30 951) | | | (30 951) | (30 951) |
| DIV INFO SYSTEMS & TELECOMS | (26 087) | | (26 087) | | | (26 087) | (26 087) |
| DEPARTMENT OF OPERATIONS | (9 970) | | (9 970) | | | (9 970) | (9 970) |
| DIV HUMAN RESOURCES MGT | (29 430) | | (29 430) | | | (29 430) | (29 430) |
| DIV OF FIN AND ADMIN MANAGEMENT | (54 104) | | (54 104) | | | (54 104) | (54 104) |
| HEADQUARTERS OVERALL | 167 861 | 776 | 168 637 | | | 168 637 | 168 637 |
| HEADQUARTERS | (1 551) | 776 | (775) | | | (775) | (775) |
| UNEARMARKED | 1 551 | (776) | 775 | | | 775 | 775 |
| TOTAL UN REGULAR BUDGET FUND | (0) | | (0) | | | (0) | (0) |

DETAILED STATEMENT OF ASSETS, LIABILITIES, AND RESERVES AND FUND BALANCES by Fund/Region/Country/Territory as at 31 December 2008 (in thousands of United States Dollars)

| | (in thou | usands of Unite | ed States Dolla | rs) | | Ann | ex to Statement |
|--|---------------------------|---|--------------------|-----------------------------|---|-------------------------------|---|
| | | ASSETS | | | LI | ABILITIES | ex to statement |
| JUNIOR PROFESSIONAL OFFICERS FUND | Cash and Term Deposits | Accounts Receivable and Other Assets | Total Assets | Unliquidated Obligations | Accounts Payable and Other Liabilities | Reserves and Fund Balances | Total Liabilities Reserves and Fund Balances |
| | | | | | | | |
| FIELD OPERATIONS | | | | | | | |
| <u>AFRICA</u> <u>WEST AFRICA</u> | | | | | | | |
| WEST AFRICA OVERALL | (57) | | (57) | | | (57) | (57 |
| COTE D'IVOIRE | (44) | | (44) | | | (44) | (44 |
| GHANA | (768) | | (768) | | | (768) | (768 |
| GUINEA | (537) | | (537) | 4 | | (541) | (53) |
| SENEGAL | (731) | | (731) | | | (731) | (73 |
| SIERRA LEONE | (123) | | (123) | | | (123) | (123 |
| | (2 261) | | (2 261) | 4 | | (2 264) | (2 261 |
| EAST AND HORN OF AFRICA EAST & HORN OF AFRICA OVERALL | (122) | | (122) | | | (122) | (122 |
| DJIBOUTI | (81) | | (81) | | | (122) (81) | (122 |
| ERITREA | (96) | | (96) | | | (96) | (96 |
| ETHIOPIA | (2 933) | | (2 933) | | | (2 933) | (2 933 |
| KENYA | (2 393) | | (2 393) | | | (2 393) | (2 393 |
| SOMALIA | (408) | | (408) | | 1 | (408) | (408 |
| SUDAN UGANDA | (1 246) (1 885) | | (1 246) (1 885) | | 1 | (1 246) (1 885) | (1 24) (1 88) |
| EAST AND HORN OF AFRICA | (1 885) | | (1 885) | | | (1 885) | (1 88: |
| CENTRAL AFRICA AND GREAT LAKES | (3.04) | 1 | (3 134) | | | (3 104) | (510 |
| CENTRAL AFRICA & GREAT LAKES | (16) | | (16) | | 1 | (16) | (16 |
| BURUNDI | (206) | | (206) | | 1 | (206) | (206 |
| CAMEROON | (233) | | (233) | | 1 | (233) | (233 |
| CHAD | (667) | | (667) | | | (667) | (66) |
| THE REPUBLIC OF THE CONGO | (283) | | (283) | | | (283) | (283 |
| DEMOCRATIC REP OF THE CONGO | (400) | | (400) | | | (400) | (400 |
| RWANDA UNITED REPUBLIC OF TANZANIA | (313) (1 634) | | (313) (1 634) | | | (313) (1 634) | (313 (1 634 |
| CENTRAL AFRICA AND GREAT LAKES | (3 752) | | (3 752) | | | (3 752) | (3 752 |
| SOUTHERN AFRICA | (5.52) | | (5.5-) | | | (0.00) | (**** |
| SOUTHERN AFRICA OVERALL | (21) | | (21) | | | (21) | (21 |
| ANGOLA | (512) | | (512) | | | (512) | (512 |
| MALAWI | (216) | | (216) | | | (216) | (216 |
| MOZAMBIQUE | (284) | | (284) | | | (284) | (284 |
| NAMIBIA | (28) | | (28) | | | (28) | (28 |
| SOUTH AFRICA ZAMBIA | (702) (710) | | (702) (710) | | | (702) (710) | (702 (710 |
| ZIMBABWE | (368) | | (368) | | | (368) | (368 |
| SOUTHERN AFRICA | (2 840) | | (2 840) | | | (2 840) | (2 840 |
| AFRICA | (18 017) | | (18 017) | 4 | | (18 021) | (18 017 |
| MIDDLE EAST AND NORTH AFRICA | | | | | | | |
| MIDDLE EAST AND NORTH AFRICA OVERALL | (47) | | (47) | | | (47) | (47 |
| NORTH AFRICA | | | | | | | |
| ALGERIA | (246) | | (246) | | | (246) | (246 |
| | (176) | | (176) | | | (176) | (170 |
| MAURITANIA MOROCCO | (317) (116) | | (317) (116) | | | (317) (116) | (317 (116 |
| NORTH AFRICA | (855) | | (855) | | | (855) | (855 |
| MIDDLE EAST | (, | | (***) | | | (****) | |
| EGYPT | (526) | | (526) | | | (526) | (526 |
| ISRAEL | (53) | | (53) | | | (53) | (53 |
| JORDAN | (485) | | (485) | | | (485) | (485 |
| | (41) | | (41) | | 1 | (41) | (41 |
| SYRIAN ARAB REPUBLIC YEMEN | (216) (236) | | (216) (236) | | | (216) (236) | (216 |
| MIDDLE EAST | (1 558) | | (1 558) | | | (1 558) | (1 558 |
| MIDDLE EAST AND NORTH AFRICA | (2 460) | | (2 460) | | | (2 460) | (2 460 |
| ASIA AND THE PACIFIC | | | | | | | |
| ASIA AND PACIFIC OVERALL | (58) | | (58) | | | (58) | (58 |
| SOUTH ASIA | | | | | - | | |
| BANGLADESH | (284) | | (284) | | 1 | (284) | (284 |
| INDIA | (394) | | (394) | | 1 | (394) | (394 |
| NEPAL SRI LANKA | (1 345) (779) | | (1 345) (779) | | | (1 345) (779) | (1 34) (77) |
| SOUTH ASIA | (2 802) | | (779) | | | (2 802) | (2 802 |
| EAST ASIA AND THE PACIFIC | . (2 302) | 1 | (2 002) | | | (2 302) | (2 001 |
| CAMBODIA | (300) | | (300) | | | (300) | (300 |
| CHINA | (531) | | (531) | | | (531) | (53 |
| INDONESIA | (1) | | (1) | | | (1) | (1 |
| MALAYSIA | (273) | | (273) | | 1 | (273) | (27 |
| MYANMAR | (466) | | (466) | | | (466) | (46) |
| THAILAND EAST ASIA AND THE PACIFIC | (1 288) | | (1 288) | | | (1 288) | (1 28 |
| LAST ASIA AND THE PAULING | (2 859) | 1 | (2 859) | | | (2 859) | (2 85 |
| | | 1 | | | | (1 | (1 20 |
| SOUTH-WEST ASIA | (1 205) | | (1 205) | | | | |
| AFGHANISTAN | (1 205) | | (1 205) | | | (1 205) | |
| AFGHANISTAN ISLAMIC REPUBLIC OF IRAN | (347) | | (347) | | | (347) | (34 |
| AFGHANISTAN | | | | | | | (120) (34) (18) (173) |

DETAILED STATEMENT OF ASSETS, LIABILITIES, AND RESERVES AND FUND BALANCES by Fund/Region/Country/Territory as at 31 December 2008 (in thousands of United States Dollars)

| | | ASSETS | | LIABILITIES | | | | | |
|---|---------------------------|-------------------|--------------------|-----------------------------|----------------------|-------------------------------|----------------------------|--|--|
| | | Accounts | | | Accounts | | Total | | |
| JUNIOR PROFESSIONAL OFFICERS FUND | Cash and Term Deposits | Receivable and | Total Assets | Unliquidated Obligations | Payable and Other | Reserves and Fund Balances | Liabilities Reserves an | | |
| | | Other Assets | | | Liabilities | | Fund Balance | | |
| EUROPE | | | | | | | | | |
| EUROPE OVERALL | (104) | | (104) | | | (104) | (1 | | |
| EASTERN EUROPE | | | | | | | • | | |
| ARMENIA | (68) | | (68) | | | (68) | | | |
| AZERBAIJAN | (631) | | (631) | | | (631) | (6 | | |
| GEORGIA | (355) | | (355) | | | (355) | (3 | | |
| RUSSIAN FEDERATION | (1 328) | | (1 328) | | | (1 328) | (1 3 | | |
| EASTERN EUROPE | (2 383) | | (2 383) | | | (2 383) | (2 3 | | |
| CENTRAL EUROPE | | | | | | | | | |
| CYPRUS | (102) | | (102) | | | (102) | (1 | | |
| CZECH REPUBLIC | (85) | | (85) | | | (85) | (| | |
| SLOVENIA | (244) | | (244) | | | (244) | (2 | | |
| TURKEY | (541) | | (541) | | | (541) | (5 | | |
| CENTRAL EUROPE | (972) | | (972) | | | (972) | (9 | | |
| WESTERN EUROPE | | | | | | | | | |
| BELGIUM | (164) | | (164) | | | (164) | (1 | | |
| SWITZERLAND | (364) | | (364) | | | (364) | (3 | | |
| WESTERN EUROPE | (528) | | (528) | | | (528) | (5 | | |
| SOUTH EASTERN EUROPE | (0-0) | | () | | | () | (- | | |
| SOUTH EASTERN EUROPE OVERALL | (7) | | (7) | | | (7) | | | |
| BOSNIA AND HERZEGOVINA | (1 111) | | (1 111) | | | (1 111) | (1 1 | | |
| CROATIA | (41) | | (41) | | | (41) | (| | |
| MONTENEGRO | (198) | | (198) | | | (198) | (1 | | |
| SERBIA | (343) | | (343) | | | (343) | (3 | | |
| THE FYR MACEDONIA | (252) | | (252) | | | (252) | (2 | | |
| SOUTH EASTERN EUROPE | (1 951) | | (1 951) | | | (1 951) | (1 9 | | |
| EUROPE | (5 937) | | (5 937) | | | (5 937) | (5 9 | | |
| AMERICAS | | | · · · · · | | | , , | • | | |
| AMERICAS OVERALL | (27) | | (27) | | | (27) | | | |
| NORTHERN SOUTH AMERICA | | 1 | | | | | | | |
| VENEZUELA REGIONAL OFFICE | (485) | | (485) | | | (485) | (4 | | |
| ECUADOR | (253) | | (253) | | | (253) | (2 | | |
| COLOMBIA | (564) | | (564) | | | (564) | (5 | | |
| COSTA RICA | (193) | | (193) | | | (193) | (1 | | |
| NORTHERN SOUTH AMERICA | (1 497) | | (1 497) | | | (1 497) | (1 4 | | |
| CENTRAL AMERICA AND MEXICO | | | | | | | , | | |
| MEXICO REGIONAL OFFICE | (147) | | (147) | | | (147) | (* | | |
| CENTRAL AMERICA AND MEXICO | (147) | | (147) | | | (147) | (1 | | |
| NORTH AMERICA AND CARIBBEAN | , | | · · · · | | | | , | | |
| UNITED STATES OF AMERICA | (231) | | (231) | | | (231) | (2 | | |
| NORTH AMERICA AND CARIBBEAN | (231) | | (231) | | | (231) | (2 | | |
| AMERICAS | (1 901) | | (1 901) | | | (1 901) | (1 9 | | |
| FIELD OPERATIONS | (35 769) | | (35 769) | 4 | | (35 773) | (35 7 | | |
| GLOBAL PROGRAMMES | (33709) | | (33 7 09) | - | | (33773) | (55 / | | |
| DEPARTMENT OF OPERATIONS | (1 119) | | (1 119) | | | (1 119) | (1 1 | | |
| OTHER GLOBAL PROGRAMMES | 50 917 | 138 | 51 056 | | | 51 056 | 51 (| | |
| GLOBAL PROGRAMMES OVERALL | 5 919 | 150 | 5 919 | | | 5 919 | 59 | | |
| GLOBAL PROGRAMMES OVERALL | 55 717 | 138 | 55 855 | | | 55 855 | 55 8 | | |
| HEADQUARTERS | | 130 | 00 000 | | | 00000 | 55 (| | |
| EXECUTIVE DIRECTION AND MANAGEMENT | (1 668) | | (1 668) | 8 | | (1 677) | (1 4 | | |
| | | | | 8 | | | (16 | | |
| DIV INT PROTECTION SERVICES DIV EXTERNAL RELATIONS | (2 711) (3 665) | | (2 711) (3 665) | | | (2 711) (3 665) | (2 / | | |
| DEPARTMENT OF OPERATIONS | (3 665) (3 225) | | (3 665) | | | (3 665) | (3 2 | | |
| DEPARTMENT OF OPERATIONS DIV HUMAN RESOURCES MANAGEMENT | (3 225) (228) | | (3 225) (228) | | | (3 225) (228) | (3 / | | |
| DIV HUMAN RESOURCES MANAGEMENT DIV OF FIN AND ADMIN MANAGEMENT | (228) (355) | | (228) (355) | | | (228) (355) | (2 | | |
| HEADQUARTERS OVERALL | (355) | | (355) | | | (355) | (- | | |
| HEADQUARTERS OVERALL | | | (11 852) | 8 | | (11 860) | (11 8 | | |
| HEADQUARTERS | | | | | | | | | |
| HEADQUARTERS UNEARMARKED | (11 852) 84 | 213 | 297 | 0 | | 297 | 2 | | |

DETAILED STATEMENT OF ASSETS, LIABILITIES, AND RESERVES AND FUND BALANCES by Fund/Region/Country/Territory as at 31 December 2008 (in thousands of United States Dollars)

| | | | ed States Dollars | - | | | nnex to Statement II |
|--|------------------------------|---|-------------------|-----------------------------|--|---|---|
| SUPPLEMENTARY PROGRAMMES FUND | Cash and Term Deposits | ASSETS Accounts Receivable and Other Assets | Total Assets | Unliquidated Obligations | L Accounts Payable and Other Liabilities | IABILITIES Reserves and Fund Balances | Total Liabilities Reserves and Fund Balances |
| 5/5/ 0.0050 17/01/0 | | | | | | | |
| FIELD OPERATIONS AFRICA | | | | | | | |
| AFRICA OVERALL WEST AFRICA | 1 393 | | 1 393 | | | 1 393 | 1 393 |
| WEST AFRICA OVERALL | (2) | 2 | | | | | |
| COTE D'IVOIRE LIBERIA | 246 397 | 140 (107) | 386 290 | 30 59 | | 356 231 | 386 290 |
| SENEGAL WEST AFRICA | 146 786 | 36 | 146 822 | 129 218 | | 17 604 | 146 822 |
| EAST AND HORN OF AFRICA | | | | | | | |
| DJIBOUTI ETHIOPIA | 388 503 | 133 | 388 636 | 361 588 | | 27 49 | 388 636 |
| KENYA | 2 423 | | 2 423 | 844 | 5 | 1 574 | 2 423 |
| SOMALIA SUDAN | 1 529 16 366 | 1 869 656 | 3 398 17 022 | 2 413 3 147 | | 986 13 875 | 3 398 17 022 |
| UGANDA EAST AND HORN OF AFRICA | 2 308 23 517 | 296 2 954 | 2 604 26 471 | 639 7 991 | 5 | 1 965 18 475 | 2 604 26 471 |
| CENTRAL AFRICA AND GREAT LAKES | | | | | - | | |
| BURUNDI CENTRAL AFRICAN REPUBLIC | 1 386 1 117 | | 1 386 1 117 | 1 386 127 | | 0 990 | 1 386 1 117 |
| CHAD THE REPUBLIC OF THE CONGO | 2 032 19 | 312 | 2 343 19 | 1 311 | | 1 033 19 | 2 343 19 |
| DEMOCRATIC REP OF THE CONGO | 4 948 | 213 | 5 161 | 4 425 | | 736 | 5 161 |
| RWANDA UNITED REPUBLIC OF TANZANIA | 46 6 594 | 57 | 46 6 652 | 46 1 461 | | 5 191 | 46 6 652 |
| CENTRAL AFRICA AND GREAT LAKES | 16 142 | 582 | 16 723 | 8 755 | | 7 969 | 16 723 |
| SOUTHERN AFRICA MALAWI | 34 | | 34 | 34 | | (0) | 34 |
| MOZAMBIQUE SOUTH AFRICA | 25 31 | | 25 31 | 8 | | 25 23 | 25 |
| ZAMBIA | 31 | | 31 | 61 | 114 | 23 161 | 31 |
| ZIMBABWE SOUTHERN AFRICA | 34 461 | | 34 461 | 31 134 | 114 | 3 213 | 34 461 |
| AFRICA | 42 298 | 3 571 | 45 870 | 17 098 | 119 | 28 653 | 45 870 |
| MIDDLE EAST AND NORTH AFRICA MIDDLE EAST AND NORTH AFRICA OVERALL | 5 248 | 33 | 5 281 | | | 5 281 | 5 281 |
| NORTH AFRICA | | | | | | | |
| NORTH AFRICA OVERALL ALGERIA | 705 424 | 0 | 705 424 | 40 227 | | 665 196 | 705 424 |
| LIBYAN ARAB JAMAHIRIYA MAURITANIA | 17 838 | (0) 7 | 17 845 | 82 | | 17 763 | 17 845 |
| MOROCCO | 119 | (0) | 119 | 02 | | 119 | 119 |
| TUNISIA WESTERN SAHARA (CONF. BUILDING MEASURES) | 57 1 440 | 0 | 57 1 440 | 24 | | 57 1 417 | 57 1 440 |
| NORTH AFRICA | 3 600 | 7 | 3 607 | 373 | | 3 234 | 3 607 |
| MIDDLE EAST MIDDLE EAST OVERALL | 2 462 | 3 | 2 465 | 2 124 | | 341 | 2 465 |
| EGYPT | 290 9 050 | | 290 9 054 | 4 527 | | 290 4 527 | 290 9 054 |
| JORDAN | 18 757 | 3 6 | 18 764 | 4 527 9 520 | | 9 243 | 18 764 |
| LEBANON SYRIAN ARAB REPUBLIC | 22 19 206 | 0 | 22 19 206 | 9 812 | 5 | 22 9 389 | 22 19 206 |
| YEMEN | 1 333 | | 1 333 | 284 | | 1 049 | 1 333 |
| MIDDLE EAST MIDDLE EAST AND NORTH AFRICA | 51 120 59 968 | 13 53 | 51 133 60 021 | 26 268 26 641 | 5 | 24 860 33 376 | 51 133 60 021 |
| ASIA AND THE PACIFIC | | | | | | | |
| ASIA AND PACIFIC OVERALL <u>SOUTH ASIA</u> | 0 | (0) | | | | | |
| BANGLADESH NEPAL | 78 16 | | 78 16 | 78 16 | | (0) 0 | 78 16 |
| SRI LANKA | 104 | 81 | 185 | 131 | | 53 | 185 |
| SOUTH ASIA EAST ASIA AND THE PACIFIC | 197 | 81 | 278 | 225 | | 53 | 278 |
| CHINA | 34 | | 34 | | | 34 | 34 |
| MYANMAR EAST ASIA AND THE PACIFIC | 1 051 1 097 | (12) | 1 051 1 085 | 9 9 | | 1 042 1 076 | 1 051 1 085 |
| SOUTH-WEST ASIA SOUTH-WEST ASIA OVERALL | | | | | | | |
| AFGHANISTAN | | | | | | | |
| ISLAMIC REPUBLIC OF IRAN PAKISTAN | 4 7 016 | 60 | 4 7 076 | 3 4 379 | | 1 2 697 | 4 7 076 |
| SOUTH-WEST ASIA | 7 020 | 60 | 7 080 | 4 382 | | 2 699 | 7 080 |
| ASIA AND THE PACIFIC EUROPE | 8 314 | 129 | 8 443 | 4 615 | | 3 828 | 8 443 |
| EASTERN EUROPE CENTRAL EUROPE | 1 458 | | 1 458 | 165 | | 1 293 | 1 458 |
| EUROPE | (7) 1 451 | | (7) 1 451 | 165 | | (7) 1 287 | (7) 1 451 |
| AMERICAS NORTHERN SOUTH AMERICA | | | | | | | |
| COLOMBIA | 2 041 | (6) | 2 034 | | | 2 034 | 2 034 |
| NORTHERN SOUTH AMERICA SOUTHERN SOUTH AMERICA | 2 041 | (6) | 2 034 | | | 2 034 | 2 034 |
| ARGENTINA REGIONAL OFFICE | 3 | | 3 | 6 | | (3) | 3 |
| BRAZIL SOUTHERN SOUTH AMERICA | 24 27 | | 24 | 10 16 | | 14 11 | 24 |
| AMERICAS | 2 068 | (6) | 2 061 | 16 | | 2 045 | 2 061 |
| FIELD OPERATIONS GLOBAL PROGRAMMES | 114 100 | 3 747 | 117 847 | 48 535 | 123 | 69 188 | 117 847 |
| DIV INT PROTECTION SERVICES | 8 | | 8 | 8 | | (0) | 8 |
| DEPARTMENT OF OPERATIONS OTHER GLOBAL PROGRAMMES | 2 497 (278) | 1 278 | 2 498 (0) | 125 | (813) | 3 186 (0) | 2 498 (0) |
| GLOBAL PROGRAMMES OVERALL GLOBAL PROGRAMMES | 734 2 961 | 279 | 734 3 241 | 133 | 734 (79) | | 734 3 241 |
| HEADQUARTERS | 2 961 | 2/9 | 3 241 | 133 | (79) | 3 186 | 3 241 |
| DEPARTMENT OF OPERATIONS HEADQUARTERS | 230 230 | | 230 230 | | | 230 230 | 230 230 |
| OVERALL | (24 263) | 24 263 | 0 | | | 0 | 0 |
| TOTAL SUPPLEMENTARY PROGRAMMES FUND | 93 028 | 28 290 | 121 318 | 48 668 | 45 | 72 605 | 121 318 |

Appendix

2008 Extrabudgetary in-kind donations to UNHCR in thousands of United States Dollars

| DONOR | AMOUNT |
|--------------------------------------|--------|
| Government of Germany | 4,360 |
| Government of Hungary | 195 |
| Government of Ireland | 218 |
| Government of Japan | 100 |
| Government of Norway | 2,260 |
| Government of Poland | 27 |
| Government of Spain | 432 |
| Government of Sweden | 2,014 |
| Brit Olam, Israël | 4 |
| Fuji Optical Co. Limited, Japan | 146 |
| Japan Relief Clothing Center, Japan | 3 |
| Lutheran World Relief, United States | 373 |
| Manpower Inc, United Kingdom | 117 |
| Mitsui OSK Lines Ltd, Japan | 5 |
| Moulinsart SA, Belgium | 224 |
| Procter and Gamble, Japan | 222 |
| Sony Corp, Japan | 27 |
| Yanmar Co. Ltd, Japan | 151 |
| TOTAL | 10,878 |

Notes to the financial statements

Note 1: Office of the United Nations High Commissioner for Refugees and its activities.

The Office of the United Nations High Commissioner for Refugees (UNHCR) was established by the General Assembly in its resolution 319 A (IV) of 3 December 1949. Its Statute was approved by the Assembly in resolution 428 (V) of 14 December 1950.

The overall objectives of UNHCR are to provide international protection to refugees and to seek durable solutions to refugee problems. UNHCR seeks to safeguard the fundamental principles of asylum and *non-refoulement* and to ensure that the basic rights of refugees are respected and that they are treated in a dignified and humane manner. UNHCR has also developed, at the request of the General Assembly and the Governments concerned, substantial material assistance programmes to meet refugee needs. Subsequent resolutions of the General Assembly, the Economic and Social Council and the Executive Committee of UNHCR have called on the Office, in the context of its basic mandate, to assist other groups of persons regarded as falling within the concern of the High Commissioner. In complex humanitarian emergencies, UNHCR also contributes to the provision of humanitarian assistance.

The High Commissioner reports annually to the General Assembly through the Economic and Social Council. An Executive Committee of the High Commissioner's Programme was established pursuant to General Assembly resolution 1166 (XII) of 26 November 1957 to advise the High Commissioner in the exercise of his/her functions and to approve the use of voluntary funds made available to the High Commissioner. The annual cycle of meetings of the Executive Committee consists of one annual plenary session and a number of inter-sessional meetings of a Standing Committee of the Whole. In 2008 the Executive Committee consisted of 76 member countries. Each year, the report on the session of the Executive Committee is submitted to the General Assembly as an addendum to the annual report of the High Commissioner.

Note 2: Summary of significant accounting policies

(a) <u>Basis of presentation</u>

The UNHCR voluntary funds accounts are maintained in accordance with the Financial Rules for Voluntary Funds administered by the High Commissioner (A/AC.96/503/Rev.8, dated 25 October 2007), approved by the Executive Committee at its fifty-eighth session, hereafter referred to as the Financial Rules. The financial statements and schedules also conform to the common accounting standards for the United Nations system, as noted by the General Assembly in its resolution 48/216C (A/48/530 of 29 October 1993) and as subsequently revised.

The financial year for the voluntary funds administered by the High Commissioner for Refugees is from 1 January to 31 December.

(b) <u>Fund grouping</u>

The accounts of UNHCR are maintained on a "fund accounting" basis. Separate funds for general and special purposes are established in accordance with the Financial Rules.

Each fund is maintained as a distinct financial and accounting entity with separate selfbalancing double-entry groups of accounts. Separate financial statements are prepared for each fund or for a group of funds of the same nature.

Transfers within the same fund, or allocations between different funds can be authorized by the High Commissioner, in accordance with the Financial Rules.

Funds reported in the accounts are the following:

(i) The *Working Capital and Guarantee Fund* has an established ceiling of \$50 million approved by the Executive Committee, and is maintained by income from interest on invested funds and savings from prior years' programmes. The Fund is utilized to replenish the Annual Programme Fund and to meet essential payments for projects pending receipt of contributions pledged or anticipated;

(ii) The *Annual Programme Fund* covers the financial requirements that are approved annually by the Executive Committee for programmed activities for individual country or areas and for certain costs incurred by Headquarters. It also includes operational reserves from which the High Commissioner may make allocations to other parts of the annual programme budget and to supplementary programmes;

(iii) The *United Nations Regular Budget Fund* covers staff and other management and administration costs as determined under the Statute of the Office (General Assembly Resolution 428 (V), Art. 20);

(iv) The *Supplementary Programmes Fund* accounts for monies available for activities arising after the approval of the annual programme budget, and which cannot be fully met from the operational reserve. When supplementary programmes become part of the annual programme budget, the respective balances of the supplementary programmes are transferred to the Annual Programme Fund. Seven per cent of all contributions towards the supplementary programme budget are transferred to the Annual Programme Fund to cover administrative costs in support of the supplementary programmes;

(v) The *Junior Professional Officers Fund* covers financial activities exclusively allocated for the recruitment, training and development of young professionals sponsored by various Governments;

(vi) The *Staff Benefits Fund* covers financial activities related to end-of-service accrued benefits liabilities in respect of after-service health insurance, accrued annual leave and repatriation entitlements as well as provisions and expenditure arising from the Voluntary Separation programme of 2008;

(vii) The *Medical Insurance Plan* was established by the General Assembly at its forty-first session in accordance with United Nations staff regulation 6.2. The objective of the fund is to assist subscribers and eligible family members in meeting expenses incurred for certain health services, facilities and supplies arising out of sickness, accident or maternity. The Plan is maintained by premiums from field staff and proportional contributions from UNHCR, as well as by interest income. Payments are based on claims processed during the year to cover field staff medical costs. Coverage under the Plan is limited to the Field locally recruited General Service staff members and National Professional Officers. All other staff members are covered by the United Nations Office at Geneva (UNOG) insurance scheme, the United Nations Staff Mutual Insurance Society (UNSMIS), whose operations are reflected in the United Nations financial statements.

(c) <u>Use of estimates</u>

Preparation of financial statements in conformity with generally accepted accounting principles requires management to make estimates and assumptions that affect the amounts reported in the financial statements and accompanying notes. Actual results could differ from those estimates. Estimates are used in the context of expenditure recognition, in accordance with accrual accounting principles, in particular, but not exclusively, at the end of the financial period to determine the amounts to be retained in respect of unliquidated obligations.

(d) <u>Voluntary contributions and pledges</u>

Voluntary contributions from Member States and other donors are recorded as income upon receipt or on the basis of a written pledge from the donor. Pledges from Governments are fully recognized as income at the time of acceptance of the pledge, in accordance with paragraph 34 of the United Nations System Accounting Standards (UNSAS). Cash received in advance corresponding to pledges for future years is recorded as "contribution received in advance" at the date of the receipt of cash.

Contributions in-kind are classified either as budgetary or extrabudgetary. Budgetary contributions in-kind replace commodities that have been budgeted for and that would have been purchased by UNHCR or one of its implementing partners in the normal execution of the programme. Budgetary contributions in-kind are recorded in the accounts, at fair market value, when the goods or services are received. Extrabudgetary in-kind contributions are those for which UNHCR has not made a budgetary provision. These are offers of additional materials or services that are considered by UNHCR to be complementary to programmed activities and in line with the mandate of the Office. Extra budgetary contributions in-kind are not recorded in the accounts but are listed in the appendix to the financial statements.

Cash received against pledges is recorded at the United States dollar equivalent, calculated using the United Nations operational rate of exchange prevailing on the date of receipt, as explained in note 2 (f) below.

Pledges due are written off after five years unless the donor has reconfirmed the commitment in writing not more than 18 months before the end of the accounting period.

(e) <u>Interest income</u>

Interest income includes all interest from various bank accounts and investment income earned on invested funds. Financial rule 9.3 specifies the conditions for recording of investment income, which provides, inter alia, that income from investments shall be credited to the Annual Programme Fund, unless required to maintain the Working Capital and Guarantee Fund.

(f) <u>Currency exchange adjustments</u>

The accounts are presented in United States dollars. Transactions are carried out in a number of currencies and are translated into United States dollars using the United Nations operational rates of exchange, as established by the United Nations Controller, in effect at the date of the transaction. At the balance sheet date, the balance of the accounts receivable, accounts payable, cash and cash equivalents, and commitments are revalued using the United Nations official exchange rate as of 31 December.

Currency exchange adjustments include realized exchange losses and gains on transactions resulting from differences between prevailing market rates and the United Nations operational rate of exchange, and unrealized losses and gains from the revaluation of year-end asset and liability balances based on the United Nations operational rate of exchange. All realized and unrealized gains and losses are accounted for under the Working Capital and Guarantee Fund.

(g) <u>Miscellaneous income</u>

Miscellaneous income includes proceeds from the sale of used or surplus non-expendable property.

(h) Expenditure

Expenditure reflects the amounts obligated according to article 8 of the Financial Rules. The High Commissioner may incur obligations for the implementation of programmes to the extent that monies and governmental pledges are available in the appropriate fund or account. Whenever possible and appropriate, the implementation of projects are entrusted to implementing partners, e.g. governmental, intergovernmental or non-governmental bodies, private firms or individual experts, in accordance with the terms of an agreement or a formal exchange of letters. Projects are implemented in accordance with the terms of a letter of instruction to the responsible officer or organizational unit of UNHCR.

(i) <u>Deferred charges</u>

Payments made in advance for future financial periods are recorded as deferred charges (see note 14, "Other assets").

(j) <u>Ex-gratia payments</u>

The granting of ex-gratia payments is governed by rule 10.5 of the Financial Rules. Exgratia payments are approved by the Controller up to an amount not exceeding \$5,000, when such payments are considered desirable in the interest of the organization. Payments over \$5,000 require the personal approval of the High Commissioner. A statement of ex-gratia payments, if any, is submitted to the Board of Auditors with the annual accounts.

(k) <u>Write-offs</u>

Write-offs due to loss of cash or of the book value of accounts receivable, including the conversion of loans into grants, is governed by Financial Rule 10.6. Write-offs are recorded as expenditure. The write-off of losses of UNHCR property is governed by Financial Rule 10.7, which provides that the Controller may authorize such, for amounts up to \$10,000, after a full investigation of each case. Amounts over \$10,000 require the approval of the High Commissioner. A statement of all amounts written off is submitted to the Board of Auditors with the annual accounts.

(l) <u>Provision for doubtful accounts receivable</u>

Provision is made for accounts receivables for which no reasonable expectation of recovery exists. Provisions are expensed as adjustments to prior years' expenditure.

(m) <u>Non-expendable property</u>

Non-expendable property comprises capital assets with an original purchase price greater than or equal to \$1,500 and a useful life greater than or equal to five years, and all special items. Special items include vehicles, computer equipment, plant and equipment, telecommunications equipment, security equipment, and generators, with a minimum acquisition value of one hundred US dollars.

In accordance with UNSAS, non-expendable property purchased with UNHCR voluntary funds is not recorded on the balance sheet, but is charged as expenditure to the appropriate project in the year of acquisition. Supplementary records are maintained to manage nonexpendable property and such items are valued therein at the United States dollar equivalent calculated at the rate of exchange prevailing on the date of purchase. Depreciation is computed using the straight-line method over the estimated useful life of the asset, but it is not recorded in the books of account.

(n) <u>End-of-service accrued benefits liabilities</u>

The organization's employees are entitled, under their conditions of employment, to payment of unused annual leave, as well as termination and repatriation benefits. UNHCR recognizes the end-of-service accrued benefits liabilities related to after-service health insurance, accrued annual leave, and repatriation entitlements. All of these liabilities are unfunded liabilities and are shown under the Staff Benefits Fund.

Note 3: United Nations Regular Budget Fund

Regular Budget income in 2008 amounted to \$33,853,600, and the full amount was received. Regular Budget expenditure in 2008 amounted to \$33,853,600, of which \$28,622,681 covered staff costs, including the posts of the High Commissioner and the Deputy High Commissioner, and \$5,230,919 covered other management and administration costs.

Note 4: Transfers between programmes and funds

(a) In line with note 2 (b) (iv), an amount of \$43,887,189 was transferred from the Supplementary Programmes Fund to the Annual Programme Fund. This figure is composed of \$5,823,497 of Supplementary Programmes mainstreamed into the Annual Programme Fund, and an amount of \$38,063,692, which is 7 per cent of all contributions towards the Supplementary Programmes Fund, to cover administrative costs incurred in the Annual Programme Fund in support of the Supplementary Programmes Fund during 2008.

(b) A net amount of \$8,271,044 was transferred from the Annual Programme Fund to the Supplementary Programmes Fund.

(c) An amount of \$1,327,147, equivalent to 12 per cent of the expenditure incurred, was transferred from the Junior Professional Officers Fund to the Annual Programme Fund, in respect of support costs incurred by UNHCR in the management of the Junior Professional Officers Fund.

Note 5: Breakdown of expenditure

The following table shows the total UNHCR expenditure in 2008, broken down between funds and category.

| Fund | Programme | Programme | Management and | Total |
|------------------------------------|-----------|-----------|----------------|-----------|
| | | Support | Administration | |
| | (a) | (b) | (c) | |
| Annual Programme Fund | 703,847 | 292,804 | 62,961 | 1,059,612 |
| Supplementary | | | | |
| Programmes Fund | | | | |
| | 467,248 | 25,700 | 0 | 492,948 |
| UN Regular Budget Fund | 0 | 0 | 33,854 | 33,854 |
| Sub-total | 1,171,095 | 318,504 | 96,815 | 1,586,414 |
| Junior Professional Officer | s (d) | | | 11,060 |
| Medical Insurance Plan (e) | | | | |
| Working Capital and Guarantee Fund | | | | |
| Staff Benefits Fund | | | | |
| Total Expenditure | | | | 1,628,272 |

(in thousands of United States dollars)

(a) Expenditure under the "Programme" category corresponds to the direct financial inputs used to achieve the objectives of a specific project or programme, including the costs of staff, consultant experts, supplies and equipment, subcontracts, cash assistance and training, and instalments disbursed to implementing partners. Implementing partners are required to report on their disbursements against instalments received from UNHCR in accordance with the terms and conditions of implementing partner agreements. In the budget year of 2008, UNHCR disbursed and committed a total of \$531,514,068 as instalments to implementing partners, of which \$347,221,476 have been reported as expended as at 31 December 2008, leaving a balance of \$184,292,592 for which implementing partners will submit reports in 2009.

(b) Expenditure under the "Programme Support" category corresponds to the costs of organizational units, whose primary functions are the formulation, development, delivery and evaluation of UNHCR programmes, including those that provide backstopping of programmes on a technical, thematic, geographic, logistical or administrative basis.

(c) Expenditure under the "Management and Administration" category corresponds to the costs of organizational units whose primary function is the maintenance of the identity, direction, and welfare and security of UNHCR staff, including the units that carry out the functions of executive direction, organizational policy and evaluation, external relations and information and administration.

(d) The following table shows the expenditure, by region, under the Junior Professional Officers Fund during 2008.

| Region | |
|------------------------------|--------|
| Africa | 4,264 |
| Middle East and North Africa | 804 |
| Asia and the Pacific | 1,491 |
| Europe | 1,070 |
| Americas | 519 |
| Global Programmes | 418 |
| Headquarters | 2,494 |
| Total Expenditure | 11,060 |

(in thousands of United States dollars)

(e) In 2008, the Medical Insurance Plan received a total income of \$5,683,275 from staff premiums and proportional contributions from UNHCR and \$806,867 in interest earned. Under this Plan, UNHCR paid out to its subscribers, in respect of their claims, an amount of \$3,111,249.

Note 6: Provision for accounts receivable

Accounts receivable are presented in Statement II, net of a provision of \$10,688,214 for doubtful accounts receivable comprising:

| | Provisions at 31/12/2007 | Write-offs | Recovery | New Provisions | Provisions at 31/12/2008 |
|-----------------------|--------------------------------|------------|----------|-------------------|--------------------------------|
| Implementing partners | 2,031 | - | (4) | _ | 2,027 |
| Value added tax | 6,109 | - | (48) | 1,631 | 7,692 |
| Bank balances | 463 | (73) | - | 92 | 482 |
| Staff | 374 | (33) | - | 146 | 487 |
| Total | 8,977 | (106) | (52) | 1,869 | 10,688 |

(in thousands of United States dollars)

Note 7: Write-offs

During 2008, UNHCR had to write off to expenditure liquid assets totalling \$117,713 in respect of losses of rental advances to staff members having been evacuated in 2003 from Iraq and miscellaneous receivables in various field locations. Further amounts at current value of \$818,642 were written off during 2008 in respect of non-expendable property which had already been expensed.

Note 8: Ex-gratia payments

As approved by the High Commissioner, UNHCR paid a total amount of \$216,036 as compensation to contract staff or family members of contract staff who were victims of the Algiers security incident of 11 December 2007. Although contract staff is not covered by the UNHCR Malicious Acts Insurance Policy, UNHCR deemed to have the moral obligation to effect these payments in the interest of the Organization.

Note 9: Cash and term deposits

The amount shown in Statement II for cash and term deposits represents the total of all cash balances (including funds held in non-convertible currencies), net of any negative bank balances. Table (a) below shows the breakdown between current and deposit accounts as at 31 December for the years 2004 to 2008.

A/AC.96/1064 Page 70

(a) <u>Current and deposit accounts</u>

(in thousands of United States dollars)

| | 2004 | 2005 | 2006 | 2007 | 2008 |
|-------------------------------------|---------|---------|---------|---------------------------------------|---------|
| Cash deposit as at 31 December: | | | | | |
| - Cash and current accounts | 69,047 | 41,715 | 20,047 | 47,597 | 60,525 |
| - Deposit and interest bearing | 78,129 | 91,620 | 205,239 | 253,159 | 281,602 |
| | 147,176 | 133,335 | 225,286 | 300,756 | 342,127 |
| Average in hand during year: | | | | | |
| - In current interest bearing | 84,666 | 78,895 | 136,019 | 137,312 | 163,771 |
| - Invested (call and time deposits, | | | | | |
| securities) | 48,797 | 42,335 | 46,270 | 147,004 | 152,933 |
| | | , | | , | , |
| | 133,463 | 121,230 | 182,289 | 284,316 | 316,704 |
| Interest earned: | | , | 2 | , , , , , , , , , , , , , , , , , , , | , |
| - On interest bearing accounts | 968 | 1,565 | 3,194 | 4,235 | 3,263 |
| - On invested funds | 849 | 1,121 | 2,038 | 7,492 | 3,830 |
| | 1,817 | 2,686 | 5,232 | 11,727 | 7,093 |
| Average rate of interest earned: | | | | | |
| - On funds in cash and bank | 1.14% | 1.98% | 2.35% | 3.08% | 1.99% |
| - On invested funds | 1.74% | 2.65% | 4.40% | 5.10% | 2.50% |

(b) <u>Cash and term deposits</u>

(in thousands of United States dollars)

| Bank | Period (Days) | Rate % p.a. | Maturity Date | Deposit Currency | Amount | Accrued Interest |
|---------------|------------------|----------------|------------------|---------------------|---------|---------------------|
| BNP Paribas | 84 | 2.14 | 13 Feb 2009 | US Dollar | 30,000 | 73 |
| BNP Paribas | 71 | 1.98 | 13 Feb 2009 | US Dollar | 30,000 | 46 |
| Citibank | 18 | 0.54 | 09 Jan 2009 | US Dollar | 55,000 | 8 |
| Deutsche Bank | 18 | 0.30 | 16 Jan 2009 | US Dollar | 30,000 | 1 |
| HSBC Bank | 36 | 1.52 | 09 Jan 2009 | US Dollar | 30,000 | 36 |
| ING Bank | 57 | 1.92 | 30 Jan 2009 | US Dollar | 30,000 | 45 |
| Nordea Bank | 43 | 1.93 | 16 Jan 2009 | US Dollar | 30,000 | 45 |
| Totals | | • | | | 235,000 | 254 |

(c) Non-convertible currencies held

The following table shows details of the United States dollar equivalent of nonconvertible currencies held at 31 December 2008.

| Country | Currency | 2008 | 2007 |
|------------------------|---------------------|-------|-------|
| Afghanistan | Afghani | 62 | 29 |
| Albania | Lek | 8 | 3 |
| Angola | Kwanza | 101 | 201 |
| Azerbaijan | Azerbaijanian Manat | 66 | 2 |
| Bosnia and Herzegovina | Convertible Mark | 59 | 33 |
| Burundi | Franc | 197 | 1,364 |
| Eritrea | Nafka | 55 | 75 |
| Myanmar | Kyat | 50 | 12 |
| Mozambique | New Metical | 39 | - |
| Nigeria | Naira | 191 | 159 |
| Somalia | Somali Shilling | 210 | 210 |
| Syrian Arab Republic | Pound | 230 | 726 |
| Turkmenistan | Manat | 0 | 2 |
| Total | | 1,268 | 2,816 |

(in thousands of United States dollars)

Note 10: Voluntary contributions receivable

The voluntary contributions receivable balance in Statement II represents contributions outstanding from donors after year-end currency revaluation. The ageing of contributions receivable is as follows:

| (in thousands of United States dollars) | | | | |
|---|--------|--------|--|--|
| | 2008 | 2007 | | |
| 2008 | 60,498 | - | | |
| 2007 | 13,008 | 54,561 | | |
| 2006 | 3,513 | 6,036 | | |
| 2005 | 2,915 | 4,584 | | |
| 2004 | 1,402 | 1,729 | | |
| 2003 | 0 | 7 | | |
| 2002 | 0 | 396 | | |
| Total | 81,336 | 67,313 | | |

Ja of United States dollars)

Unrealized gains as at 31 December 2008 amounted to \$249,233 (in 2007: \$2,772,577).

Note 11: Voluntary contributions pledged for the 2009 Annual Programme Budget

During the annual pledging conference in December 2008, governmental donors to UNHCR pledged \$355,971,911 towards the 2009 Annual Programme Budget. These pledges are not reflected in the accounts of 2008 and will be recognized as income in the accounts of 2009.

Note 12: Due from United Nations and other agencies

The amounts due from United Nations and other agencies in Statement II are as follows:

(in thousands of United States dollars)

| United Nations Headquarters | 1,642 |
|---|-------|
| Office for the Coordination of Humanitarian Affairs | 520 |
| Other agencies | 416 |
| United Nations Development Programme | 317 |
| World Food Programme | 62 |
| Joint United Nations Programme on HIV/AIDS | 55 |
| United Nations High Commissioner for Human Rights | 36 |
| Office of the United Nations Security Coordinator | 29 |
| Word Health Organization | 22 |
| United Nations Children's Fund | 19 |
| International Labour Organization | 13 |
| Total | 3,131 |

Note 13: Other receivables

The amounts in Statement II under other receivables represent payroll and staff-related entitlements, and other elements pending settlement or recovery, net of relevant provisions, as follows:

(in thousands of United States dollars)

| Education grant advances | 10,527 |
|----------------------------------|--------|
| Salary advances | 5,298 |
| Value added tax reimbursable | 3,667 |
| Others | 2,805 |
| Field operational advances | 2,581 |
| Travel advances | 1,895 |
| Rental advances | 1,591 |
| Deposits with suppliers | 617 |
| Provisions against bank balances | (482) |
| Total | 28,499 |

Note 14: Other assets

The balance of other assets of \$2,632,293 reported in Statement II, includes payments made in advance for costs to be incurred against future years, and accrued interest on investments.

Note 15: Non-expendable property

As at 31 December 2008, the acquisition value of non-expendable property recorded was \$350,349,093 and the depreciated value was \$110,654,995 (\$96,564,832 in 2007).

Note 16: Accounts payable

The amount in Statement II under accounts payable represents liabilities for end-ofservice accrued benefits, liabilities to suppliers and other elements pending settlement as follows:

| ASHI entitlements ⁴ | 307,846 |
|--|---------|
| Annual leave entitlements ⁵ | 33,470 |
| Repatriation entitlements ⁶ | 27,680 |
| Commercial suppliers | 19,544 |
| Voluntary separation costs | 19,396 |
| Payroll and other staff related entitlements | 4,077 |
| Accrued US taxes | 3,916 |
| Other payables | 2,693 |
| Other UN Organizations | 441 |
| Total | 419,063 |

(in thousands of United States dollars)

Note 17: Liabilities for end-of-service and post-retirement benefits

(a) <u>After-service health insurance (ASHI)</u>

After-service coverage is available in the form of continued previous membership in the United Nations Mutual Insurance Society Against Sickness and Accident (UNSMIS), or in an insurance scheme of another organization in the United Nations family, or through the Medical Insurance Plan (MIP) for retired locally recruited staff members who served at designated duty stations away from Headquarters, and their eligible dependants.

The organization's liability for after-service health insurance has been estimated by a consulting actuary. On the basis of that study, the value of UNHCR's accrued liability for after-service health insurance as of 31 December 2008 is \$307,846,000.

 $[\]frac{4}{2}$ Refer to Note 17 (a)

⁵ Refer to Note 17 (b)

⁶ Refer to Note 17 (c)

(in thousands of United States dollars)

| | Present value of future benefits | Accrued liability |
|-----------------------------------|-------------------------------------|-------------------|
| Gross liability | 528,155 | 398,125 |
| Offset from retiree contributions | 120,647 | 90,279 |
| Net liability | 407,508 | 307,846 |

The present value of future benefits is the discounted value of all benefits, less retiree contributions, to be paid in the future to all current retirees and active staff expected to retire. The accrued liabilities represent that portion of the present value of benefits that has accrued from the staff member's date of entry on duty until the valuation date. An active staff member's benefit is fully accrued when that staff member has reached the date of full eligibility for after-service benefits. Thus, for retirees and active staff members who are eligible to retire with benefits, the present value of future benefits and accrued liability are equal. The liabilities were valued based on a discount rate of 5.5 per cent.

The benefits of the post-retirement plan are funded on a pay-as-you-go basis. No assets have yet been segregated and restricted to provide for post-retirement benefits.

(b) <u>Accrued annual leave</u>

Separating staff are entitled to be paid for any unused leave days they may have accrued up to a maximum of 60 days. The organization's total liability for such unpaid accrued leave is estimated to be \$ 33,470,275.

(c) <u>Repatriation grant, travel and shipment</u>

In line with the Staff Regulations and the Staff Rules of the United Nations, some staff members are entitled to repatriation grants and related relocation costs upon their separation from the organization based on the number of years of service. The actuarially determined accrued liability of the organization for repatriation grant and travel is \$27,680,000 as at 31 December 2008. The liabilities were valued based on a discount rate of 5.5 per cent.

(d) <u>Pension plan</u>

UNHCR is a member organization participating in the United Nations Joint Staff Pension Fund, which was established by the United Nations General Assembly to provide retirement, death, disability and related benefits. The Pension Fund is a defined benefit plan. The financial obligation of the organization to the Staff Pension Fund consists of its mandated contribution at the rate established by the United Nations General Assembly together with any share of any actuarial deficiency payments under Article 26 of the Regulations of the Fund. Such deficiency payments are only payable if and when the United Nations General Assembly has invoked the provision of Article 26, following determination that there is a requirement for deficiency payments based on an assessment of the actuarial sufficiency of the Fund as of the valuation date. At the time of this report, the United Nations General Assembly had not invoked this provision. The result of the latest actuarial valuation as of 31 December 2007 was an actuarial surplus of 0.49 per cent of pensionable remuneration.

Note 18: Land and buildings

During 2008, UNHCR purchased office premises to accommodate its representation in Kinshasa, in the Democratic Republic of Congo. The property was acquired on 5 December, 2008 at a cost of \$3,600,000. This amount was expensed in the year of purchase in accordance with the accounting policy on non-expendable properties.
