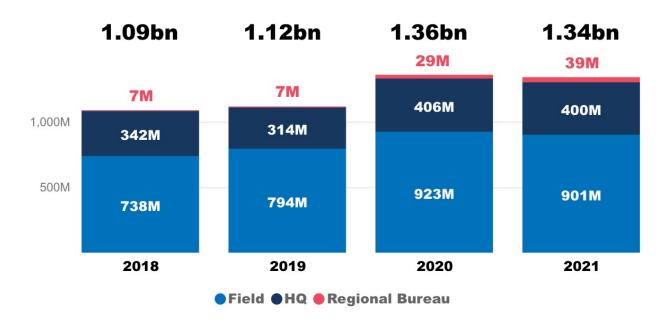




UNHCR Procurement 2018-2021 (USD)

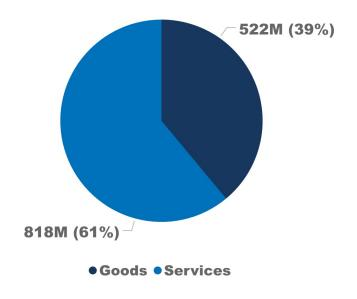


N.B.: Data provided as per current reporting methodology, i.e., excludes Cash Based Interventions, individual consultants and contractors.



UNHCR Procurement 2021 (USD)

Procurement Value by Goods and Services (%)



2021 Procurement value:

1,34 billion USD



Top 5 Goods and Services purchased in 2021 based on their value in USD

TOP 5 Goods

TOP 5 Services

TENT / CAMP / OUTDOOR EQUIPMENT / ACCESSORIES 39M

3

DIESEL 34M BUSINESS / ADMINISTRATIVE SERVICES
133M

MISC MEDICAL SUPPLIES
33M

MAINTENANCE / CONSTRUCTION SERVICES 88M

LAMP / LAMP COMPONENTS
31M

COMPUTER SERVICES 80M

FINANCIAL SERVICES

139M

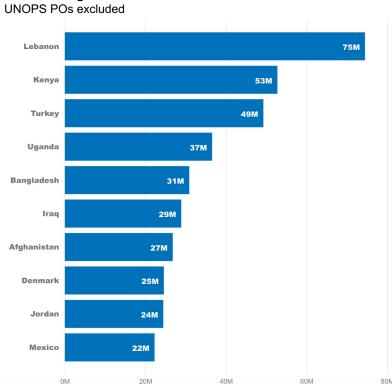
COMPUTERS 29M

ADVERTISING / INFORMATION SERVICES 54M

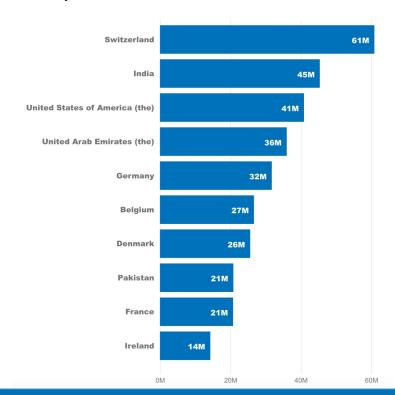


Top 10 **Vendor Countries** 2021 (USD)





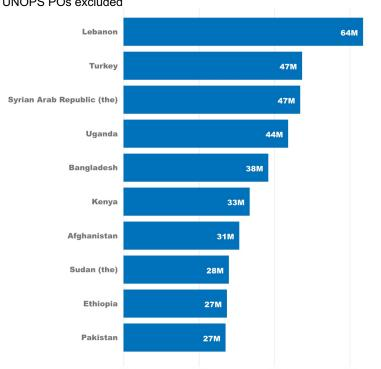
Headquaters



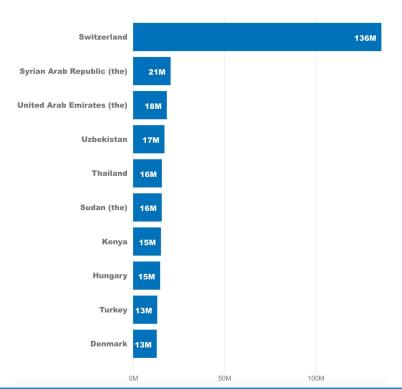


Top 10 **Ship to Countries** 2021 (USD)





Headquaters





Core relief item Support in 2021

(Procurement & GSM)

ESSENTIAL SUPPLIES

Blankets

4.9M



Buckets



Sleeping mats

3.3M



Kitchen sets

987K



Plastic tarpaulins



2.1M



Jerry cans





Mosquito nets



Tents

90.2K



Solar lamps



Plastic Rolls



13K







During 2021, the value of inventory items distributed totalled \$354.1 million.





Thank you for your interest in becoming a supplier with UNHCR

Visit our website:

<u>unhcr.org/supply</u>

